

LION INDUSTRIES CORPORATION BERHAD (415-D)

Laporan Tahunan



Annual Report

CONTENTS

	Page
Notice of Meeting	1
Corporate Information	5
Directors' Profile	6
Corporate Governance Statement	9
Statement on Risk Management and Internal Control	19
Audit Committee Report	22
Nomination Committee	27
Remuneration Committee	27
5 Years Group Financial Highlights	28
The Group's Businesses	29
Chairman's Statement:	
Bahasa Malaysia	30
English	33
Chinese	36
Review of Operations	39
Financial Statements:	
Directors' Report	42
Independent Auditors' Report	47
Statements of Profit or Loss	49
Statements of Comprehensive Income	51
Statements of Financial Position	52
Statements of Changes in Equity	54
Statements of Cash Flows	57
Notes to the Financial Statements	61
Supplementary Information on Disclosure of Realised and Unrealised Profits or Losses	156
Statement by Directors	157
Declaration by the Director	157
Information on Level 1 Sponsored American Depositary Receipt Programme	158
List of Group Properties	159
Analysis of Shareholdings	162
Other Information	165
Form of Proxy	Enclosed

NOTICE OF MEETING

NOTICE IS HEREBY GIVEN THAT the Eighty-Fifth Annual General Meeting of Lion Industries Corporation Berhad will be held at the Meeting Hall, Level 16, Lion Office Tower, No. 1 Jalan Nagasari, 50200 Kuala Lumpur on 25 November 2015 at 9.00 am for the following purposes:

AGENDA

1.	To receive the Directors' Report and Audited Financial Statements for the financial year ended 30 June 2015.	Note 3
2.	To approve the payment of Directors' fees amounting to RM210,800 (2014: RM243,500).	Resolution 1
3.	To re-elect Y. M. Datuk Seri Utama Raja Nong Chik bin Dato' Raja Zainal Abidin who retires by rotation in accordance with Article 98 of the Company's Articles of Association.	Resolution 2
4.	To consider and, if thought fit, pass the following resolution pursuant to Section 129(6) of the Companies Act, 1965 as an ordinary resolution:	
	"THAT pursuant to Section 129(6) of the Companies Act, 1965, Y. Bhg. Dato' Kamaruddin @ Abas bin Nordin be and is hereby re-appointed Director of the Company to hold office until the next annual general meeting of the Company."	Resolution 3
5.	To re-appoint Auditors to hold office until the conclusion of the next annual general meeting and to authorise the Directors to fix their remuneration.	Resolution 4
6.	Special Business	
	To consider and, if thought fit, pass the following resolutions as ordinary resolutions:	
6.1	Retention of Independent Non-Executive Director	
	"THAT pursuant to the recommendation of the Malaysian Code on Corporate Governance 2012, Mr Chong Jee Min who has served as an independent non-executive Director of the Company for more than nine (9) years, be and is hereby retained as an independent non-executive Director of the Company to hold office until the next annual general meeting of the Company."	Resolution 5
6.2	Authority to Directors to Issue Shares	
	"THAT pursuant to Section 132D of the Companies Act, 1965 and subject to the approval of all relevant authorities being obtained, the Directors be and are hereby empowered to issue shares in the Company at any time and upon such terms and conditions and for such purposes as the Directors may, in their absolute discretion deem fit, provided that the aggregate number of shares issued pursuant to this resolution does not exceed 10% of the issued and paid-up capital of the Company for the time being and that such authority shall continue to be in force until the conclusion of the next annual general meeting of the Company."	Resolution 6
6.3	Proposed Shareholders' Mandate for Recurrent Related Party Transactions	
	"THAT approval be and is hereby given for the Company and its subsidiaries to enter into recurrent related party transactions of a revenue or trading nature which are necessary for its day-to-day operations as detailed in paragraph 3.3 and with those related parties as set out in paragraph 3.2 of Part A of the Circular to Shareholders of the Company dated 3 November 2015 ("Related Parties") which has been despatched to the shareholders of the Company, provided that such transactions are undertaken in the ordinary course of business and are on normal commercial	Resolution 7

terms which are consistent with the Group's usual business practices and policies, and on terms not more favourable to the Related Parties than those generally available to the public and are

not to the detriment of the minority shareholders; and

THAT authority conferred by this ordinary resolution will only continue to be in force until:

- (i) the conclusion of the next annual general meeting of the Company at which time it will lapse, unless by a resolution passed at the meeting, the authority is renewed;
- the expiration of the period within which the next annual general meeting of the Company after that date is required to be held pursuant to Section 143(1) of the Companies Act, 1965 (but must not extend to such extension as may be allowed pursuant to Section 143(2) of the Companies Act, 1965); or
- (iii) revoked or varied by resolution passed by the shareholders of the Company in general meeting,

whichever is the earlier; and

THAT the Directors of the Company be and are hereby authorised to complete and do all such acts and things to give effect to the transactions contemplated and/or authorised by this ordinary resolution which shall include, without limitation, taking any action which the Directors may, in their absolute discretion deem fit, to recover any sums due to the Company under the said transactions or to settle the same."

6.4 Proposed Renewal of Authority for Share Buy-Back

"THAT, subject to the Companies Act, 1965, the provisions of the Articles of Association of the Company, the Bursa Malaysia Securities Berhad ("Bursa Securities") Main Market Listing Requirements and the approvals of all relevant authorities, the Company be and is hereby authorised to buy back such number of ordinary shares of RM1.00 each in the Company ("Shares") as may be determined by the Directors of the Company from time to time through Bursa Securities upon such terms and conditions as the Directors may deem fit and expedient in the interest of the Company, provided that:

- (i) the aggregate number of shares bought back and/or held by the Company does not exceed 10% of the total issued and paid-up capital of the Company at any point of time provided always that in the event the Company ceases to hold all or any part of such shares as a result of, amongst others, cancellation of shares, sale of shares on the market of Bursa Securities or distribution of treasury shares to shareholders as dividend in respect of shares bought back under the previous shareholders' mandates for share buy-back which were obtained at the previous Annual General Meetings held on or before 4 December 2014, the Company shall be entitled to further purchase and/or hold such additional number of shares as shall (in aggregate with the shares then still held by the Company) not exceed 10% of the total issued and paid-up capital of the Company; and
- (ii) the maximum funds to be allocated for the share buy-back shall not exceed the retained profits or the share premium account of the Company or both, based on its latest audited financial statements available up to the date of the share buy-back transaction

(hereinafter referred to as the "Proposed Share Buy-Back"); and

THAT authority conferred by this ordinary resolution shall commence immediately upon the passing of this resolution and will only continue to be in force until:

- (i) the conclusion of the next annual general meeting of the Company, unless by ordinary resolution passed at that meeting, the authority is renewed, either unconditionally or subject to conditions; or
- (ii) the expiration of the period within which the next annual general meeting after that date is required by law to be held; or

(iii) revoked or varied by ordinary resolution passed by the shareholders of the Company in general meeting,

whichever occurs first; and

THAT authority be and is hereby given to the Directors of the Company to decide in their absolute discretion to cancel the Shares so purchased by the Company, to retain the Shares so purchased as treasury shares, or to retain part of such Shares so purchased as treasury shares and cancel the remainder, and to distribute the treasury shares as share dividends and/or resell the treasury shares on the market of Bursa Securities;

AND THAT the Directors of the Company be and are hereby authorised to do all such acts and things and to execute all necessary documents, to give full effect to the Proposed Share Buy-Back with full power to assent to or make any modifications, variations and/or amendments as may be required by the relevant authorities or as may be deemed necessary by the Directors and to take all steps and actions as may be required by the relevant authorities as may be required by the relevant authorities and as the Directors may deem necessary and expedient to finalise, implement and give full effect to the Proposed Share Buy-Back."

7. To transact any other business for which due notice shall have been given.

By Order of the Board

WONG PHOOI LIN YASMIN WEILI TAN BINTI ABDULLAH Secretaries

Kuala Lumpur 3 November 2015

Notes:

- 1. Proxy
 - In respect of deposited securities, only Members whose names appear in the Record of Depositors on 18 November 2015 shall be eligible to attend the Meeting.
 - A member entitled to attend and vote at the Annual General Meeting is entitled to appoint a proxy to attend and vote
 instead of him. A proxy need not be a member of the Company. The instrument appointing a proxy must be in writing
 under the hand of the appointor or his attorney duly authorised in writing or, if the appointor is a corporation, either
 under seal or the hand of an officer or attorney duly authorised.

Where a member of the Company is an exempt authorised nominee which holds ordinary shares in the Company for multiple beneficial owners in one securities account ("omnibus account"), there is no limit to the number of proxies which the exempt authorised nominee may appoint in respect of each omnibus account it holds.

- The instrument of proxy shall be deposited at the Office of the Registrar of the Company, Level 13, Lion Office Tower, No. 1 Jalan Nagasari, 50200 Kuala Lumpur not less than forty-eight (48) hours before the time for holding the Meeting.
- Completed Form of Proxy sent through facsimile transmission shall not be accepted.
- 2. Circular to Shareholders dated 3 November 2015 ("Circular")

Details on the following are set out in the Circular enclosed together with the 2015 Annual Report:

- (i) Part A Proposed Shareholders' Mandate for Recurrent Related Party Transactions
- (ii) Part B Proposed Renewal of Authority for Share Buy-Back
- 3. Agenda Item 1

This item of the Agenda is meant for discussion only. The provisions of Section 169 of the Companies Act, 1965 require that the Directors' Report and the Audited Financial Statements be laid before the Company at its Annual General Meeting. As such, this Agenda item is not a business which requires a resolution to be put to vote by shareholders.

4. Resolution 5

The Board assisted by the Nomination Committee, has assessed the independence of Mr Chong Jee Min who has served on the Board as an independent non-executive Director of the Company for more than nine (9) years and the Board has recommended that the approval of the shareholders be sought to retain Mr Chong as an independent non-executive Director as he possesses the following attributes necessary in discharging his roles and functions as an independent non-executive Director of the Company:

- (i) Fulfills the criteria of an independent Director as defined in the Bursa Malaysia Securities Berhad Main Market Listing Requirements.
- (ii) Understands the Group's activities and corporate history.
- (iii) Performs his duties as a Director without being subject to influence of Management.
- (iv) Participates in Board and Board committees deliberations and is objective in decision-making.
- (v) Vast experience in the legal profession and as such could provide the Board with relevant legal advice where necessary.
- (vi) Exercises due care in all undertakings of the Group and carries out his professional duties in the interest of the Company and minority shareholders.
- 5. Resolution 6

This approval will allow the Company to procure the renewal of the general mandate ("General Mandate") which will empower the Directors of the Company to issue shares in the Company up to an amount not exceeding in total 10% of the issued and paid-up capital of the Company. This authority, unless revoked or varied at a general meeting, will expire at the conclusion of the next annual general meeting of the Company.

As at the date of this Notice, no new shares in the Company were issued pursuant to the mandate granted to the Directors at the last Annual General Meeting of the Company held on 4 December 2014 which will lapse at the conclusion of this Annual General Meeting.

The General Mandate will provide flexibility to the Company for any possible fund raising activities, including but not limited to placing of shares for purposes of funding future investment projects, working capital and/or acquisitions.

6. Resolution 7

This approval will allow the Company and its subsidiaries to enter into recurrent related party transactions of a revenue or trading nature with those related parties as set out in paragraph 3.2 of Part A of the Circular, which are necessary for the Group's day-to-day operations undertaken in the ordinary course of business and are on normal commercial terms which are consistent with the Group's usual business practices and policies, and on terms not more favourable to the related parties than those generally available to the public and are not to the detriment of the minority shareholders.

7. Resolution 8

This approval will empower the Directors of the Company to purchase the Company's shares up to 10% of the issued and paid-up capital of the Company at any point of time. This authority, unless revoked or varied at a general meeting, will expire at the conclusion of the next annual general meeting of the Company.

STATEMENT ACCOMPANYING NOTICE OF ANNUAL GENERAL MEETING

Details of the Director standing for re-appointment at the Eighty-Fifth Annual General Meeting of the Company are set out in the Directors' Profile on page 7 of the 2015 Annual Report.

CORPORATE INFORMATION

Board of Directors	:	 Y. M. Datuk Seri Utama Raja Nong Chik bin Dato' Raja Zainal Abi (Chairman) Y. Bhg. Tan Sri Cheng Yong Kim (Managing Director) Y. Bhg. Dato' Kamaruddin @ Abas bin Nordin Mr Chong Jee Min 				
Secretaries	:	Ms Wong Phooi Lin Puan Yasmin Weili Tan binti Abdullah				
Company No	:	415-D				
Registered Office	:	Level 14, Lion Office Tower No. 1 Jalan Nagasari 50200 Kuala Lumpur Tel No : 03-21420155 Fax No : 03-21413448 Website : www.lion.com.my/lionind				
Share Registrar	:	Secretarial Communications Sdn Bhd Level 13, Lion Office Tower No. 1 Jalan Nagasari 50200 Kuala Lumpur Tel Nos : 03-21420155, 03-21418411 Fax No : 03-21428409				
Auditors	:	Deloitte Level 16, Menara LGB 1 Jalan Wan Kadir Taman Tun Dr. Ismail 60000 Kuala Lumpur				
Principal Bankers	:	Malayan Banking Berhad RHB Investment Bank Berhad Alliance Bank Berhad Affin Investment Bank Berhad				
Stock Exchange Listing	:	Bursa Malaysia Securities Berhad ("Bursa Securities")				
Stock Name	:	LIONIND				
Bursa Securities Stock No	:	4235				
Reuters Code	:	LLBM.KL				
ISIN Code	:	MYL4235OO007				

DIRECTORS' PROFILE

Datuk Seri Utama Raja Nong Chik bin Dato' Raja Zainal Abidin

Independent Non-Executive Chairman

Y. M. Datuk Seri Utama Raja Nong Chik bin Dato' Raja Zainal Abidin, a Malaysian, aged 62, was appointed to the Board on 29 August 2013 and has been the Chairman of the Company since 19 December 2013. He is also a member of the Audit Committee of the Company.

Datuk Seri Raja Nong Chik received his Bachelor of Economics (Honours) from the University College of Wales, Aberystwyth. He is also a Fellow of the Chartered Institute of Management Accountants and an Associate member of the Institute of Chartered Secretaries and Administrators as well as a member of the Malaysian Institute of Accountants.

Datuk Seri Raja Nong Chik started his career as an accountant at FELCRA (Federal Land Consolidation and Rehabilitation Authority) in 1978 and thereafter as the Assistant Financial Controller and Manager, Corporate Planning at Kumpulan FIMA Bhd. He then joined the OYL Group as an Executive Director and was instrumental in setting a joint-venture company which pioneered a local brand of air conditioners and fridge under the brand name, ACSON, which is now exported throughout the world. In 1986, he was instrumental in getting OYL Industries Bhd listed on the Kuala Lumpur Stock Exchange (now Bursa Malaysia Securities Berhad). In 1991, he left the OYL Group after disposing a strategic stake to the Hong Leong Group to establish his own RASMA Group of Companies as an engineering based investment company which is actively involved in mechanical and electrical engineering, construction and property investment and previously involved in manufacturing. Until April 2009, he was also on the Board of Pharmaniaga Bhd and iCapital. biz Bhd.

Datuk Seri Raja Nong Chik also served as a committee member of the Selangor Federation of Malaysian Manufacturers for a number of years and before becoming a Minister, was a President of the Bumiputra Manufacturers and Services Industry Association, President of Persatuan Kontraktor Jentera Melayu Malaysia (PKJMM) and member of the National Innovation Council of Malaysia. In April 2009, he was appointed a Senator and the Minister of Federal Territories and Urban Well-Being by the Prime Minister. He resigned as a Minister and Senator in May 2013.

Datuk Seri Raja Nong Chik has an indirect interest of 250,000 ordinary shares of RM1.00 each in the Company by virtue of options granted to him pursuant to the Company's Executive Share Option Scheme to subscribe for 250,000 shares in the Company at the subscription price of RM1.00 per share.

Datuk Seri Raja Nong Chik attended seven (7) of the eight (8) Board Meetings of the Company held during the financial year ended 30 June 2015.

Tan Sri Cheng Yong Kim

Managing Director

Y. Bhg. Tan Sri Cheng Yong Kim, a Singaporean, aged 65, was appointed the Managing Director of the Company on 16 January 1995. He is also a member of the Remuneration Committee and Executive Share Option Scheme Committee of the Company.

Tan Sri Cheng obtained a Bachelor of Business Administration (Honours) from the University of Singapore in 1971. He has more than 35 years of experience in the business operations of the Lion Group encompassing retail, property development, mining, steel, tyre, motor, agriculture and computer. For a period of seven years from 1988 to 1995, he was the Managing Director of Lion Fasteners Sdn Bhd, a company engaged in the business of manufacturing bolts and nuts. In 1990, he took up the role of President Director in P T Lion Metal Works Tbk, a public company listed on the Indonesia Stock Exchange, which is a manufacturer of steel furniture, building material and stamping products in Indonesia. He took on the position of Managing Director of the Company in 1995 and in 1996, he was appointed the Executive Director of the Ceemax and the Likom group of companies which are involved in the manufacturing and marketing of computers, monitors and peripherals.

In 2010, Tan Sri Cheng was appointed a council member of the Federation of Malaysian Manufacturers and in 2013, he was appointed the First Director of Malaysia Steel Institute. In 2014, Tan Sri Cheng was appointed the Chairman of the International Chamber of Commerce Malaysia, and a permanent member of the Steering Committee of the Construction Products of Construction Industry Development Board Malaysia.

Tan Sri Cheng's other directorships in public companies are as follows:

- Managing Director of Lion Diversified Holdings Berhad, a public listed company
- Director of Lion Corporation Berhad, a public listed company
- Director of Lion AMB Resources Berhad and Hy-Line Berhad

Tan Sri Cheng has a direct shareholding of 9,253,289 ordinary shares of RM1.00 each and an indirect interest in 113,681,140 ordinary shares of RM1.00 each in the Company. By virtue of his substantial interest in the Company, he is deemed to be interested in the subsidiaries of the Company, both wholly-owned and those set out on page 164 of this Annual Report. He also has interest in certain companies which conduct similar business with the Group in the upstream steel operations and property development sector.

Tan Sri Cheng is the nephew of Y. Bhg. Tan Sri Cheng Heng Jem, a major shareholder of the Company.

Tan Sri Cheng attended all eight (8) Board Meetings of the Company held during the financial year ended 30 June 2015.

Dato' Kamaruddin @ Abas bin Nordin

Non-Independent Non-Executive Director

Y. Bhg. Dato' Kamaruddin @ Abas bin Nordin, a Malaysian, aged 77, was appointed to the Board on 20 July 1994. He is also the Chairman of the Executive Share Option Scheme Committee, and a member of the Audit Committee, Nomination Committee and Remuneration Committee of the Company.

Dato' Kamaruddin graduated from the University of Canterbury, New Zealand in 1966 with a Master of Arts majoring in Economics. He joined the Malaysian civil service upon his graduation and served until his retirement in 1993. During his tenure in the civil service, he held various senior positions, among them as Director, Bumiputra Participation and Industries Divisions in the Ministry of International Trade and Industry (MITI), Deputy Secretary-General (Development) in the Ministry of Works and the Director-General, Registration Department, Ministry of Home Affairs.

He is also a Director of APM Automotive Holdings Berhad and Tan Chong Motor Holdings Berhad, both public listed companies.

Dato' Kamaruddin has a direct shareholding of 128,000 ordinary shares of RM1.00 each and an indirect interest of 250,000 ordinary shares of RM1.00 each in the Company by virtue of options granted to him pursuant to the Company's Executive Share Option Scheme to subscribe for 250,000 shares in the Company at the subscription price of RM1.00 per share.

Dato' Kamaruddin attended seven (7) of the eight (8) Board Meetings of the Company held during the financial year ended 30 June 2015.

Chong Jee Min

Independent Non-Executive Director

Mr Chong Jee Min, a Malaysian, aged 56, was appointed to the Board on 5 May 2004. He is also the Chairman of the Audit Committee, Remuneration Committee and Nomination Committee of the Company.

Mr Chong graduated from the University of Leeds, England in 1984 with an Honours degree in Law. He obtained his Certificate of Legal Practice, Malaya in 1985. He was admitted as an advocate and solicitor at the High Court of Malaya in 1986. He established the firm of J.M. Chong, Vincent Chee & Co in December 1986 and has been practising since, concentrating on banking, property and corporate matters.

Mr Chong is the Vice President for the Klang Chinese Chamber of Commerce & Industry ("KCCCI"), the Chairman of the Legal Affairs Committee for the KCCCI and The Associated Chinese Chamber of Commerce & Industry of Coastal Selangor, the Deputy Chairman of the Legal Affairs Committee for Kuala Lumpur & Selangor Chinese Chamber of Commerce & Industry, a member of the Legal Affairs Committee of The Associated Chinese Chamber of Commerce & Industry, a member of Malaysia Used Vehicle Autoparts Traders' Association, The Kuala Lumpur & Selangor Furniture Entrepreneurs' Association and Sekolah Menengah Chung Hua (PSDN) Klang.

Mr Chong is also a Director of Jaks Resources Berhad, YKGI Holdings Berhad, Sunsuria Berhad and Weida (M) Berhad, all public listed companies.

Mr Chong has an indirect interest of 250,000 ordinary shares of RM1.00 each in the Company by virtue of options granted to him pursuant to the Company's Executive Share Option Scheme to subscribe for 250,000 shares in the Company at the subscription price of RM1.00 per share.

Mr Chong attended all eight (8) Board Meetings of the Company held during the financial year ended 30 June 2015.

Save as disclosed above, none of the Directors has (i) any other interest in shares in the Company or its subsidiaries; (ii) any family relationship with any Director and/or major shareholder of the Company; (iii) any conflict of interests with the Company; and (iv) any conviction for offences within the past ten (10) years.

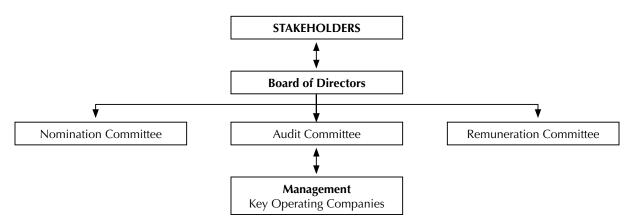
CORPORATE GOVERNANCE STATEMENT

Introduction

The Board of Directors ("Board") recognises the importance of practising and maintaining sound corporate governance to direct the businesses and practices of the Group towards enhancing business prosperity, sustainability and on-going value creation for its stakeholders. The Board is fully committed in ensuring that a high standard of corporate governance is practised and maintained throughout the Group as the underlying principles in discharging its roles and responsibilities.

The Board is pleased to present below the Governance Framework and how the Group has applied the guiding principles of good governance and the extent to which it has complied with the Principles and Recommendations set out in the Malaysian Code on Corporate Governance 2012 ("MCCG"). The principles and recommended best practices have been applied consistently throughout the financial year ended 30 June 2015 except where otherwise rationalised herein. The Board has also taken into account the requirements issued by the Bursa Malaysia Securities Berhad ("Bursa Securities") Main Market Listing Requirements ("Listing Requirements") and under the various Guides.

Corporate Governance Framework



Board Charter

The Board has established a Board Charter which is available on the Company's website at <u>www.lion.com.my/lionind</u>. The Board Charter clearly sets out the principal roles of the Board, the demarcation of the roles, functions, responsibilities and powers of the Board, the Board Committees and the Management. It also defines the specific accountabilities and responsibilities of the Board to enhance coordination, communication and facilitation between the Management and the Board and ultimately, to reinforce the overall accountability of both the Board and the Management towards the Company and the stakeholders as well as to serve as reference criteria for the Board in the assessment of its own performance and of its individual Directors.

ESTABLISH CLEAR ROLES AND RESPONSIBILITIES

Roles and Responsibilities of the Board

The Board establishes the vision and strategic objectives of the Group and is entrusted with the responsibility in leading and directing the Group towards achieving its strategic goals and realising long-term shareholders' values. The Board retains full and effective control of the Group's strategic plans, overseeing the conduct of the Group's businesses, implementing, reviewing and maintaining an appropriate system of risk, control and compliance management and ensuring the adequacy and integrity of the Group's system of internal control. The Board is also responsible in ensuring financial integrity, setting the Group's risk appetite, reviewing and approving material contracts or transactions, related party transactions, capital financing and succession planning and for the implementation of shareholders' communications.

The Board delegates to the Managing Director ("MD"), the authority and powers of executive management of the Company and its businesses within levels of authority specified from time to time. The MD may delegate aspects of his authority and powers but remains accountable to the Board for the Company's performance and is required to report regularly to the Board on the progress being made by the Company's business units and operations.

The Board meets on a quarterly basis, with additional meetings convened as and when necessary. During the financial year ended 30 June 2015, eight (8) Board Meetings were held and each Director attended at least 50% of the total Board Meetings held during the financial year. Details of attendance and a brief profile of each member of the Board are set out in the Directors' Profile section of this Annual Report.

Delegation by the Board

The Board delegates certain functions to several committees, namely the Audit Committee, the Nomination Committee and the Remuneration Committee, to support and assist in discharging its fiduciary duties and responsibilities. The respective committees report to the Board on matters considered and their recommendations thereon. The ultimate responsibility for the final decision on all matters, however, lies with the Board.

The Board may form other committees delegated with specific authorities to act on its behalf whenever required. These committees operate under approved terms of reference or guidelines set out by the Board.

Board Composition, Independence and Diversity Balance

The Board comprises four (4) Directors, three (3) of whom are non-executive. The current Board composition complies with the Listing Requirements. The broad range of experience, skills and knowledge of the Directors effectively facilitate the discharge of the Board's stewardship.

In promoting diversity, gender and opportunities, the Board in its appointments and composition pays due recognition and weightage to the skills, experience and business acumen of the Directors. The Board reviews the appropriate mix of skills, experience and knowledge required of its members, in the context of the needs of the Group's businesses and strategies. The Board reviews its composition and size from time to time for appropriateness and the fulfilment of the gender diversity representation. The Board acknowledges the recommendation of MCCG pertaining to the establishment of boardroom gender diversity policy. The Board currently has no female Director.

Represented on the Board are two (2) independent non-executive Directors who bring their independent advice, views and judgement to bear on the decision-making process of the Group to ensure that a balanced and unbiased deliberation process is in place to safeguard the interests of other stakeholders. As and when a potential conflict of interest arises, it is mandatory practice for the Directors concerned to declare their interests and abstain from the decision-making process.

Directors' Code of Ethics

The Board in discharging its functions has observed the Code of Ethics for Company Directors issued by the Companies Commission of Malaysia ("CCM") which can be viewed from the CCM's website at <u>www.ssm.com.my</u>, the provisions of the Companies Act, 1965, and the principles of the MCCG.

The Group has put in place a Code of Ethics covering Code of Business Practice for all Directors and employees of the Group, including the Whistleblower Policy, Competition Policy, Sexual Harassment Policy and Sustainability Policy & Framework of the Group and such codes, policies and ethics are made aware to all Directors and employees and accessible for reference within the Group. Key policies including the Code of Business Practice and the Whistleblower Policy are available on the Company's website at www.lion.com.my/lionind.

The Board ensures the implementation of appropriate internal control system to support, promote and ensure the compliance with the above and notes any exception and monitors the resolutions of the issues highlighted via the Compliance Risk Self-Assessment reporting on a half-yearly basis.

Sustainability

The Board in discharging its governance role is guided by the Group's Sustainability Plans/Framework to ensure that the Group's and the Company's business strategies and businesses promote sustainability. This includes due attention and consideration of the Environmental, Social and Governance, and Risks and Compliance aspects of the businesses and operations which underpin its business sustainability. The sustainability activities carried out by the Group are set out in the Sustainability section of the Chairman's Statement on pages 30 to 38 of this Annual Report. The Governance aspects are set out herein whilst the Risks and Compliance aspects are also set out herein and in the Statement on Risk Management and Internal Control on pages 19 to 21 of this Annual Report.

Supply of Information

The Board, as a whole and its members in their individual capacities, has unrestricted access to complete information on a timely basis in the form and quality necessary for the discharge of their duties and responsibilities. Prior to each Board meeting, all Board members are furnished with the relevant documents and sufficient information to enable them to obtain a comprehensive understanding of the issues to be deliberated upon. Senior management of the Group are also invited to attend Board meetings to provide their professional views, advice and explanation on specific items on the agenda in order for the Board to arrive at an informed decision.

Besides direct interactions with the Management, external independent professional advisers are also made available at the Company's expense to render their independent views and advice to the Board, whenever deemed necessary and under appropriate circumstances or at the request of the Board.

Company Secretaries

The Company Secretaries advise the Board on its duties and obligations, and the appropriate requirements, disclosures and procedures to be complied with in relation thereto. The Company Secretaries are also responsible in ensuring that Board meeting procedures are followed and that applicable rules and regulations are complied with.

The Company Secretaries also facilitate the communication of decisions made at Board and Board Committees to the relevant Management for appropriate actions.

The Company Secretaries update and appraise the Directors on a continuing basis on new and revised requirements to the Listing Requirements and the MCCG.

The appointment and removal of Company Secretaries are subject to the approval of the Board.

STRENGTHEN COMPOSITION

Nomination Committee

The Nomination Committee comprises two (2) members, both of whom are non-executive Directors with one (1) being an independent Director. The Nomination Committee is chaired by Mr Chong Jee Min, an independent Director, who is also the senior independent Director identified by the Board. The Nomination Committee and the Board acknowledge that the Nomination Committee should comprise a majority of independent Directors and will endeavour to fulfil the requirement.

The members and terms of reference of the Nomination Committee are presented on page 27 of this Annual Report.

Appointment to the Board and the Effectiveness of the Board

The Nomination Committee is responsible for identifying, evaluating and nominating suitable candidates with the necessary mix of skills, experience and competencies to be appointed to the Board and Board Committees to ensure the effectiveness of the Board and the Board Committees. The Nomination Committee annually reviews and assesses the effectiveness of the Board and the Board Committees as well as individual Directors based on the criteria set out by the Board and according to the fulfilment of the respective Board Committee's terms of reference.

The assessment criteria of the Board's evaluation/performance review process as well as the process and criteria to identify candidates for appointment as directors, and directors for re-election and re-appointment are set out in the Board Charter.

In assessing and recommending to the Board suitable candidature of Directors, the Nomination Committee shall consider the competencies, commitment, contribution, performance and board diversity including the appropriateness and the fulfilment of the gender diversity representation and the required mix of skills, qualifications, expertise and experience, knowledge, professionalism and integrity which would contribute to the overall desired composition of the Board.

The Directors' mix of skills are set out in the respective Director's Profile on pages 6 to 8 of this Annual Report.

Activities of the Nomination Committee for the Financial Year

The Nomination Committee met two times since the date of the last Annual Report and had carried out the following duties in accordance with the terms of reference whereat all the members attended:

- (i) Reviewed and assessed the effectiveness of the Board and the Board Committees as well as the individual Directors and their independence based on the broad Fit & Proper, and Independence criteria using a set of quantitative and qualitative performance evaluation forms approved by the Board, and made the appropriate recommendation to the Board.
- (ii) Reviewed the retirement and re-election, and re-appointment of Directors for Board's consideration.
- (iii) Reviewed the retention of an independent Director whose tenure of service has exceeded nine (9) years for recommendation to shareholders for their approval based on his attributes necessary in discharging his roles and functions as an independent Director.
- (iv) Reviewed the training needs of the Directors.
- (v) Reviewed and recommended for Board's consideration, the appointment of Y. Bhg. Dato' Kamaruddin @ Abas bin Nordin as a member of the Audit Committee and Mr Chong Jee Min as the Chairman of the Nomination Committee.
- (vi) Approved and recommended for Board's consideration the Nomination Committee Report for inclusion in the Annual Report.

Re-election, Re-appointment and Retention of Directors

In accordance with the Articles of Association of the Company, one-third (1/3) of the Directors shall retire from office at every annual general meeting and all Directors shall retire from office at least once in every three (3) years. Retiring Directors can offer themselves for re-election. Directors who are appointed by the Board during the financial year are subject to re-election by the shareholders at the next annual general meeting following their appointment. The Nomination Committee is responsible for recommending to the Board for re-appointment of those Directors who are over 70 years of age and the retention of the independent Directors whose tenure of service will exceed nine (9) years or has exceeded nine (9) years, for shareholders' approval at the next annual general meeting.

Directors' Remuneration

The Company has adopted the objective as recommended by the MCCG in determining the remuneration of executive Directors so as to ensure that it attracts and retains the Directors needed to manage the Company and the Group effectively. Directors do not participate in decisions regarding their own remuneration. The responsibilities for developing a formal remuneration policy and determining the remuneration packages of executive Directors lie with the Remuneration Committee. Nevertheless, it is the ultimate responsibility of the Board to approve the remuneration of these Directors. The members and terms of reference of the Remuneration Committee are presented on page 27 of this Annual Report.

Directors' fees are recommended by the Board for the approval by shareholders of the Company at the annual general meeting.

For confidentiality, the details of the Directors' remuneration are not disclosed for each individual Director. The transparency and accountability aspects of corporate governance applicable to Directors' remuneration recommended by the best practices of the MCCG are deemed appropriately served by the disclosures in the ensuing paragraphs.

The aggregate remuneration of Directors who served during the financial year ended 30 June 2015 are categorised as follows:

	Fees RM'000	Salaries & Other Emoluments RM'000	Total RM'000
Executive Director Non-executive Directors	25 186	1,104	1,129 186
	211	1,104	1,315

The number of Directors whose total remuneration falls into the respective bands is as follows:

	Number	Number of Directors			
Range of Remuneration (RM)	Executive	Non-executive*			
50,000 & below	_	4			
50,001 – 75,000	_	1			
1,100,001 – 1,250,000	1	—			

* Including two (2) Directors who had retired/resigned during the financial year.

REINFORCE INDEPENDENCE

Assessment of Independent Directors and Board Performance Evaluation

The Board observes the recommendation by the MCCG in ensuring that the independent Directors bring independent and objective judgement to the Board deliberations. Accordingly, the Board assisted by the Nomination Committee assesses the independent Directors on an annual basis. In addition, the independent Directors affirm their independence annually to the Board. The Board with the assistance of the Nomination Committee also assesses the effectiveness of the Board as a whole, the Board Committees and the contribution of each individual Director, including independent Directors, on an annual basis. All assessments and evaluations carried out by the Nomination Committee in discharging its duties were also properly documented. In line with the MCCG, the Board has adopted a nine (9)-year policy for independent Directors. The tenure of an independent Director should not exceed a cumulative term of nine (9) years. Upon completion of the nine (9) years, an independent Director may continue to serve on the Board subject to the Director's re-designation as a non-independent Director. In the event such Director is to be retained as an independent Director, the Board must first justify and obtain shareholders' approval.

Based on the assessment carried out for the financial year ended 30 June 2015, the Board was satisfied with the level of independence of the independent non-executive Directors and their ability to act in the best interest of the Company. The Board was also satisfied that the Board and the Board Committees have discharged their duties and responsibilities effectively and that the Board composition in terms of size, the balance between executive, non-executive and independent Directors, and mix of skills and experience was adequate.

The Role and Functions of Chairman and MD

There is a clear division of responsibilities between the Chairman and the MD to ensure that there is a balance of power and authority. The Chairman is primarily responsible for the orderly conduct and working of the Board whilst the MD is responsible for the overall operations of the Group and the implementation of the Board's strategies and policies.

FOSTER COMMITMENT

Time Commitment

A Director shall notify the Chairman of the Board of his acceptance of any new directorship in public listed companies. In any event the maximum number of appointments in public listed companies shall be limited to five (5) or any other number as set out in the Listing Requirements.

The notification shall include an assurance of his continued time commitment to serve the existing Board and that his other appointments shall not be in conflict or compete with the existing appointment with the Company.

Directors' Training

All members of the Board have attended Bursa Securities' Mandatory Accreditation Programme.

The Directors are also encouraged to attend relevant external professional programmes as necessary to keep abreast of issues facing the changing business environment within which the Group operates.

During the financial year, the Directors had attended the following seminars, forums, workshops and training programmes ("Programmes") on topics/subjects in relation to corporate governance, business opportunities and prospects in various industries and countries, risk management and internal controls, economic and regional issues, management and entrepreneurship, regulatory updates and requirements, finance, and sustainability covering community, environment, marketplace and workplace:

Name of Directors

Programmes

Datuk Seri Utama Raja Nong Chik bin Dato' Raja Zainal Abidin	 Bursa Malaysia in collaboration with FTSE – Education Seminar: Overview of Environmental, Social and Governance Index and Industry Classification Benchmark Bursa Malaysia & Iclif – Board Chairman Series: The Role of the Chairman Lion Group In-house Directors' Training on: The Key Factors of Goods and Services Tax and its Implementation Transfer Pricing
Tan Sri Cheng Yong Kim	 Bursa Malaysia in collaboration with FTSE – Education Seminar: Overview of Environmental, Social and Governance Index and Industry Classification Benchmark Khazanah Megatrends Forum 2014 – Scaling the Efficiency Frontier: Institutions, Innovation, Inclusion The Boston Consulting Group Leaders' Forum 2014: Winning in ASEAN Khazanah Global Lectures 2014 Lion Group In-house Directors' Training on: The Key Factors of Goods and Services Tax and its Implementation Transfer Pricing Invest Malaysia 2015 – ASEAN's Multinational Marketplace Lion Group In-house Directors' Training on: General pillars of ASEAN Economic Community ("AEC") Protection of intellectual property in view of the AEC single market
Dato' Kamaruddin @ Abas bin Nordin	 Bursa Malaysia – Corporate Governance Statement Reporting Workshop Lion Group In-house Directors' Training on: The Key Factors of Goods and Services Tax and its Implementation Transfer Pricing Sunway University – Jeffrey Cheah's Distinguished Speakers Series: Global Economic Prospects – "What Should Keep Us Up at Night?" Sunway University – Jeffrey Cheah's Distinguished Speakers Series: "The Age of Sustainable Development" Bursa Malaysia & Iclif – Nominating Committee Programme Part 2: Effective Board Evaluations Bursa Malaysia – Risk Management & Internal Control Workshop for Audit Committee Members: Is Our Line of Defence Adequate and Effective? Lion Group In-house Directors' Training on: General pillars of ASEAN Economic Community ("AEC") Protection of intellectual property in view of the AEC single market
Chong Jee Min	• Bursa Malaysia – Post Workshop Discussion for Audit Committee: Risk Management & Internal Control

In addition, the Company would arrange site visits for the Directors, whenever necessary, to enhance their understanding of the Group's businesses and have a better awareness of the risks associated with the Group's operations.

The Directors are also updated and appraised on a continuing basis by the Company Secretaries on new and revised requirements to the Listing Requirements and the MCCG ("Continuing Updates").

The Board, after having undertaken an assessment of the training needs of each Director, views the aforementioned Programmes attended by the Directors, and the Continuing Updates provided to the Directors, as adequate to enhance the Directors' skills and knowledge to carry out their duties as Directors.

The Board will, on a continuing basis, evaluate and determine the training needs of each Director, particularly on relevant new laws and regulations, and essential practices for effective corporate governance and risk management to enable the Directors to sustain their active participation in board deliberations and effectively discharge their duties.

Newly appointed Directors are required to attend a familiarisation programme. This includes meeting key senior management to be briefed on the core businesses and operations of the Group. It also serves as a platform to establish effective channel of communication and interaction with Management.

UPHOLD INTEGRITY IN FINANCIAL REPORTING

Financial Reporting

The Board aims to present a balanced and clear assessment of the Group's position, financial performance and future prospects to the Company's stakeholders through the annual financial statements, quarterly financial reports and corporate announcements which are in accordance with the Listing Requirements. The Board discusses and reviews the recommendations proposed by the Audit Committee prior to the adoption of the quarterly financial results and the annual audited financial statements of the Group and of the Company, including timely and quality disclosure through appropriate corporate disclosure policies and procedures adopted.

The Audit Committee supports the Board in its responsibility to oversee the financial reporting and the effectiveness of the internal controls of the Group. The Audit Committee comprises three (3) members, with a majority of them being independent Directors. The terms of reference and the main activities undertaken by the Audit Committee during the financial year under review are set out in the Audit Committee Report on pages 22 to 26 of this Annual Report.

Directors' Responsibility in Financial Reporting

The Board is responsible for ensuring that the quarterly and annual financial statements are prepared in accordance with the applicable financial reporting standards in Malaysia, the provisions of the Companies Act, 1965 and the Listing Requirements. The Board is satisfied that for the financial year ended 30 June 2015, the financial statements presented give a true and fair view of the state of affairs, results and cash flows of the Group and of the Company.

Relationship with the External Auditors

The Board has established a formal and transparent relationship with the external auditors through the Audit Committee. The Audit Committee evaluates the performance and assesses the suitability and independence of the external auditors and recommends the appointment of the external auditors and their remuneration to the Board. The appointment of the external auditors at the annual general meeting whilst their remuneration is determined by the Board. The external auditors meet with the Audit Committee at least twice a year and attend the annual general meeting of the Company.

The Audit Committee has obtained written confirmation from the external auditors on their independence in undertaking the annual audit of the Company's financial statements.

RECOGNISE AND MANAGE RISKS

Risk Management Framework

The Board regards risk management as an integral part of business operations. A Corporate Risk Management System implementing an Enterprise Wide Risk Management Framework ("CRMS-ERM") was developed, enhanced and documented. The CRMS-ERM Manual sets out in a comprehensive manner the process adopted by the Group towards risk identification, evaluation, treatment, risks appetite setting, control, tracking and monitoring of strategic, business, financial and operational risks.

The Board delegates the oversight of risk management and internal control to the Audit Committee. The Audit Committee is assisted by the Risk Management Committee ("RMC") in overseeing the implementation of the risk management framework via the Corporate Performance Scorecards ("CPS") and the Corporate Risk Scorecards ("CRS"). The Risk Management Team of each key operating company together with the RMC reports the CPS and CRS to the Audit Committee on a half-yearly basis. The detailed processes of risk management are described in the Statement on Risk Management and Internal Control on pages 19 to 21 of this Annual Report.

The RMC also assesses all material and key risks associated with the Group's businesses and operations as well as corporate proposals.

Internal Control

The Board has overall responsibility in maintaining a sound internal control system for the Group to achieve its objectives within an acceptable risk profile as well as safeguarding the interests of stakeholders including shareholders' investment and the Group's assets. An overview of the state of internal control within the Group is set out in the Statement on Risk Management and Internal Control on pages 19 to 21 of this Annual Report.

Internal Audit Function

The Board has established an internal audit function within the Group. The internal audit function is led by a Chief Internal Auditor who reports directly to the Audit Committee. The internal auditors attend all meetings of the Audit Committee and the detailed internal audit function is set out in the Audit Committee Report on pages 22 to 26 of this Annual Report.

Compliance Function

The Board has approved a Compliance Framework which lays down mechanisms and tools to ensure consistency and efficiency in identifying, managing and mitigating compliance risks within the Group. Reviews are conducted by the Group Compliance Function to assess the degree of compliance with statutory, regulatory and codes of ethics/standards requirements and internal standard operating procedures aligned to the business objectives. The Audit Committee is provided with compliance reports at agreed intervals to facilitate the Board with a holistic and overview of all compliance matters.

ENSURE TIMELY AND HIGH QUALITY DISCLOSURE

The Board acknowledges the importance of timely and equal dissemination of material information to the shareholders, investors and public at large. The Board ensures its adherence to and compliance with the disclosure requirements of the Listing Requirements as well as the Corporate Disclosure Guide issued by Bursa Securities.

The Company's shareholders and members of the public may gain access to any latest corporate information of the Company on its website at <u>www.lion.com.my/lionind</u> which is linked to the announcements published on the website of Bursa Securities at <u>www.bursamalaysia.com</u>.

STRENGTHEN RELATIONSHIP BETWEEN COMPANY AND SHAREHOLDERS

The Board has oversight over the implementation and maintenance of the required effective communications and engagements with shareholders.

The annual general meetings and the extraordinary general meetings are the principal forum for dialogue with shareholders. Shareholders are provided with an opportunity to participate in the question and answer session at which shareholders may raise questions regarding the proposed resolutions at the said meetings as well as on matters relating to the Group's businesses and affairs. The Chairman and the Board members are in attendance to respond to shareholders' queries. The Chairman also shares with the shareholders, the Company's responses to questions submitted in advance of the annual general meetings by the Minority Shareholder Watchdog Group.

The Group also values dialogues with institutional investors, fund managers and analysts. The Group has been practising open discussions with investors/fund managers/analysts upon request through meetings, teleconferencing and emails. In this regard, information is disseminated with strict adherence to the disclosure requirements of Bursa Securities.

The Company's website at <u>www.lion.com.my/lionind</u> provides easy access to corporate information, Board Charter, key policies, annual reports and company announcements pertaining to the Group and its activities.

The Board has identified the Company Secretaries to whom concerns may be conveyed and who would bring the same to the attention of the Board.

STATEMENT ON RISK MANAGEMENT AND INTERNAL CONTROL

Introduction

The Board of Directors ("Board") acknowledges the importance of maintaining a sound system of internal control to safeguard the interests of stakeholders (including shareholders' investments) and the Group's assets. Guided by the *Statement on Risk Management & Internal Control: Guidelines for Directors of Listed Issuers*, Corporate Disclosure Guide and Corporate Governance Guide (2nd Edition), the Board is pleased to present the Statement on Risk Management and Internal Control of the Group (excluding associated companies, as the Board does not have control over their operations) pursuant to the Bursa Malaysia Securities Berhad Main Market Listing Requirements.

Board Responsibility

The Board affirms its overall responsibility for the Group's system of risk management and internal control which is key to managing principal risks which may impede the achievement of the Group's corporate and business objectives, consistent with the requirements of Principle 6 of the Malaysian Code on Corporate Governance 2012. This responsibility includes reviewing the adequacy and integrity of this system which covers enterprise risk management, financial, organisational, operational and compliance controls. However, in view of the inherent limitations in any system, such system of internal control can only provide reasonable and not absolute assurance against material misstatements, frauds or losses and unforeseen emerging risks.

The Board regards risk management as an integral part of business operations and confirms that the Management will continue to undertake the process of identifying, evaluating and managing significant risks. The Board delegates the oversight of risk management and internal control to the Audit Committee.

Management Responsibility

The Management is responsible for implementing the framework, policies and procedures on risk and internal control approved by the Board.

The Risk Management Committee ("RMC") continues to play a pivotal role in overseeing the implementation of the risk management framework, periodically reviewing the risk management processes and ensuring that on-going measures taken were adequate to manage, address or mitigate the identified risks and reporting the status to the Audit Committee.

Risk Management Process

In establishing a bottom-up reporting of the risk profile of the key operating companies ("KOCs"), the respective Risk Management Team ("RMT") in the KOCs identified possible and actual risks faced by the KOC together with an analysis of the causes, impact and mitigating actions.

The KOCs' business performance objectives for the financial year are reflected in their Corporate Performance Scorecard ("CPS") which outlined the critical action plans across their value chain system. Key Performance Indicators ("KPI") were assigned to these objectives and their performance were tracked by the KPI owners under the supervision of the heads of the KOCs.

The RMTs identified and analysed risks which may thwart the successful achievement of these objectives and such risks often made up the baseline risks in the KOCs' risk profile. The risk owners were responsible to ensure preventative, detective and corrective controls were in place to address these risks. Gaps in controls and continual improvements were implemented through management action plans. This process was executed by the RMTs and documented in the Corporate Risk Scorecard ("CRS").

The Group's Compliance Function conducted review of the risk profiles, either focusing on specific risk issues or the completeness of the risk assessment process for selected risk profiles. The results of the review were communicated to the administrators of risk scorecards and/or heads of KOCs for improvement and implementation.

The CPS and CRS were presented by the RMT and RMC to the Audit Committee on a half-yearly basis for review on the status of the performance objectives and management action plans implementation.

The Audit Committee reviewed significant risks, if any, across Strategic, Business, Financial and Operational risk themes and guided the KOCs on further mitigations where required.

Key Elements of Risk Management and Internal Control

The Board is committed to maintaining a strong internal control structure for the proper conduct of the Group's business operations. The key elements include:

- An operational structure and organisational chart with defined lines of responsibility and delegation of authority together with a hierarchical structure of reporting and accountability. The authority matrix outlines the decision areas and the persons empowered to requisite, authorise and approve the expenditure/commitment. Delegated authority carries with it the obligation to exercise sound judgement, good business sense and accountability.
- A set of Group level internal policies and procedures which is maintained centrally and accessible to employees via intranet. The policies and procedures at both Group level and business or operational level are regularly reviewed for updates to resolve operational deficiencies or to meet new compliance requirements. Enhancement efforts to streamline local policies, guidelines or procedures at business or operational level to key Group Policies and Procedures are continuing.
- An annual exercise involving all business units to prepare a comprehensive budget and business plan which includes development of business strategies and the establishment of key performance indicators against which the overall performance of the companies within the Group can be measured and evaluated.
- Review of key business variables and the monitoring of the achievements of the Group's performance on a quarterly basis by the Board and the Audit Committee.
- Review of business processes and systems of internal control by the internal audit function which submits its reports to the Audit Committee on a quarterly basis. Regular and systematic risk based reviews of the system of internal control of the operating companies within the Group are performed to provide reasonable assurance that such systems continue to operate satisfactorily and effectively in accordance with Management instructions, policies and guidelines; and in a manner consistent with company objectives and with high standards of administrative practice.
- Confirmation of the effectiveness of internal control and risk assessment process by the respective head of KOC and head of accounts and finance (on financial related matters) with the signing off of the Risk Management and Internal Control Self-Assessment Questionnaire (RMIC-SAQ) on an annual basis.
- A Corporate Risk Management System encompassing an Enterprise Wide Risk Management Framework (CRMS-ERM) that sets out in a comprehensive manner the process adopted by the Group towards risk identification, evaluation, control and monitoring as well as in determining the Group's risks appetite.
- Compliance Risk Self-Assessment (CRSA) with mitigations identified to address breaches or material non-compliance.
- Updates and tracking of CPS which are developed based on balanced scorecard approach and CRS of operating companies with appropriate performance and risk indicators via an automated and web-based tool, namely Q-Radar system.
- Development of Compliance Matrices reflecting requirements of key Group Policies and Procedures and major statutory and regulatory compliances.
- A compliance programme reviewed by the Audit Committee on an annual basis addressing key compliance areas of statutory and regulatory requirements, codes and internal ethics/standards/policies and procedures. Periodically reported by the Compliance Function to the Compliance Committee to monitor and address on-going changes and implementations in the legislative and regulatory requirements affecting the Group.
- A formalised groupwide integrity framework that accentuates the Group's commitment to uphold integrity in all manner of conduct by its employees at all times in their interaction with various stakeholders, both internal and external. This framework includes Integrity & Fraud Risk Policy which interphases with many of the existing policies adopted within the Group and also addresses fraud reporting and investigation.

- A formalised Group Procurement/Tender Policy providing a fairly standardised, uniform and consistent set of controls by promoting accountability, ownership and transparency. This increases the ability of the Group to develop a pool of reliable and competent vendors through proper governance, selection of appropriate procurement method and vendor management.
- A Code of Business Practices which sets out the principles to guide employees' conduct to the highest standards of personal and corporate integrity. The code covers areas such as conflict of interest, use of company assets, confidentiality of proprietary information, acceptance of gifts and business courtesies as well as prohibition of kickbacks.
- A Whistleblower Policy providing the channels to report wrongdoings by employees and/or other stakeholders whilst ensuring the integrity of the process and information and also protecting the rights of informants. The implementation of this policy enables the Group to address such concerns that may adversely affect the reputation and interests of the Group more effectively.
- Other key policies such as Competition Policy and Sexual Harassment Policy which complement the Group's Code of Business Practices. These policies direct the employees to behave ethically and professionally in ensuring compliance with relevant laws and creation of a conducive working environment.
- A Crisis Management and Communication Policy and process established under the Corporate Communications Function to guide the handling of external communications in the event of any crisis/disaster.
- Development and enhancements to existing operations and safety and hazards action plans of operating companies which include Emergency Action Plan with a view to developing the Business Continuity Management and implementing a roadmap to enhance the business resilience and robustness in contingencies, crisis management and disaster recovery management.
- An appropriate insurance programme to safeguard major assets against financial loss resulting from property damage, machinery breakdown, business interruption and general liability, which is reviewed annually.
- A Group Sustainability Framework and Plan providing the roadmap to enhance Governance, Social and Environmental engagements of the stakeholders.

Conclusion

The Board is of the view that the system of risk management and internal control in place throughout the Group is sound and effective, providing reasonable assurance that the structure and operation of controls are appropriate for the Group's operations.

Implementation measures are continuously taken to strengthen the system of risk management and internal control so as to safeguard shareholders' investments and the Group's assets.

Review by External Auditors

The external auditors have reviewed the Statement on Risk Management and Internal Control in accordance with Malaysian Approved Standard on Assurance Engagements, ISAE 3000, Assurance Engagements Other than Audits or Reviews of Historical Financial Information and Recommended Practice Guide 5 (Revised): Guidance for Auditors on Engagements to Report on the Statement on Risk Management and Internal Control included in the Annual Report issued by the Malaysian Institute of Accountants for inclusion in the Annual Report of the Group.

Based on the limited assurance procedures and review, the external auditors have informed the Board that nothing has come to their attention that has caused them to believe that the Statement on Risk Management and Internal Control has not been prepared, in all material respects, in accordance with the disclosures required by paragraphs 41 and 42 of the *Statement on Risk Management & Internal Control: Guidelines for Directors of Listed Issuers* or that it is factually inaccurate.

AUDIT COMMITTEE REPORT

COMPOSITION

As at the date of this Annual Report, the composition of the Audit Committee is as follows:

Members

Mr Chong Jee Min (Chairman, Independent Non-Executive Director)

Y. M. Datuk Seri Utama Raja Nong Chik bin Dato' Raja Zainal Abidin (Independent Non-Executive Director)

Y. Bhg. Dato' Kamaruddin @ Abas bin Nordin (appointed on 21 April 2015) (Non-Independent Non-Executive Director)

The composition of the Audit Committee complies with Chapter 15 of the Bursa Malaysia Securities Berhad ("Bursa Securities") Main Market Listing Requirements ("Listing Requirements").

• Secretaries

The Secretaries of Lion Industries Corporation Berhad, Ms Wong Phooi Lin and Puan Yasmin Weili Tan binti Abdullah, are also Secretaries of the Audit Committee.

Membership

The Audit Committee shall be appointed by the Board from amongst their number and shall consist of not less than three (3) members, all of whom shall be non-executive Directors with a majority of them being independent Directors. The composition of the Audit Committee shall fulfil the requirements as prescribed in the Listing Requirements. The members of the Audit Committee shall elect a chairman among themselves who is an independent Director.

• Meetings and Minutes

The Audit Committee shall meet at least four (4) times annually and the Chief Internal Auditor and the Chief Financial Officer shall normally be invited to attend the meetings. A majority of independent Directors present shall form a quorum. The Audit Committee shall meet with the external auditors without the executive Board members being present at least twice a year.

Minutes of each meeting shall be kept and distributed to each member of the Audit Committee and the Board. The Chairman of the Audit Committee shall report on each meeting to the Board.

TERMS OF REFERENCE

The Terms of Reference of the Audit Committee which are in line with the provisions of the Listing Requirements and other best practices are available for reference on the Company's website at <u>www.lion.com.my/lionind.</u>

ACTIVITIES DURING THE FINANCIAL YEAR

During the financial year under review, nine (9) Audit Committee Meetings were held. Whilst Mr Chong Jee Min and Y. M. Datuk Seri Utama Raja Nong Chik bin Dato' Raja Zainal Abidin had full attendance for all the nine (9) Meetings held in the financial year, Y. Bhg. Dato' Kamaruddin @ Abas bin Nordin attended the two (2) Meetings held subsequent to his appointment as a member of the Audit Committee.

The Audit Committee carried out its duties in accordance with its Terms of Reference during the year.

The main activities undertaken by the Audit Committee during the year are as follows:

• Financial Results

Reviewed the quarterly interim unaudited financial statements and the annual audited financial statements of the Group prior to submission to the Board for its consideration and approval focusing particularly on changes in or implementation of major accounting policies, significant and unusual events and compliance with applicable accounting standards approved by the Malaysian Accounting Standards Board and other legal requirements, and the main factors contributing to the financial performance of the Group in terms of revenue and earnings.

• Internal Audit

- (a) Reviewed the annual audit plan to ensure adequate scope and coverage on the activities of the Group, taking into consideration the assessment of key risk areas.
- (b) Reviewed the audit programmes, resource requirements and skill levels of the internal auditors for the year and assessed the performance of the internal audit function.
- (c) Reviewed the internal audit reports, audit recommendations made and Management's response to these recommendations and actions taken to improve the system of internal control and procedures recommendations. Where appropriate, the Audit Committee has directed Management to rectify and improve control procedures and workflow processes based on the internal auditors' recommendations and suggestions for improvement.
- (d) Monitored the implementation of the audit recommendations to ensure that all key risks and controls have been addressed.
- (e) Reviewed the annual Risk Management and Internal Control Self-Assessment ratings submitted by the respective operations management. The internal auditors would validate the ratings during their audit review and adjustments to the ratings, if any, would be made accordingly and reported to the Audit Committee.
- (f) Reviewed recurrent related party transactions of a revenue or trading nature reports on a quarterly basis for compliance with the review procedures outlined in the Shareholders' Mandate.
- (g) Reviewed the investigative reports tabled during the year and ensured appropriate remedial actions/measures were taken.
- (h) Reviewed the Statement on Risk Management and Internal Control which provides an overview of the state of internal controls within the Group prior to the Board's approval for inclusion in the Annual Report. The Statement on Risk Management and Internal Control which had been reviewed by the external auditors is set out on pages 19 to 21 of this Annual Report.
- (i) Approved the Audit Committee Report and recommended the same for Board's approval for inclusion in the Annual Report.

• External Audit

- (a) Reviewed with external auditors the audit planning memorandum covering the audit objectives and approach, audit plan, key audit areas and relevant technical pronouncements and accounting standards issued by MASB.
- (b) Reviewed with external auditors the results of the audit and the audit report in particular, accounting issues and significant audit adjustments arising from the external audit.
- (c) Reviewed with external auditors the memorandum of comments and recommendations arising from their study and evaluation of the system of internal and accounting controls together with Management's response to the findings of the external auditors.
- (d) Evaluated the performance and assessed the suitability and independence of the external auditors during the year vide a set of questionnaires covering the calibre of the external audit firm; quality of processes and performance; skills and expertise including industrial knowledge; independence and objectivity; audit scope and planning; audit fees; and their communications with the Audit Committee.

The Audit Committee had received from the external auditors written confirmation on their independence and disclosed their policies on independence, safeguards and procedures to address threats to their independence and objectivity, and that they are in compliance with the independence requirements set out in the By-Laws (On Professional Ethics, Conduct and Practice) for Professional Accountants (By-Laws) as adopted by the Malaysian Institute of Accountants.

- (e) Recommended to the Board on the appointment of the external auditors and their remuneration.
- (f) Notation of the non-audit fees paid to the external auditors.
- (g) Convened two (2) meetings with the external auditors without executive Board members and Management being present to discuss issues arising from their review.

Corporate Governance

Compliance

(a) Monitored on a half-yearly basis the implementation progress and shortfall, if any, of the Compliance Program/Work Plan for the financial year ended 30 June 2015 ("2015 Compliance Program/Work Plan"). The 2015 Compliance Program/Work Plan identified for implementation, the necessary policies, procedures, processes, awareness and competencies training to be used as management tools and support to give the reasonable assurance of due compliance, compliance risk management, updating and reviewing of existing and new compliance across the laws, regulatory requirements, standards/code of ethics and internal policies and procedures of all the key operating companies and functions.

The Audit Committee noted the establishment of the following policies which formed part of the Compliance Program/Work Plan, during the year:

• Integrity and Fraud Risk Policy

The objective of the Integrity and Fraud Risk Policy is to formalise the culture of integrity and professionalism in the Group. It also served as a sustainable business practice of integrity and transparency in the way things were done and to address incidences of integrity breaches and fraud risks management in an integrated manner.

Procurement Policy

The Procurement Policy enabled progressive enhancement to the Group's procurement capabilities through improved abilities to compare prices more effectively and to establish the capability of potential vendors. The governance and structured processes provided means for check and balance and prevent the risk of or opportunity for fraud, bribery and/or kickbacks.

- (b) Ensured that all material non-compliances/breaches of regulatory and/or statutory requirements were reported vide a half-yearly Compliance Risk Self-Assessment declaration by the Chief Executive Officer, Chief Financial Officer, Heads of Business/Operations, Chief Accountant and Company Secretary.
- (c) Notation and review of the Analysis of Corporate Governance Disclosures in Annual Reports, Annual Reports 2012-2013 by Bursa Securities. The Audit Committee directed that measures be put in place to close the gaps and enhance both the practise of corporate governance and the quality of governance disclosures.

Risk Management

Reviewed the performance status as presented by the Risk Management Team ("RMT") of Key Operating Companies ("KOCs") together with the Risk Management Committee via half-yearly Corporate Performance Scorecard updates. The Audit Committee also reviewed the KOCs' Corporate Risk Scorecard in addressing any significant risk that may impact the achievement of the KOCs' performance objectives and the mitigation actions as identified by the RMTs.

• Related Party Transactions

- (a) Reviewed related party transactions entered into by the Group which included the following, and recommended the same for approval of the Board:
 - (i) Proposed establishment of a head office management company which involved the equity participation of the various public listed companies as well as the non-listed private group of companies within the Lion Group to centralise employees of all head office functions and to manage all employee-related expenses and benefits in one legal entity. This will also facilitate the process of managing the claims for Goods and Services Tax ("GST") input tax in an efficient manner, thus maximising the claims for GST input tax.
- (b) Reviewed recurrent related party transactions of a revenue or trading nature on a quarterly basis for compliance under the Shareholders' Mandate.

• Other Activities

Тах

Reviewed the readiness of the Group for the implementation of the GST which took effect on 1 April 2015.

INTERNAL AUDIT FUNCTION

The Internal Audit Function is undertaken by the Group Management Audit Department ("GMA Department"). Its principal activity is to perform regular and systematic reviews of the system of internal control so as to provide reasonable assurance that such system continues to operate satisfactorily and effectively.

The purpose, authority and responsibility of the Internal Audit Function as well as the nature of the assurance activities provided by the function are articulated in the Internal Audit Charter approved by the Audit Committee.

In discharging its function, the GMA Department adopts the *International Standards for the Professional Practice of Internal Auditing* as well as established auditing guidelines to enhance its competency and proficiency.

A risk-based audit plan is tabled to the Audit Committee for approval on an annual basis. The audit plan covers key operational and financial activities that are significant to the overall performance of the Group and is developed to ensure adequate coverage on a regular basis. Key risk areas are continuously identified and prioritised to ascertain the scope of the audit activities through the adoption by the operation management of the Risk Management and Internal Control – Self-Assessment Questionnaire and the Corporate Performance and Risk Scorecards.

During the financial year, the internal auditors had conducted independent reviews and evaluated risk exposures relating to the Group's governance, operations and information system as follows:

- Reliability and integrity of financial and operational information
- Effectiveness and efficiency of operations
- Safeguarding of assets
- Compliance with set policies and procedures
- Identification of opportunities to improve the operations and processes
- Investigations and special audit reviews

The internal auditors also established follow-up review to monitor and to ensure that internal audit recommendations are effectively implemented.

The internal audit activities have been carried out according to the internal audit plan approved by the Audit Committee for the financial year.

The total cost incurred in managing the internal audit function of the Group for the financial year was RM367,180.

NOMINATION COMMITTEE

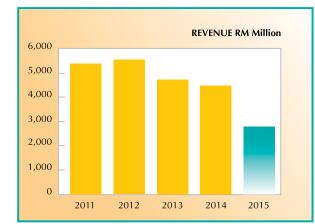
Chairman	:	Mr Chong Jee Min (Independent Non-Executive Director)		
Members	:	Y. Bhg. Dato' Kamaruddin @ Abas bin Nordin (Non-Independent Non-Executive Director)		
Terms of Reference	:	• To recommend to the Board, candidates for directorships in Lion Industries Corporation Berhad		
		• To consider, in making its recommendations, candidates for directorships proposed by the Chief Executive Officer and, within the bounds of practicability, by any other senior executive or any Director or shareholder		
		• To recommend to the Board, Directors to fill the seats on Board Committees		
		• To assist the Board in reviewing on an annual basis, the required mix of skills and experience and other qualities, including core competencies which non-executive Directors should bring to the Board		
		• To assess, on an annual basis, the effectiveness of the Board as a whole, the committees of the Board and the contribution of each individual Director, based on the process and procedure laid out by the Board		

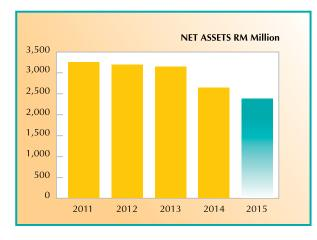
REMUNERATION COMMITTEE

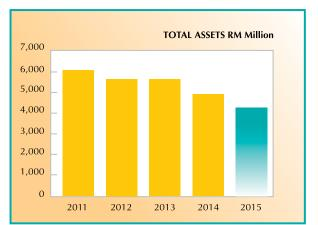
Chairman	:	Mr Chong Jee Min (Independent Non-Executive Director)		
Members	:	Y. Bhg. Tan Sri Cheng Yong Kim (Non-Independent Executive Director)		
		Y. Bhg. Dato' Kamaruddin @ Abas bin Nordin (Non-Independent Non-Executive Director)		
Terms of Reference	:	• To recommend to the Board, the remuneration of the executive Directors in all its forms, drawing from outside advice as necessary		
		• To carry out other responsibilities, functions or assignments as may be defined by the Board from time to time		

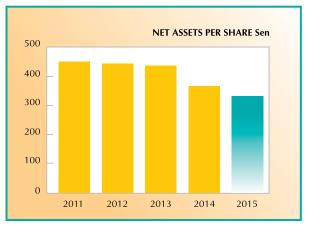
5 YEARS GROUP FINANCIAL HIGHLIGHTS

Financial years ended 30 June		2011	2012	2013	2014	2015
Revenue	(RM'000)	5,393,001	5,544,080	4,748,470	4,482,351	2,782,413
Profit/(Loss) before tax	(RM'000)	283,605	(12,832)	(30,377)	(580,786)	(278,853)
Profit/(Loss) after tax	(RM'000)	282,072	(30,113)	(31,604)	(578,386)	(287,866)
Net profit/(loss) attributable to						
owners of the Company	(RM'000)	232,090	(38,221)	(34,497)	(505,946)	(254,821)
Total assets	(RM'000)	6,026,120	5,654,210	5,662,078	4,878,403	4,258,388
Net assets	(RM'000)	3,257,922	3,198,420	3,153,208	2,644,668	2,380,848
Total borrowings	(RM'000)	1,026,942	920,398	842,995	682,494	540,671
Earnings/(Loss) per share	(Sen)	32.4	(5.3)	(4.8)	(70.6)	(35.6)
Net assets per share	(Sen)	454	446	439	369	333
Dividends:						
Rate	(Sen)	4.0	1.0	1.0	_	-
Amount	(RM'000)	23,326	7,179	7,177	-	-









THE GROUP'S BUSINESSES



- The Hot Briquetted Iron (HBI) plant operated by Antara Steel Mills Sdn Bhd in Labuan, produces HBI (inset) mainly for the export market.
- Kilang besi briket panas (HBI) dikendalikan oleh Antara Steel Mills Sdn Bhd di Labuan, mengeluarkan HBI (gambar kecil) kebanyakannya untuk pasaran eksport.
- Amsteel Mills Sdn Bhd and Antara Steel Mills Sdn Bhd (Johor) produce long steel products namely billets, bars and wire rods for construction and manufacturing requirements.
- Amsteel Mills Sdn Bhd dan Antara Steel Mills Sdn Bhd (Johor) menghasilkan produk besi panjang iaitu bilet, bar dan rod wayar untuk kegunaan sektor pembinaan dan pembuatan.







- The Promenade at Bandar Bayan Baru, Penang, comprising 336 units of serviced suites with 37 units of lifestyle boutique shops and a street plaza that was launched earlier, has recorded a take-up rate of over 90% and is expected to be completed by 2016.
- The Promenade di Bandar Bayan Baru, Pulau Pinang terdiri daripada 336 unit suite perkhidmatan dengan 37 unit kedai butik gaya hidup dan plaza jalanan yang telah dilancarkan terlebih dahulu, mencatatkan kadar penerimaan lebih 90% dan dijangka siap sepenuhnya pada tahun 2016.



- St Mary Residences CBD, a joint-venture with the Eastern & Oriental Group, which comprises 3 towers of 28-storey apartments, with retail, food and beverage theme outlets in the Kuala Lumpur Central Business District, has been well received with a take-up rate of over 90%.
- St Mary Residences CBD, usahasama dengan Kumpulan Eastern & Oriental, terdiri daripada 3 menara pangsapuri 28-tingkat, dengan outlet runcit, makanan dan minuman bertema di Kuala Lumpur Central Business District, telah mendapat kadar penerimaan memuaskan, melebihi 90%.

PENYATA PENGERUSI

Bagi pihak Lembaga Pengarah, saya dengan ini membentangkan Laporan Tahunan dan Penyata Kewangan Beraudit Lion Industries Corporation Berhad ("LICB" atau "Kumpulan" atau "Syarikat") bagi tahun kewangan berakhir 30 Jun 2015.

PRESTASI KEWANGAN

Bagi tahun kewangan dalam kajian, Kumpulan telah mencatatkan perolehan berjumlah RM2,782 juta, jatuh sebanyak 38% daripada RM4,482 juta yang dicatatkan pada tahun sebelumnya. Keadaan ini disebabkan terutamanya oleh sumbangan lebih rendah daripada perniagaan keluli kami. Industri keluli di Malaysia terus berdepan dengan persaingan sengit dan tekanan yang berpunca daripada lebihan bekalan keluli global. Lambakan yang dilakukan secara berleluasa terutamanya oleh kilang-kilang keluli China, menyebabkan harga keluli jatuh teruk, sekali gus mengecilkan margin keuntungan kilang-kilang keluli tempatan. Jualan berdasarkan jumlah berat dalam tan yang lebih rendah berserta margin keuntungan yang mengecil daripada bahagian operasi keluli menyebabkan Kumpulan mencatatkan kerugian operasi lebih tinggi sebanyak RM165.7 juta berbanding RM76.9 juta pada tahun lalu.

Syarikat-syarikat sekutu Kumpulan mencatatkan kerugian sebanyak RM37.8 juta terutamanya disebabkan kerugian rosot nilai dan peruntukan yang dibuat oleh syarikatsyarikat itu. Sebaliknya, entiti kawalan bersama kita dalam sektor pembangunan hartanah terus memberi sumbangan positif dengan catatan keuntungan sebanyak RM7.9 juta.

Kumpulan mengiktiraf kerugian yang berlaku sekali sebanyak RM70.0 juta bagi tujuan penyelesaian penuh dan terakhir berjumlah RM85.0 juta kerana tuntutan tindakan undang-undang terhadap bekas anak syarikatnya, Sabah Forest Industries Sdn Bhd.

Secara keseluruhan, Kumpulan telah mencatatkan kerugian sebelum cukai lebih rendah sebanyak RM278.9 juta bagi tahun kewangan ini berbanding RM580.8 juta setahun lalu. Pada 30 Jun 2015, aset bersih Kumpulan berjumlah RM2,381 juta atau RM3.33 sesaham manakala gearan bersih selepas ditolak tunai dan bersamaan tunai kekal rendah pada 0.09 kali.

KELESTARIAN

Kumpulan kini berusaha melaksanakan pelaporan Kelestarian secara lebih komprehensif berdasarkan Inisiatif Pelaporan Global (GRI) dalam menangani cabaran, peluang dan kepentingan tempat kerja, pasaran, komuniti dan alam sekitar. Ini menggambarkan komitmen kita ke arah tadbir urus korporat yang baik dan kemapanan operasi perniagaan.

Komuniti

Ketika mengendalikan operasi perniagaan, Kumpulan sentiasa sedar akan tanggungjawabnya sebagai warga korporat dalam menyumbang kepada masyarakat, di samping meningkatkan keuntungan dan nilai pemegang kepentingan. Kumpulan menumpukan kepada usaha membantu masyarakat mencapai kemajuan melalui pendidikan dan rawatan perubatan menerusi dua buah yayasan yang diasaskan oleh Syarikat-syarikat Kumpulan Lion di mana Kumpulan menjadi ahli.

Yayasan Lion-Parkson mengagihkan dana untuk pelbagai keperluan seperti pendidikan, kebajikan dan penyelidikan saintifik; dan setiap tahun, menawarkan biasiswa kepada mahasiswa di universiti-universiti tempatan. Yayasan telah menganjurkan satu larian amal pada bulan September 2014 untuk mengumpul dana bagi pembinaan fasa 2 dan 3 Rumah Untuk Kanak-kanak Cacat dan Terencat Akal di Selangor. Tabung Bantuan Perubatan Kumpulan Lion pula menyediakan bantuan kewangan kepada golongan kurang bernasib baik yang menderita penyakit kritikal dan memerlukan rawatan perubatan termasuk pembedahan, pembelian peralatan perubatan masyarakat seperti kem perubatan dan pembelian mesin dialisis untuk pusat dialisis yang menyediakan rawatan subsidi kepada para pesakit buah pinggang.

Syarikat-syarikat dalam Kumpulan juga menyokong masyarakat setempat di mana mereka beroperasi dengan mengambil bahagian dalam pelbagai program kebajikan dan mengerakkan usaha pengumpulan dana untuk membantu mereka yang memerlukan.

Alam Sekitar

Kumpulan sentiasa prihatin terhadap isu alam sekitar dengan menekankan kepada penggunaan teknologi terkini dan menerima pakai amalan perniagaan yang mesra alam, mengoptimumkan penggunaan sumber dan menggalakkan penggunaan tenaga secara cekap. Operasi-operasi Kumpulan dikendalikan mengikut peruntukan undangundang dan peraturan alam sekitar yang diguna pakai oleh industri kendaliannya. Ini termasuk pengurusan pelepasan asap dan pengurangan sisa, pemulihan dan pelupusan oleh loji-loji perkilangan kita, dan mengadakan landskap yang mempunyai tumbuhan hijau dan kemudahan taman bertujuan menggalakkan "kehidupan mesra alam" dalam projek-projek hartanah kita.

Kumpulan mengguna pakai peraturan-peraturan keselamatan, kesihatan dan alam sekitar secara sistematik, diperkukuhkan dengan latihan dan pengawasan, dan menubuhkan Pasukan Tindakan Kecemasan di kilang-kilang kita untuk memastikan keselamatan dan kesejahteraan para pekerja.

Dalam Pasaran

Berikutan pelaksanaan Akta Perlindungan Data Peribadi, 2010 pada tahun 2014, Kumpulan telah melaksanakan Rangka Kerja Pelindungan Data Kumpulan yang bertujuan mewujudkan kawalan yang lebih efisien untuk memudahkan cara pematuhan Akta tersebut.

Kita telah memantapkan lagi nilai-nilai korporat dan etika perniagaan baik dengan merumuskan polisi-polisi antara lain. Polisi Integriti & Risiko Penipuan, Pemerolehan Kumpulan, Kod Amalan Perniagaan, Persaingan dan Pemberi Maklumat yang juga merupakan usaha untuk mendekati pihak pemegang kepentingan di pasaran dengan peningkatan ketelusan melalui polisi-polisi yang dipaparkan di laman web korporat kami.

Selaras dengan pelaksanaan GST pada 1 April 2015, Kumpulan telah melaksanakan tindakan yang perlu termasuk latihan pekerja, mengkaji semula prosedur operasi standard dan menaik taraf perisian perakaunan yang sedia ada bagi memastikan pematuhan cukai.

Tempat Kerja

Kakitangan adalah aset utama, oleh itu pengurusan bakat di semua peringkat menjadi keutamaan. Dasar dan garis panduan Sumber Manusia ("HR") kita mematuhi semua peraturan yang berkaitan dan bertujuan untuk memastikan tempat kerja merangkumi kepelbagaian, penyertaan, kesaksamaan dan inovasi. Paling penting, kita mengharapkan kejujuran, integriti dan sifat saling menghormati diterapkan dalam semua urusan dan interaksi kita, baik di dalam mahupun di luar Kumpulan. Usaha Kumpulan untuk menarik, mengekal dan memotivasikan pekerja dilakukan di bawah lima bidang tumpuan strategik atau tunggak HR iaitu Ganjaran, Pembangunan Bakat, Pembangunan Keupayaan atau Kapasiti, Kecemerlangan Operasi HR dan Penglibatan Pekerja.

Berikut merupakan tumpuan utama usaha kita untuk membentuk tempat kerja yang sihat dan persekitaran yang sesuai.

• Pencarian Bakat

Kita menilai pemohon yang ingin mendapatkan pekerjaan dalam kumpulan syarikat-syarikat kita berdasarkan kriteria yang objektif tanpa mengira latar belakang etnik, jantina, umur, agama, kecacatan atau sebarang faktor yang tiada kaitan dengan keperluan pekerjaan. Program biasiswa Lion- Parkson merupakan satu saluran yang baik dalam mendapatkan bakat-bakat baharu untuk operasi kita.

Pembangunan Bakat

Kita mengambil kira keperluan tenaga mahir untuk perniagaan dan memastikan kakitangan kita berpeluang mengembangkan karier ke jawatan kanan dan yang lebih mencabar dalam Syarikat dan Kumpulan.

• Membina Keupayaan

Kita menyediakan peluang pembelajaran dan pembangunan berkenaan dengan teknikal, kecekapan fungsi dan tingkah laku untuk kakitangan kita selaras dengan keperluan pekerjaan mereka dan aspirasi kerjaya. Intervensi pembelajaran berlangsung di tempat kerja, melalui acara-acara rasmi dan pendidikan berterusan.

• Ganjaran dan Prestasi

Kita mengkaji semula dan melaksanakan amalan imbuhan yang kompetitif jika dibandingkan dengan pihak luar dan juga adil dan saksama di peringkat dalaman. Proses ganjaran kita berkait rapat dengan proses pengurusan prestasi; para pekerja kita boleh mengharapkan untuk menerima pelarasan gaji dan anugerah bonus seiring dengan prestasi dan sumbangan mereka.

Kecemerlangan Operasi HR

Kita terus memperkemaskan, menyeragamkan dan memudahkan dasar dan proses HR selaras dengan keperluan organisasi global kita. Untuk tujuan ini, kita akan melaksanakan Sistem Maklumat HR Global LionPeople (HRIS) pada tahun 2016. Inisiatif ini akan meningkatkan agenda pengurusan warga kerja kita ke tahap yang seterusnya.

Penglibatan Pekerja

Kita memberi perhatian penting kepada keperluan untuk melibatkan diri dan mendengar suara hati kakitangan kita dalam usaha mewujudkan tempat kerja yang kondusif, gembira dan produktif. Kita mewujudkan pelbagai forum yang menyaksikan penglibatan pekerja secara berkesan seperti perjumpaan "town hall", "lunch & learn", pengajuran rumah terbuka ketika perayaan, aktiviti/kegiatan sukan dan rekreasi. Penglibatan seperti menangani kedua-dua keperluan pekerjaan dan sosial para pekerja kita.

• Keselamatan dan Kesihatan di Tempat Kerja

Keselamatan dan kesihatan para pekerja adalah penting untuk perniagaan kita, maka kita secara aktif menggalakkan budaya kerja yang selamat dan sihat. Kita memastikan latihan dan peralatan tersedia untuk mengelakkan kemalangan dan kecederaan daripada berlaku setiap ketika. Sebarang insiden diambil serius; disiasat dan tindakan sewajarnya diambil untuk mengelakkannya berulang.

Kod Etika Pekerja

Kita menilai kakitangan kita berdasarkan Kod Tatalaku Kumpulan dan keperluan untuk menjalankan perniagaan mengikut piawaian etika yang tertinggi. Kita mengamalkan toleransi sifar ke atas amalan rasuah dan korup atau tingkah laku yang mendatangkan keburukan kepada Kumpulan atau pekerjanya.

PROSPEK

Tinjauan industri keluli tempatan pada tahun kewangan akan datang dijangka sukar berikutan keadaan tidak menentu dalam persekitaran operasi. Lebihan keupayaan pengeluaran dan juga bekalan di peringkat dunia akan terus menjejaskan pasaran keluli dengan lambakan berterusan produk keluli yang diimport dalam pasaran tempatan. Aktiviti lambakan akan terus memberi kesan yang teruk kepada keuntungan pengeluar keluli tempatan melainkan langkah-langkah yang efektif diperkenal dan dikuatkuasakan oleh Kerajaan untuk membendungnya.

Dalam keadaan itu, prestasi Kumpulan akan kekal mencabar pada tahun kewangan akan datang.

LEMBAGA PENGARAH

Bagi pihak Lembaga Pengarah, saya ingin mengambil kesempatan ini untuk merakamkan setinggi-tinggi penghargaan dan terima kasih kepada Encik Cheng Yong Liang yang bersara pada Mesyuarat Agung tahunan yang lepas dan Encik Heah Sieu Lay yang meletakkan jawatan daripada Lembaga Pengarah kerana masalah kesihatan, atas sumbangan mereka sepanjang tempoh perkhidmatan sebagai Pengarah.

PENGHARGAAN

Bagi pihak Lembaga Pengarah, saya ingin menyampaikan ucapan terima kasih kepada semua pemegang saham yang dihargai, para pelanggan, pembiaya kewangan, sekutu perniagaan dan pihak berkuasa kerajaan dan pengawal elia atas sokongan dan keyakinan mereka terhadap Kumpulan sepanjang tempoh yang mencabar ini.

Saya juga ingin merakamkan setinggi-tinggi penghargaan ikhlas dan terima kasih kepada rakan-rakan Pengarah atas bimbingan, sokongan dan sumbangan mereka yang tidak ternilai sepanjang tahun kewangan.

Akhir sekali, saya ingin mengucapkan terima kasih dengan penuh keikhlasan kepada pihak pengurusan dan kakitangan atas dedikasi dan komitmen mereka kepada Kumpulan.

DATUK SERI UTAMA RAJA NONG CHIK BIN DATO' RAJA ZAINAL ABIDIN Pengerusi

CHAIRMAN'S STATEMENT

On behalf of the Board of Directors ("Board"), I hereby present the Annual Report and Audited Financial Statements of Lion Industries Corporation Berhad ("LICB" or "the Group" or "the Company") for the financial year ended 30 June 2015.

FINANCIAL PERFORMANCE

For the financial year under review, the Group registered a revenue of RM2,782 million which is 38% lower than the RM4,482 million recorded in the previous year. This was attributed primarily to the lower contribution from our steel business. The Malaysian steel industry continued to face intense competition and pressure due to the oversupply of steel globally. In particular, the rampant dumping activities by Chinese steel mills had led to depressed steel prices and squeezed profit margin of local steel mills. The lower sales tonnage together with deteriorated profit margins from our Steel Division had resulted in the Group posting a higher operating loss of RM165.7 million compared with RM76.9 million for last year.

The Group's associated companies recorded a loss of RM37.8 million mainly attributable to impairment losses and provisions made by these associates. On the other hand, our joint-venture in the property development sector continued to contribute positively with a profit of RM7.9 million.

The Group recognised a one-time loss of RM70.0 million on the full and final settlement amounting to RM85.0 million of the litigation claim against Sabah Forest Industries Sdn Bhd, a former subsidiary company.

Overall, the Group posted a lower loss before tax of RM278.9 million for the year as compared with RM580.8 million a year ago. As at 30 June 2015, the Group's net assets stood at RM2,381 million or RM3.33 per share while net gearing after deducting cash and cash equivalents remained low at 0.09 times.

SUSTAINABILITY

The Group is moving towards a more comprehensive Sustainability reporting based on the Global Reporting Initiative (GRI) to address the challenges, opportunities and interests of our workplace, marketplace, community and the environment. This reflects our commitment towards good corporate governance and the sustainability of our business operations.

Community

Corporate Social Responsibility is an integral part of our business ethos with the Group ever mindful of its role as a corporate citizen in contributing to society while enhancing the bottom-line and stakeholders' value. The Group is focused on helping the community to advance through education and medical care via the two Foundations established by Lion Group of Companies of which the Group is a member.

The Lion-Parkson Foundation disburses funds for various needs such as education, charity and scientific research; and every year, offers scholarships to undergraduates in the local universities. The Foundation had organised a charity run in September 2014 to raise funds for the construction of phases 2 and 3 of the Home for Handicapped and Mentally Disabled Children in Selangor. The Lion Group Medical Assistance Fund provides financial assistance to the less fortunate suffering from critical illnesses who require medical treatment including surgery, purchase of medical equipment and medication. The Fund also sponsors community health programmes such as medical camps, and the purchase of dialysis machines for Dialysis Centres providing subsidised treatment to those suffering from kidney failure.

The companies within the Group also support the local community wherein they operate by participating in charity programmes and fundraising drives to assist those in need.

Environment

The Group continues to uphold environmental concerns with emphasis on application of new technologies and industry best practices that are environmentally friendly, optimise the use of resources and promote energy efficiency. Our steel manufacturing plants are certified under ISO14001 Environmental Management System which is testament of our commitment to prevention of pollution, continual improvement in overall environmental performance, and compliance with all applicable statutory and regulatory requirements.

The Group subscribes to the safety, health and environmental regulations with a systematic approach reinforced by constant training and monitoring, and the establishment of Emergency Response Teams in our plants to ensure the safety and well-being of our employees.

Initiatives by our property projects include landscaping with lush greenery and facilities to promote a green environment.

Marketplace

Following the implementation of the Personal Data Protection Act, 2010 in 2014, the Group has embarked on a Group Data Protection Framework that aims to put in place, more efficient controls to facilitate compliance with the Act.

We have reinforced corporate values and good business ethics through the formalisation of policies namely, Integrity & Fraud Risk, Group Procurement, Code of Business Practices, Competition, and Whistleblower Policies which also seek to reach out to stakeholders in the marketplace via increased transparency with the policies published on our corporate website.

In line with the implementation of the Goods and Services Tax ("GST") on 1 April 2015, the Group had undertaken the necessary action including employee training, reviewing standard operating procedures and upgrading the existing accounting software to ensure compliance with GST.

Workplace

We recognise our employees as key assets, hence managing talent at all levels is a key priority. Our Human Resource ("HR") policies and guidelines comply with all relevant legislations and have been designed to ensure that our workplace embraces diversity, inclusion, equality and innovation. Above all, we expect honesty, integrity and respect to be exhibited in our dealings and interactions within and outside the Group.

The Group's efforts to attract, develop, motivate and retain its employees are pursued within the ambit of five HR strategic focus areas or pillars – Talent Management, Rewards, Capability Building, HR Operational Excellence and Employee Engagement.

The following are key highlights of our efforts to create a healthy and conducive work-place:

• Talent Acquisition

We assess applicants for employment in our Group of Companies based on objective criteria regardless of their ethnic background, gender, age, religion, disability or any factors which do not have bearing on job requirements. Lion-Parkson scholarship programme builds a healthy pipeline of talent for our businesses.

Talent Development

We take stock of talent requirements for our businesses and ensure that our employees are developed and progressed to senior and challenging roles within the Company and Group.

Capability Building

We provide learning and development opportunities in respect of technical, functional and behaviour competencies for our employees in line with their job requirements and career aspirations. Learning interventions are delivered on-the-job, via formal events and continuing education.

Reward and Performance

We review and implement remuneration practices that are externally competitive and internally fair and equitable. Our reward process is closely linked to performance management process; our employees can expect to receive salary adjustments and bonus awards which directly relate to their performance and contributions.

HR Operational Excellence

We continue to streamline, standardise and simplify our HR policies and processes in line with the requirements of our global organisation. To this end, we will be implementing LionPeople Global HR Information System (HRIS) in 2016. This initiative will take our people management agenda to the next level.

Employee Engagement

We espouse the requirement to engage and listen to our employees in order to create a conducive, happy and productive workplace. We create forums to enable effective employee engagement such as townhall meetings, "lunch & learn", festival open houses, sports and recreation activities/pursuits. Such engagements address both work and social requirements of our employees.

• Safety & Health in the Workplace

The safety and health of our employees is vital to our businesses, hence we actively promote a safe and healthy culture. We ensure training and equipment are in place to prevent accidents and injuries at all times. Incidents are taken seriously; they are investigated and appropriate actions taken to prevent recurrence.

• Employee Code of Conduct

We appraise our employees on the Group's Code of Conduct and the need to conduct business at the highest ethical standards. We adopt zero tolerance to bribery and corrupt practices or behaviours that may bring disrepute to the Group or its employees.

PROSPECTS

The outlook for the local steel industry in the next financial year is expected to be tough due to prevailing uncertainties in the operating environment. The global over-capacity and oversupply will continue to weigh on the steel market with the on-going rampant dumping of imported steel products in the local market. The dumping activities will continue to severely affect the profitability of the local steel producers unless effective measures by the Government to curb the dumping activities are introduced and strictly enforced.

Under such circumstances, the Group's performance would remain challenging in the next financial year.

BOARD OF DIRECTORS

On behalf of the Board, I would like to take this opportunity to express our deepest appreciation and thanks to Mr Cheng Yong Liang who retired at the last annual general meeting and Mr Heah Sieu Lay who resigned from Board due to medical reasons during the financial year under review, for their contribution during their tenure as Directors.

ACKNOWLEDGEMENT

On behalf of the Board, I would like to express our heartfelt and sincere appreciation to all our valued shareholders, customers, financiers, business associates and the various governmental and regulatory authorities for their continuing support and confidence in the Group throughout these challenging times.

I would also like to convey my deepest appreciation and gratitude to my fellow Directors for their invaluable guidance, support and contribution throughout the year.

Last but not least, I would like to place on record my sincere thanks to the Management and staff for their dedication and commitment to the Group.

DATUK SERI UTAMA RAJA NONG CHIK BIN DATO' RAJA ZAINAL ABIDIN Chairman

主席报告

我仅代表董事部,提呈金狮工业机构有限公司 (Lion Industries Corporation Berhad) 截至2015年6月30日会计 年度的常年报告及经审核财务报告。

业绩

检讨会计年度内,本集团取得27亿8千200万令吉的营业额,比之前一年的44亿8千200万令吉减少38%。这主要是因为钢铁业务的表现不佳。 马来西亚的钢铁业因为全球钢铁持续供应过剩而面对激烈无比的竞争和压力,尤其是来自中国钢铁厂商的倾销活动,经已造成钢铁价格大跌,严重冲击本地钢铁厂商的利润。我们钢铁组因而面对销售滑跌及利润恶化的情况,造成本集团蒙受高达1亿6千570万令吉的更高营运亏损,去年的亏损为7千690万令吉。

本集团联号公司蒙受3千780万令吉的亏损,主要是因为 这些联号公司出现减值亏损及提拨准备金之故。另一方 面,我们在产业发展领域联合控制的公司,表现正面, 取得790万令吉的盈利。

本集团也接纳了7千万令吉的一次性亏损,作为前子公司 沙巴森林工业私人有限公司面对总额8千500万令吉法律 索偿的全面与最终解决方案。

整体而言,本集团在检讨年度内蒙受2亿7千890万令吉 的较低税前亏损,比较一年前为5亿8千零80万令吉。截 至2015年6月30日止,本集团的净产值为23亿8千100万 令吉或每股3令吉33仙,而扣除现金与现金等值后的净 负债,则维持0.09倍的低水平。

可持续性

本集团根据全球永续发展报告 (Global Reporting Initiative),采取更全面的永续发展报告方式,以克服我们 在职场、市场、社区和环境所面对的挑战与机遇。这反映 我们朝向更完善的企业监管与永续商业运作模式的承诺。

社区

企业社会责任是我们的商业精神特质的组成部分,本集团深切明瞭作为企业公民的角色,是在加强账本底线的价值和利益相关者的价值的同时,对社会作出贡献。本集团集中在通过教育和医疗照顾协助社群,由金狮集团各家公司(本集团是其中一个成员)设立的两项基金进行教育和医疗照顾工作。

金狮百盛基金 (Lion-Parkson Foundation) 拨款供作多项 用途,诸如教育、慈善和科学研究的需求;每一年,基 金提供奖学金给在本地大学深造的本科生。基金在2014 年9月主办义跑,以便为设在雪兰莪的"残障和智障儿童 之家"进行第二期和第三期的兴建工程筹款。金狮集团医 药援助基金为迫切需要医药治疗的不幸人士提供财务援 助,包括手术费、购买医药器材和药物。这项基金也赞助 社区保健计划,诸如主办医药营,并且为那些向肾病患者 提供津贴治疗的洗肾中心购买洗肾机等。

本集团内的所有成员公司,向来都支持所在的社区,包括 举办与参与慈善计划和展开筹款活动,以协助弱势群体。

环境

本集团继续捍卫对环境的关注,强调采用对环境有 利、最优化的使用资源和节用能源的全新技术和最佳的 企业行为。我们的钢铁厂取得ISO14001环境管理系统的 认证,验证我们在防止污染的承诺,持续改善整体环保表 现,并且严格遵守所有环境法律与条例管制。

本集团有系统地通过定期培训和有效的监管,还有在我 们的厂房制定紧急反应队伍,来落实安全、健康和环保 条例,以确保员工的安全与福利获得照顾。

本集团的产业发展也大量进行园艺街景,以大片青葱绿 意的环境与设施来推动绿色环境。

市场

随着2010年个人资料保护法令在2014年落实,本集团已 制定了集团资料保护架构,以便达到更有效的控制,遵 守相关法令的规定。

我们也通过制定一些政策,比如廉正与欺诈风险、集团 采购、商业行为守则、竞争及告密者政策,加强企业价 值与奉行良好的商业道德,同时也通过在我们的企业网 站公布这些政策提高透明度,让市场上的利益相关者同 样遵守这些政策。

本集团的业务运作也完成必要的冲击分析及做好准备,以确保完全符合在2015年4月1日实施的消费税条例的要求。

工作场所

雇员是我们的资产,因此管理各阶层的人才是要务。我们 的人力资源政策和指南,符合所有法规,其设计是确保我 们的工作场所包括多元性,包容性、平等和创新。最重要 的是,我们要确保在本集团的内部和对外的交易与互动展 现真诚、廉正和尊重。

本集团致力于吸引、发展、激发和保留其雇员,是在人力资源的5个策略集中区域或支柱的范畴内进行——人 才管理、奖掖、建立能力、人力资源营运优越以及雇员 接触。

以下是我们致力于创造健全和建设性工作场所的努力的 重点:

• 招募人才

我们根据客观标准来评估到本集团属下各公司求职的 申请者,不论种族、性别、年龄、宗教信仰,是否残 障以及和工作要求没有关系的其他因素。金狮一百盛 奖学金计划,为我们的业务建立了健全的人才来源管 道。

• 人才发展

我们重视我们的业务的人才要求,确保我们的雇员得 到发展和晋升到在本公司和本集团内担任高级职员及 负起挑战性任务。

• 建立能力

我们为雇员们提供学习和发展的机会,包括技术、功 能及行为能力,以符合他们的工作要求和职业生涯抱 负,学习是通过正规事件和持续教育在职进行。

• 奖掖和表现

我们检讨和实施的薪酬措施,对外具有竞争性,对内 公平和平等。我们给的薪酬,与表现管理程序息息相 关;我们的雇员可以预期,能够得到和他们的表现和 贡献直接相关的调薪和花红。

人力资源营运优越

我们继续合理化、标准化和简化我们的人力资源政策 与程序,以符合我们作为全球性机构的要求,为了达 到这个目标,我们将在2016年实施"金狮民众全球人 力资源资讯系统"。这项倡议将把我们的民众管理议 程提升到另一个层次。

• 雇员接触

我们支持与雇员接触和倾听他们的心声以及需要,以 便创造具有建设性、愉快和生产性的工作场所。我们 设立研讨会,和雇员进行有效接触,诸如通过全体会 议,"午餐兼学习",节日开放门户、体育、和休闲 活动/娱乐。这类接触迎合了我们雇员的工作和社交需 求。

• 工作场所的安全和健康

我们的雇员安全和健康,对于我们的业务非常重要,因此我们积极推动安全和健康文化。我们确保 训练与配备就位,以便在任何时候都防止意外和受 伤。意外事件受到高度重视;它们受到调查和采取 适当行动,以防止再度发生。

• 雇员行为准则

我们根据本集团的行为准则和根据最高道德标准的要 求来评估我们的雇员。我们彻底杜绝贿赂和贪污,因 为那些行为将破坏本集团或其雇员们的声誉。

展望

鉴于当前运作环境充满不确定因素,本地钢铁业在下个 会计年度内料面对艰辛的运作情况。全球过剩的产量与 供应将继续打击钢铁市场,进口的钢铁产品将不断往本 地市场倾销。这些倾销活动将继续严重打击本地钢铁厂 商的利润,除非政府采取有效措施及严厉执法来抑制这 些倾销活动。

这种情况下,本集团的下个会计年度的表现,将继续充 满挑战。

董事部

我谨代表董事部,向在上届会员大会宣布退休的 Mr Cheng Yong Liang 及在本会计年度期间因健康理由 呈辞的 Mr Heah Sieu Lay 致以万二分的谢意,至诚感谢 和感激他们在担任董事期间所做出的贡献。

鸣谢

我谨代表董事部, 衷心感谢我们所有珍贵的股东、顾 客、银行机构、商业伙伴及各政府与执法机构, 在这些 具挑战的时刻继续给予本集团支持与信心。

我也至诚感谢董事部成员,感谢他们全年所给予的珍贵 指导、支持与贡献。

最后,我要真诚地感谢管理层和全体职员对集团尽忠职 守和为工作献身的精神。

主席

DATUK SERI UTAMA RAJA NONG CHIK BIN Dato' raja zainal Abidin

REVIEW OF OPERATIONS

Note: "Profit or loss before interests, share of associates and taxation" is hereinafter referred to as "profit" or "loss".

Steel						
	2015 RM Million		2014 RM Million			
Revenue	2,346		4,081			
Loss	(51.4)		(51.8)			
Product			nnual Rated Capacity on Metric Tons)			
HBI Billets/Molten Steel Steel Bars and Wire Rods		0.9 3.1 2.4				

Malaysia's apparent steel consumption stagnated at 10.1 million metric tons in 2014. The demand for steel bars and wire rods increased by 15% from 4.8 million metric tons in 2013 to 5.6 million metric tons in tandem with the growth in the construction sector. However, domestic steel producers did not benefit from the surge in demand for steel bars and wire rods but witnessed only a 4% moderate increase in the domestic output to 3.8 million metric tons versus a sharp rise of 59% in imports from 1.2 million metric tons to 1.9 million metric tons in 2014. Export of steel bars and wire rods remained low at 0.1 million metric tons.

The shrinking domestic demand in China, the largest steel producing country, had further burdened the global steel market already in oversupply situation, with its excessive exports of steel. This gave rise to rampant dumping of cheap steel products in our local market.

The Group's Steel Division, in particular the Long Products operations comprising billets, steel bars and wire rods, saw its performance continued to be severely affected by the rampant dumping by Chinese steel mills. As a result, the Division recorded a 43% lower revenue of RM2.3 billion compared to RM4.1 billion in the same period last year. On the other hand, the Division was able to maintain its operating loss at RM51 million due to the profit achieved by our HBI operations.

Hot Briquetted Iron ("HBI")

HBI is a steel scrap supplement produced from iron ore pellet which is mostly sourced from South America and is used in the production of high purity steel. Our HBI, produced by Antara Steel Mills Sdn Bhd at its plant located in the Federal Territory of Labuan is largely for the export market. HBI, being an intermediary raw material for steel making, had been under tremendous price pressure throughout the year due to the weak sentiments in the global steel market.

Our HBI operation saw its revenue declined to RM436.8 million this year from RM741.3 million a year ago due to low sales tonnage and selling price. However, it recorded an operating profit of RM54.1 million against a loss of RM14.3 million last year which was mainly contributed by the higher profit on sales of by-products and the interim payment of insurance claim on the shiploader system which had earlier been damaged.

Long Products (Molten Steel, Billets, Steel Bars & Wire Rods)

During the financial year under review, sales of steel bars and wire rods continued to be affected by cheap imports, leading to depressed steel prices and squeezed profit margin of local steel mills.

As a result, the long products operations recorded lower revenue of RM1.9 billion and higher operating loss of RM123.9 million (2014: Revenue of RM3.3 billion and loss of RM55.5 million).

The inland waterway transportation system ("IWTS") project undertaken by the Division to transport raw materials to our steel complex in Banting via Sungai Langat river posted a revenue and an operating profit of RM38.4 million and RM18.4 million respectively (2014: Revenue of RM37.5 million and profit of RM18.0 million).

Property Development					
	2015 RM Million	2014 RM Million			
Revenue	57.6	37.5			
Profit (included profit from joint venture)	17.8	23.0			

"The Promenade" project is the main contributor to the performance of the Division. The project at Bandar Bayan Baru, Penang, comprising 336 units of serviced suites with 37 units of lifestyle boutique shops and a street plaza was launched in the previous financial years. To-date, it has recorded a take-up rate of over 90% due to its strategic location and competitive pricing. The whole development is expected to be completed by year 2016.

The St Mary Residences CBD is a joint-venture with the Eastern & Oriental Group. This joint-venture mixed integrated development project comprises 3 towers of 28-storey apartments each, with retail, food and beverage theme outlets, located at the site of the former St Mary's School in the Kuala Lumpur Central Business District. Since its launch in 2009, the project, offering 457 apartment units, has been well received with a take-up rate of over 90% due to its strategic location in the prime CBD-KLCC area, competitive pricing, developers' track record and attractive end-financing package. For the financial year, the joint venture project contributed a profit of RM7.9 million (2014: RM18.5 million) to the Group.

Building Materials					
	2015 RM Million	2014 RM Million			
Revenue	617.6	717.4			
Profit	15.7	14.9			

During the financial year under review, particularly in the first nine months, construction activities continued to grow mainly driven by the residential, non-residential and infrastructural sectors. As our business of trading and distribution of building materials is very much linked to construction activities, the Division registered healthy growth in the sales of building materials.

The implementation of GST had seen a substantial increase in sales in the months preceding the implementation with contractors and developers stocking up before 1 April. Business slowed down considerably post-GST as suppliers, contractors, developers and end-users had to deal with higher costs and cash flow issues under the new tax regime. The market is expected to remain slow and not pick up in the near term unless there is an increase in Government spending.

As for the Division's steel products trading business, this sector performed below expectations due to depressed prices for steel and steel related products during the financial year under review. The situation was caused by huge amounts of imports of cheap steel, particularly from China, which local steel millers could not match in terms of prices. Hence, our trading of raw materials for steel production had dropped substantially during the year. The prospect for this Division would depend largely on the successful implementation of effective measures by the Government to curb the dumping by foreign steel mills.

Moving forward, the construction sector will continue to contribute positively to Malaysia's economic growth with the continuous roll-out of the Government's initiated projects under the Economic Transformation Programme. However, the residential and non-residential sectors are expected to slow down considerably due to stringent bank lending policies and with these sectors currently in an "over built" situation. As the Division's building materials trading business is mainly derived from these two sectors, we will have to widen our market coverage with the aim of maintaining sales revenue in a more competitive environment. Priorities will also be placed on cost and expenses control, extending more value-added services to customers and forging closer relationships with suppliers and trading partners to ensure the Division remains profitable in the challenging environment.

Lubricants, Petroleum And Automotive Products						
	2015 RM Million	2014 RM Million				
Revenue	81.9	74.6				
Profit	12.5	11.3				

Financial year 2015 was a year of unprecedented events. Global oil price movements, the strong US Dollar, implementation of GST in our country and shrinking numbers in vehicle registration have challenged us to review and seek ways to remain competitive in our businesses.

Although the effect of declining base oil price has generally reduced production cost of lubricants, there was simultaneous pressure to adjust downwards corresponding selling prices to meet market expectations. Concurrently, the unfavourable weakening of the Ringgit has impacted significantly on essential raw materials which are substantially import-based.

Amidst the stiff competition faced by the Division, the business units continued to engage ever closer with business partners and recognised their need to also compete and serve their end-users. In this regard, we placed importance on providing support and creating value to their businesses at all times. Our long term assistance in workshop equipment, technical support and product campaigns are all geared towards ensuring that their association with us remains beneficial to both parties.

With smart phones and tablets becoming essential tools in our lives, we are embracing innovative technology and mobile applications in our operations. These nontraditional approaches are effective tools to help us achieve our business objectives. Recently, we pre-launched our own *'Hi-Rev Partners'* Apps on Apple Store and Google Play, specially for our registered business partners. It is our intention that these initiatives bring value to their business operations as well as to ours.

Quality control is a priority in our production lines and we observe strict manufacturing processes and stringent tests to ensure that our finished goods are of the best quality at all times in compliance with the standards and procedures under ISO 9001-2008.

Our lubricant brands, *Hi-Rev, Energy* and *T-Trax* are widely recognised as products of high quality. We are proud that Hi-Rev products are currently recognised and certified as approved lubricants by renowned car-makers such as *PORSCHE, VOLVO* and *DAIMLER*. This recognition is confirmation that our products are formulated to the high specifications demanded for their vehicles operation.

Moving forward, we are vigilant of market trends, both domestic and global and barring unforeseen circumstances, the Division will continue to create value for its stakeholders.

FINANCIAL STATEMENTS



For The Financial Year Ended 30 June 2015

DIRECTORS' REPORT

The Directors of **LION INDUSTRIES CORPORATION BERHAD** hereby submit their report and the audited financial statements of the Group and of the Company for the financial year ended 30 June 2015.

PRINCIPAL ACTIVITIES

The Company's principal activities are investment holding and property development.

The principal activities of the subsidiary companies are disclosed in Note 44 to the financial statements.

There have been no significant changes in the nature of the activities of the Company and of its subsidiary companies during the financial year.

RESULTS OF OPERATIONS

The results of operations of the Group and of the Company for the financial year are as follows:

	The Group RM'000	The Company RM'000
Loss for the year	(287,866)	(24,671)
Loss attributable to: Owners of the Company Non-controlling interests	(254,821) (33,045)	
	(287,866)	

In the opinion of the Directors, the results of operations of the Group and of the Company during the financial year have not been substantially affected by any item, transaction or event of a material and unusual nature other than as disclosed in the financial statements.

DIVIDENDS

No dividend has been paid or declared by the Company since the end of the previous financial year. The Directors also do not recommend any payment of dividend in respect of the current financial year.

RESERVES AND PROVISIONS

There were no material transfers to or from reserves or provisions during the financial year other than those disclosed in the financial statements.

ISSUE OF SHARES AND DEBENTURES

The Company did not issue any new shares or debentures during the financial year.

TREASURY SHARES

During the financial year, the Company repurchased a total of 1,572,400 of its issued ordinary shares from the open market at an average price of RM0.54 per share. The total consideration paid for the repurchase including transaction costs was RM849,769. The repurchase transactions were financed by internally generated funds. The shares repurchased are being held as treasury shares in accordance with Section 67A of the Companies Act, 1965.

As of 30 June 2015, the Company held 2,886,400 treasury shares at a carrying amount of RM2,071,000. Further relevant details are disclosed in Note 29 to the financial statements.

EXECUTIVE SHARE OPTION SCHEME ("ESOS")

An ESOS for the benefit of executive and non-executive Directors of the Company and executive employees of the Group was implemented on 2 February 2011 for a period of five years. The main features of the ESOS are disclosed in Note 28 to the financial statements.

The persons to whom the options have been granted have no right to participate, by virtue of the options, in any share issue of any other company.

During the financial year, the Company granted a total of 13,692,000 options to eligible non-executive Directors of the Company and executive employees of the Group at a subscription price of RM1.00 per share.

The movements in the number of options granted, exercised and lapsed pursuant to the ESOS during the financial year are as follows:

	Subscription		Ν			
Grant date	price per share (RM)	As of 1.7.2014	Granted	Exercised	Lapsed	As of 30.6.2015
4.12.2014 2.1.2015	1.00 1.00	-	13,667,000 25,000	-	(1,447,500)	12,219,500 25,000
		_	13,692,000	_	(1,447,500)	12,244,500

The exercise period for the above options will expire on 2 February 2016.

The Company has been granted an exemption by the Registrar of the Companies Commission of Malaysia from having to disclose the names of eligible employees who have been granted less than 150,000 options. The non-executive Directors and the eligible employees who were granted 150,000 options or more during the financial year are as follows:

	Name of non-executive Directors	Number of options granted at the subscription price of RM1.00 per share
1.	Datuk Seri Utama Raja Nong Chik bin	
	Dato' Raja Zainal Abidin	250,000
2.	Dato' Kamaruddin @ Abas bin Nordin	250,000
3.	Chong Jee Min	250,000
	Name of executive employees	
1.	Pang Fook Fah	175,000
2.	Chen Kwong Fatt	150,000
3.	Lee Whay Keong	150,000
4.	Liew Choon Yick	150,000
5.	Lin Hon Kuen	150,000
6.	Ooi Kim Lai	150,000

OTHER STATUTORY INFORMATION

Before the statements of profit or loss, the statements of comprehensive income and the statements of financial position of the Group and of the Company were made out, the Directors took reasonable steps:

- (a) to ascertain that proper action had been taken in relation to the writing off of bad debts and the making of allowance for doubtful debts, and had satisfied themselves that all known bad debts had been written off and that adequate allowance had been made for doubtful debts; and
- (b) to ensure that any current assets which were unlikely to realise their book values in the ordinary course of business had been written down to their estimated realisable values.

At the date of this report, the Directors are not aware of any circumstances:

- (a) which would render the amount written off for bad debts or the amount of the allowance for doubtful debts in the financial statements of the Group and of the Company inadequate to any substantial extent; or
- (b) which would render the values attributed to current assets in the financial statements of the Group and of the Company misleading; or
- (c) which have arisen which would render adherence to the existing method of valuation of assets or liabilities of the Group and of the Company misleading or inappropriate; or
- (d) not otherwise dealt with in this report or financial statements which would render any amount stated in the financial statements of the Group and of the Company misleading.

At the date of this report, there does not exist:

- (a) any charge on the assets of the Group and of the Company which has arisen since the end of the financial year which secures the liability of any other person; or
- (b) any contingent liability of the Group and of the Company which has arisen since the end of the financial year.

No contingent or other liability has become enforceable or is likely to become enforceable within the period of twelve months after the end of the financial year which, in the opinion of the Directors, will or may substantially affect the ability of the Group and of the Company to meet their obligations as and when they fall due except as disclosed in Note 40 to the financial statements.

In the opinion of the Directors, no item, transaction or event of a material and unusual nature has arisen in the interval between the end of the financial year and the date of this report which is likely to affect substantially the results of operations of the Group and of the Company for the financial year in which this report is made.

DIRECTORS

The following Directors served on the Board of the Company since the date of the last report:

Datuk Seri Utama Raja Nong Chik bin Dato' Raja Zainal Abidin Tan Sri Cheng Yong Kim Dato' Kamaruddin @ Abas bin Nordin Chong Jee Min Cheng Yong Liang (retired on 4.12.2014) Heah Sieu Lay (resigned with effect from 27.1.2015)

In accordance with Article 98 of the Company's Articles of Association, Y. M. Datuk Seri Utama Raja Nong Chik bin Dato' Raja Zainal Abidin retires by rotation at the forthcoming Annual General Meeting and being eligible, offers himself for re-election.

Pursuant to Section 129(6) of the Companies Act, 1965, Y. Bhg. Dato' Kamaruddin @ Abas bin Nordin retires and offers himself for re-appointment as Director of the Company to hold office until the next Annual General Meeting.

Mr Chong Jee Min who has served on the Board as an independent non-executive Director for more than nine years, retires at the forthcoming Annual General Meeting and the Company shall seek shareholders' approval for his retention as an independent non-executive Director.

DIRECTORS' INTERESTS

The shareholdings in the Company of those who were Directors at the end of the financial year are as follows:

	Number of ordinary shares of RM1.00 each				
	As of		As of		
	1.7.2014	Additions	Disposals	30.6.2015	
Direct interest					
Tan Sri Cheng Yong Kim	9,253,289	_	_	9,253,289	
Dato' Kamaruddin @ Abas bin Nordin	28,000	100,000	_	128,000	
Indirect interest					
Tan Sri Cheng Yong Kim	113,681,140	_	_	113,681,140	

In addition, the following Directors are deemed to have interests in shares in the Company by virtue of the options granted to them pursuant to the ESOS of the Company:

	Number of options				
	As of 1.7.2014	Granted	Exercised	As of 30.6.2015	
Datuk Seri Utama Raja Nong Chik bin Dato' Raja Zainal Abidin Dato' Kamaruddin @ Abas bin Nordin Chong Jee Min	- - -	250,000 250,000 250,000	- - -	250,000 250,000 250,000	

The shareholdings in the related corporations of those who were Directors at the end of the financial year are as follows:

	Nominal				
	value per ordinary share	As of 1.7.2014	Additions	Disposals	As of 30.6.2015
Tan Sri Cheng Yong Kim					
Direct interest					
Lion Forest Industries Berhad	RM1.00	130	-	-	130
Indirect interest					
Angkasa Amsteel Pte Ltd	*	23,035,999	_	_	23,035,999
Holdsworth Investment Pte Ltd	*	4,500,000	-	-	4,500,000
Inspirasi Elit Sdn Bhd	RM1.00	212,500	-	_	212,500
Lion AMB Holdings Pte Ltd	*	31,750,100	-	-	31,750,100
Lion AMB Resources Berhad	RM1.00	300,789,489	4,001,382	_	304,790,871
Lion Forest Industries Berhad	RM1.00	171,965,416	-	(3,004,462)	168,960,954
Lion Rubber Industries Pte Ltd	*	10,000,000	-	-	10,000,000
LLB Enterprise Sdn Bhd	RM1.00	690,000	-	-	690,000
Marvenel Sdn Bhd	RM1.00	70	-	-	70
Ototek Sdn Bhd	RM1.00	1,050,000	-	-	1,050,000
Posim EMS Sdn Bhd	RM1.00	800,000	-	-	800,000
P.T. Lion Intimung Malinau	USD1.00	4,750,000	-	-	4,750,000
Soga Sdn Bhd	RM1.00	4,525,322	-	_	4,525,322
Steelcorp Sdn Bhd	RM1.00	99,750	-	_	99,750
Zhongsin Biotech Pte Ltd	*	1,000,000	-	_	1,000,000

Investments in the People's Republic of China	Currency	As of 1.7.2014	Additions	Disposals	As of 30.6.2015
Tan Sri Cheng Yong Kim					
Indirect interest Tianjin Baden Real Estate Development Co Ltd					
(In liquidation - voluntary)	USD	5,000,000	_	-	5,000,000
Tianjin Hua Shi Auto Meter Co Ltd (In liquidation - voluntary)	USD	10,878,944	_	_	10,878,944

* Shares in companies incorporated in Singapore do not have a par value.

Other than as disclosed above, none of the other Directors in office at the end of the financial year had any interests in shares in the Company or its related corporations during and at the end of the financial year.

DIRECTORS' BENEFITS

Since the end of the previous financial year, none of the Directors of the Company has received or become entitled to receive any benefit (other than the benefit included in the aggregate amount of emoluments received or due and receivable by the Directors as disclosed in the financial statements) by reason of a contract made by the Company or a related corporation with the Director or with a firm of which the Director is a member, or with a company in which the Director has a substantial financial interest save and except for any benefit which may be deemed to have arisen by virtue of the balances and transactions between the Company and its related companies and certain companies in which certain Directors of the Company and/or its subsidiary companies have interests as disclosed in Note 38 to the financial statements.

During and at the end of the financial year, no arrangement subsisted to which the Company was a party whereby Directors of the Company might acquire benefits by means of the acquisition of shares in, or debentures of, the Company or any other body corporate except for the share options granted pursuant to the Company's ESOS as disclosed under Directors' Interests.

AUDITORS

The auditors, Messrs Deloitte, have indicated their willingness to continue in office.

Signed on behalf of the Board in accordance with a resolution of the Directors,

TAN SRI CHENG YONG KIM

DATO' KAMARUDDIN @ ABAS BIN NORDIN

Kuala Lumpur 22 September 2015

INDEPENDENT AUDITORS' REPORT TO THE MEMBERS OF LION INDUSTRIES CORPORATION BERHAD

Report on the Financial Statements

We have audited the financial statements of **LION INDUSTRIES CORPORATION BERHAD**, which comprise the statements of financial position of the Group and of the Company as of 30 June 2015, and the statements of profit or loss, statements of comprehensive income, statements of changes in equity and statements of cash flows of the Group and of the Company for the year then ended, and a summary of significant accounting policies and other explanatory information, as set out on pages 49 to 155.

Directors' Responsibility for the Financial Statements

The Directors of the Company are responsible for the preparation of these financial statements so as to give a true and fair view in accordance with Financial Reporting Standards and the requirements of the Companies Act, 1965 in Malaysia. The Directors are also responsible for such internal control as the Directors determine is necessary to enable the preparation of financial statements that are free from material misstatement, whether due to fraud or error.

Auditors' Responsibility

Our responsibility is to express an opinion on these financial statements based on our audit. We conducted our audit in accordance with approved standards on auditing in Malaysia. Those standards require that we comply with ethical requirements and plan and perform the audit to obtain reasonable assurance whether the financial statements are free from material misstatement.

An audit involves performing procedures to obtain audit evidence about the amounts and disclosures in the financial statements. The procedures selected depend on the auditors' judgement, including the assessment of the risks of material misstatement of the financial statements, whether due to fraud or error. In making those risk assessments, the auditors consider internal control relevant to the entity's preparation of the financial statements that give a true and fair view in order to design audit procedures that are appropriate in the circumstances, but not for the purpose of expressing an opinion on the effectiveness of the entity's internal control. An audit also includes evaluating the appropriateness of accounting policies used and the reasonableness of accounting estimates made by the Directors, as well as evaluating the overall presentation of the financial statements.

We believe that the audit evidence that we have obtained is sufficient and appropriate to provide a basis for our audit opinion.

Opinion

In our opinion, the financial statements give a true and fair view of the financial position of the Group and of the Company as of 30 June 2015 and of their financial performance and cash flows for the year then ended in accordance with Financial Reporting Standards and the requirements of the Companies Act, 1965 in Malaysia.

Emphasis of Matter

Without qualifying our opinion:

(a) We draw attention to Note 4(ii)(d) to the financial statements, which discloses that the Group has a significant concentration of credit risk in the form of debts due from related parties, namely Megasteel Sdn Bhd ("Megasteel"), Lion DRI Sdn Bhd ("Lion DRI") and Graimpi Sdn Bhd ("Graimpi"), constituting approximately 64% (RM532.02 million) of total receivables balance as of 30 June 2015, where the ability of Lion DRI and Graimpi to generate sufficient cash flows to repay their debts to the Group is highly dependent upon the performance of Megasteel. The Directors of the Company believe that Megasteel will make its best efforts to execute the action plans as disclosed in Note 4(ii)(d) so that it will be able to continue in operational existence for the foreseeable future and be able to generate the required cash flows to meet its obligations as and when they fall due. In the event that Megasteel is unable to continue in operational existence for the foreseeable future, there is an uncertainty that the debts due from these related parties will be recovered in full.

(b) We draw attention to Note 4(ii)(f) to the financial statements, which discloses that as of 30 June 2015, the steel making plant of a subsidiary company located at Banting with a carrying amount of RM331,120,000, net of accumulated impairment loss of RM49,486,000, has temporarily stopped production during the financial year. Following this, the Directors of the Company make an assessment of impairment loss for the plant. In making this assessment, the Directors have taken into consideration the action plans currently being pursued is expected to benefit the said subsidiary in terms of cost reduction and operational efficiency. In the event that the action plans that currently being pursued are not effectively implemented, the carrying amount of the said plant may need to be further impaired.

Report on Other Legal and Regulatory Requirements

In accordance with the requirements of the Companies Act, 1965 in Malaysia, we also report that:

- (a) in our opinion, the accounting and other records and the registers required by the Act to be kept by the Company and by the subsidiary companies of which we have acted as auditors have been properly kept in accordance with the provisions of the Act;
- (b) we have considered the accounts and the auditors' reports of the subsidiary companies of which we have not acted as auditors, as indicated in Note 44 to the financial statements, being accounts that have been included in the financial statements of the Group;
- (c) we are satisfied that the accounts of the subsidiary companies that have been consolidated with the Company's financial statements are in form and content appropriate and proper for the purposes of the preparation of the financial statements of the Group and we have received satisfactory information and explanations as required by us for those purposes; and
- (d) the auditor's reports on the accounts of the subsidiary companies did not contain any qualification or any adverse comment made under Section 174(3) of the Act.

Other Reporting Responsibilities

The supplementary information set out on page 156 is disclosed to meet the requirement of Bursa Malaysia Securities Berhad and is not part of the financial statements. The Directors are responsible for the preparation of the supplementary information in accordance with Guidance on Special Matter No. 1 "Determination of Realised and Unrealised Profits or Losses in the Context of Disclosures Pursuant to Bursa Malaysia Securities Berhad Listing Requirements" as issued by the Malaysian Institute of Accountants ("MIA Guidance") and the directive of Bursa Malaysia Securities Berhad. In our opinion, the supplementary information is prepared, in all material respects, in accordance with the MIA Guidance and the directive of Bursa Malaysia Securities Berhad.

Other Matter

This report is made solely to the members of the Company, as a body, in accordance with Section 174 of the Companies Act, 1965 in Malaysia and for no other purpose. We do not assume responsibility towards any other person for the contents of this report.

DELOITTE AF 0080 Chartered Accountants

SITI HAJAR BINTI OSMAN Partner - 3061/04/17 (J) Chartered Accountant

22 September 2015

STATEMENTS OF PROFIT OR LOSS

FOR THE YEAR ENDED 30 JUNE 2015

	The		Group	The Co	The Company	
	Note	2015 RM'000	2014 RM'000	2015 RM'000	2014 RM'000	
Revenue	5	2,782,413	4,482,351	3,011	5,129	
Other income		51,468	32,769	3,129	451	
Net change in inventories		29,309	(188,312)	· _	_	
Raw materials and						
consumables used		(1,939,719)	(3,168,519)	-	-	
Purchase of trading merchandise		(622,354)	(703,758)	-	-	
Land held for property						
development costs	15(a)	(92)	-	(92)	_	
Property development costs	15(b)	(34,046)	(20,715)	_	_	
Staff costs	6	(148,304)	(169,128)	(7,131)	(7,682)	
Directors' remuneration	7	(1,315)	(1,225)	(1,315)	(1,225)	
Depreciation of property,						
plant and equipment	12	(114,351)	(115,119)	(492)	(545)	
Amortisation of prepaid						
land lease payments	14	(1,836)	(1,838)	-	_	
Other expenses		(135,497)	(195,817)	(16,820)	(2,722)	
Investment income	8	19,407	41,664	7,439	4,004	
Finance costs	9	(50,754)	(69,225)	(12,222)	(10,850)	
Loss from operations	6	(165,671)	(76,872)	(24,493)	(13,440)	
Share in results of:						
Associated companies	17	(37,845)	26,037	_	_	
Joint venture	18	7,921	18,524	_	_	
Impairment losses on:						
Property, plant and equipment	12	-	(33,891)	_	_	
Quoted and unquoted investments	19	(7,998)	(69,941)	(185)	(4,616)	
Amount owing by subsidiary						
companies	25	-	_	-	(32,685)	
Trade and other receivables	24	(5,260)	(444,643)	_	_	
Settlement arising from litigation claim						
against a former subsidiary company	34	(70,000)	_	-	-	
Loss before tax		(278,853)	(580,786)	(24,678)	(50,741)	
Tax (expense)/credit	10	(9,013)	2,400	7	(540)	
Loss for the year		(287,866)	(578,386)	(24,671)	(51,281)	

	The Group
20	5 2014
RM'00	00 RM'000
Loss attributable to:	
Owners of the Company (254,82	, .
Non-controlling interests (33,04	(72,440)
(287,8)	(578,386)
	The Group
Note 20	5 2014
Loss per ordinary share attributable to owners of the Company (sen):	
Basic and diluted 11 (35.6	(70.56)

The accompanying Notes form an integral part of the Financial Statements.

STATEMENTS OF COMPREHENSIVE INCOME

FOR THE YEAR ENDED 30 JUNE 2014

	The	Group	The Co	mpany
	2015 RM′000	2014 RM'000	2015 RM′000	2014 RM'000
Loss for the year	(287,866)	(578,386)	(24,671)	(51,281)
Other comprehensive income/(loss)				
Items that may be reclassified subsequently to profit or loss Exchange differences on translation of foreign operations Share of other comprehensive loss of an associated company	15,112	1,106	-	-
Net gain on fair value changes on available-for-sale financial assets	(35,019) 18,073	4,543	- 196	5
Other comprehensive income/(loss) for the year, net of tax	(1,834)	5,649	196	5
Total comprehensive loss for the year	(289,700)	(572,737)	(24,475)	(51,276)

	The	Group
	2015	2014
	RM′000	RM'000
Loss attributable to:		
Owners of the Company	(264,248)	(500,660)
Non-controlling interests	(25,452)	(72,077)
	(289,700)	(572,737)

The accompanying Notes form an integral part of the Financial Statements.

STATEMENTS OF FINANCIAL POSITION

AS OF 30 JUNE 2015

		The	Group	The C	Company
	Note	2015	2014	2015	2014
		RM′000	RM'000	RM'000	RM'000
ASSETS					
Non-Current Assets					
Property, plant and equipment	12	1,079,980	1,169,134	2,079	2,079
Investment properties	13	2,165	4,244	-	_
Prepaid land lease payments	14	46,039	47,875	-	-
Land held for property development	15(a)	33,121	34,306	26	113
Investment in subsidiary companies	16	-	_	190,545	190,545
Investment in associated companies	17	806,916	874,085	102,448	105,421
Investment in joint venture	18	9,575	56,974	_	_
Long-term investments	19	19,827	20,996	3,924	701
Trade receivables	24(a)	341,800	304,845	-	-
Other receivables	24(b)	190,219	181,427	-	-
Deferred tax assets	20	106,138	105,986	-	-
Goodwill	21	130,443	130,443		
Total Non-Current Assets		2,766,223	2,930,315	299,022	298,859
Current Assets					
Property development costs	15(b)	54,515	58,893	-	_
Inventories	22	607,529	817,855	43	43
Short-term investments	23	-	3,795	-	2,087
Trade receivables	24(a)	206,724	321,344	349	-
Other receivables, deposits					
and prepayments	24(b)	269,965	271,044	14,108	18,944
Accrued billings for property					
development projects		1,428	547	-	-
Amount owing by		22	10 751		
associated companies	25(b)	22	10,751	-	-
Amount owing by joint venture	18	1,579	1,485	-	-
Amount owing by	25(a)			1 007 441	1 0 40 7 6 9
subsidiary companies	25(a)		462.274	1,086,441	1,049,768
Deposits, cash and bank balances	26	347,015	462,374	7,389	10,166
		1,488,777	1,948,088	1,108,330	1,081,008
Assets classified as held for sale	27	3,388	-	-	-
Total Current Assets		1,492,165	1,948,088	1,108,330	1,081,008
Total Assets		4,258,388	4,878,403	1,407,352	1,379,867
			-		

	Note	The 2015 RM′000	e Group 2014 RM'000	The C 2015 RM'000	Company 2014 RM'000
EQUITY AND LIABILITIES					
Capital and Reserves					
Share capital Reserves	28 29	717,909 1,662,939	717,909 1,926,759	717,909 338,815	717,909 363,866
Equity attributable to					
owners of the Company Non-controlling interests	16	2,380,848 286,909	2,644,668 315,265	1,056,724 -	1,081,775 -
Total Equity		2,667,757	2,959,933	1,056,724	1,081,775
Non-Current and Deferred Liabilities					
Long-term borrowings	30	121,870	183,275	_	_
Finance lease payables	31	28,335	89,782	_	_
Hire-purchase obligations	32	2,096	2,824	126	185
Deferred tax liabilities	20	22,991	25,127		_
Total Non-Current and Deferred Liabilities		175 202	201 009	126	185
Deletted Liabilities		175,292	301,008	120	
Current Liabilities					
Trade payables	33(a)	649,652	604,271	166	166
Other payables, deposits					
and accrued expenses	33(b)	342,842	534,559	1,176	1,593
Provisions	34	_	15,000	-	-
Advance billings of property development projects		13,864	24,806	-	_
Amount owing to	2E(a)			192 (57	155 724
subsidiary companies Finance lease payables	25(a) 31	- 61,447	16,556	183,657	155,734
Hire-purchase obligations	32	857	896	- 81	99
Short-term borrowings	35	326,066	389,161	165,422	140,315
Tax liabilities		20,611	32,213	_	_
Total Current Liabilities		1,415,339	1,617,462	350,502	297,907
Total Liabilities		1,590,631	1,918,470	350,628	298,092
Total Equity and Liabilities		4,258,388	4,878,403	1,407,352	1,379,867

The accompanying Notes form an integral part of the Financial Statements.

STATEMENTS OF CHANGES IN EQUITY

FOR THE YEAR ENDED 30 JUNE 2015

The Group			ļ		- Non-distributable reserves	ıtable reser		Î	Distributable	Attributable		
	Note	Share capital RM'000	Share premium RM'000	Treasury shares RM'000	Translation adjustment reserve RM'000	Capital reserve RM'000	Equity compensation reserve RM'000	Fair value reserve RM′000	reserve – Retained earnings RM'000	to owners of the Company RM'000	Non- controlling interests RM'000	Total equity RM'000
As of 1 July 2013		717,909	532,627	(494)	5,188	13,357	I	(4,357)	1,888,978	3,153,208	388,309	3,541,517
Loss for the year	L	I	I	I	I	I	I	I	(505,946)	(505,946)	(72,440)	(578,386)
Other comprehensive income		I	I	I	743	I	I	4,543	I	5,286	363	5,649
Total comprehensive												
income/(loss) tor the year		I	I	ļ	743	I	I	4,543	(505, 946)	(500,660)	(72,077)	(572, 737)
Purchase of treasury shares Acmisition of	29	I	I	(727)	Ι	Ι	I	I	I	(727)	I	(727)
non-controlling interests		Ι	I	Ι	Ι	Ι	Ι	I	17	17	(25)	(8)
Dividend paid	36	I	I	I	I	I	I	I	(7,170)	(7,170)	I	(7,170)
subsidiary companies	16	I	Ι	Ι	I	I	I	I	I	I	(942)	(942)
As of 30 June 2014	. "	717,909	532,627	(1,221)	5,931	13,357	I	186	1,375,879	2,644,668	315,265	2,959,933
	-											

The Group			↓ ▼		Non-distributable reserves	table resen	/es		Distributable	Attributable		
	Note	Share capital	Share premium	Treasury shares	Translation adjustment reserve	Capital reserve	comp	Fair value reserve	reserve – Retained earnings	to owners of the Company	Non- controlling interests	Total equity
		RM'000	RM'000	RM'000	RM'000	RM'000	RM'000	RM'000	RM'000	RM'000	RM'000	RM'000
As of 1 July 2014		717,909	532,627	(1,221)	5,931	13,357	I	186	1,375,879	2,644,668	315,265	2,959,933
Loss for the year Other commentancive		I	I	I	I	I	I	I	(254,821)	(254,821)	(33,045)	(287,866)
income/(loss)]	I	I	I	7,540	(35,019)	I	18,073	(21)	(9,427)	7,593	(1,834)
Total comprehensive												
income/(loss) for the year		I	I	I	7,540	(35,019)	I	18,073	(254,842)	(264,248)	(25,452)	(289,700)
Share-based payments		I	I	I	I	I	274	I	I	274	I	274
Purchase of treasury shares	29	I	I	(850)	I	I	I	I	I	(850)	I	(850)
non-controlling interests	I	I	ľ	I	I	I	I	I	1,004	1,004	(2,904)	(1,900)
As of 30 June 2015	I	717,909	532,627	(2,071)	13,471	(21,662)	274	18,259	1,122,041	2,380,848	286,909	2,667,757
	•											

The Company			V	Non	Non-distributable reserves -	e reserves	Î		
	Note	Share capital RM'000	Share premium RM'000	Treasury shares RM'000	Fair value reserve RM′000	Equity compensation reserve RM'000	Capital reserve RM'000	Accumulated losses RM'000	Total equity RM′000
As of 1 July 2013		717,909	532,627	(494)	18	I	5,145	(114,257)	1,140,948
Loss for the year Other comprehensive income		1 1	1 1	1 1	ΙIJ	1 1	1 1	(51,281)	(51,281) 5
Total comprehensive income/(loss) for the year Purchase of treasury shares Dividend paid	29 36	1 1 1	1 1 1	(727) 	L I D		1 1 1	(51,281) - (7,170)	(51,276) (727) (7,170)
As of 30 June 2014		717,909	532,627	(1,221)	23	1	5,145	(172,708)	1,081,775
As of 1 July 2014		717,909	532,627	(1,221)	23	I	5,145	(172,708)	1,081,775
Loss for the year Other comprehensive income		1 1	1 1	1 1	_ 196	1 1	1 1	(24,671) _	(24,671) 196
Total comprehensive income/(loss) for the year Purchase of treasury shares Share-based payments	ss) 29	1 1 1	111	- (850) -	196 - -	274	1 1 1	(24,671) 	(24,475) (850) 274
As of 30 June 2015		717,909	532,627	(2,071)	219	274	5,145	(197,379)	1,056,724

The accompanying Notes form an integral part of the Financial Statements

STATEMENTS OF CASH FLOWS

FOR THE YEAR ENDED 30 JUNE 2015

The Group	2015 RM'000	2014 RM'000
CASH FLOWS FROM/(USED IN) OPERATING ACTIVITIES		
Loss for the year	(287,866)	(578,386)
Adjustments for:		
Depreciation of property, plant and equipment	114,351	115,119
Inventories written down	75,371	10,264
Settlements arising from litigation claim against a former		
subsidiary company	70,000	_
Finance costs	50,754	69,225
Allowance for obsolescence of inventories	13,256	1,306
Unrealised loss/(gain) on foreign exchange	10,120	(2,099)
Tax expense/(credit) recognised in profit or loss	9,013	(2,400)
Impairment loss on:		
Associated companies	12,655	_
Long-term investments	7,998	69,941
Trade and other receivables	5,260	444,643
Property, plant and equipment	_	33,891
Amortisation of prepaid land lease payments	1,836	1,838
Property, plant and equipment written off	382	116
Share-based payments	274	-
Share in results of:		
Associated companies	37,845	(26,037)
Joint venture	(7,921)	(18,524)
Interest income	(19,910)	(42,336)
Impairment losses no longer required for:		(0.0.2)
Trade and other receivables	(5,005)	(983)
Long-term investments	(2,457)	(39)
Allowance no longer required for obsolescence of inventories	(2,758)	(157)
(Gain)/Loss on disposal of:	(1 341)	(EQ4)
Property, plant and equipment	(1,241)	(584)
Quoted investments	(24) 837	_
Unquoted investments Fair value adjustments on investment properties		(472)
Fair value adjustments on investment properties	(378)	(472)
Operating Profit Before Working Capital Changes	82,392	74,326
Movements in working capital:		
(Increase)/Decrease in:		
Inventories	124,457	214,307
Trade and other receivables, deposits and prepayments	126,593	(97,505)
Amount owing by associated companies	10,729	(5,353)
Property development costs	5,757	1,000
Amount owing by joint venture	(94)	66
Decrease in trade and other payables, deposits and accrued expenses	(201,880)	(54,350)
Cash Generated From Operations	147,954	132,491
Tax paid	(25,694)	(15,086)
Net Cash From Operating Activities	122,260	117,405

(Forward)

The Group	Note	2015 RM'000	2014 RM'000
CASH FLOWS FROM/(USED IN) INVESTING ACTIVITIES			
Dividends received from: Associated companies Joint venture Interest received Proceeds from disposal/redemption of investments		4,054 55,320 14,928 3,043	6,371 49,788 15,786 4,622
Proceeds from disposal of: Property, plant and equipment Assets classified as held for sale Additions to:		5,583 -	3,998 470
Property, plant and equipment (Note) Quoted investments		(28,840) (1,374)	(66,415)
Associated companies Acquisition of non-controlling interests Increase in land held for property development		- (1,900) 57	(1,600) (8) (83)
Net Cash From Investing Activities		50,871	12,929
CASH FLOWS FROM/(USED IN) FINANCING ACTIVITIES Decrease/(Increase) in cash and cash equivalents - restricted Proceeds from borrowings Repayment of:		140,400 75,956	(3,885) 182,128
Long-term borrowings Short-term borrowings Finance lease liabilities Hire-purchase obligations Interest and profit element paid		(60,000) (151,576) (16,556) (895) (51,005)	(328,654) (15,070) (2,928) (69,225)
Settlement arising from litigation claim against a former subsidiary company Purchase of treasury shares Dividend paid to equity holders of the Company Dividend paid to non-controlling interests of the Group		(85,000) (850) _ 	(727) (7,170) (942)
Net Cash Used In Financing Activities		(149,526)	(246,473)
NET INCREASE/(DECREASE) IN CASH AND CASH EQUIVALENTS Effect of foreign exchange differences		23,605 529	(116,139)
CASH AND CASH EQUIVALENTS AT BEGINNING OF YEAR		269,481	385,620
CASH AND CASH EQUIVALENTS AT END OF YEAR	37	293,615	269,481
Note: Purchase of property, plant and equipment is financed through:			
		2015 RM'000	2014 RM′000
Cash Hire-purchase		28,840 128	66,415 2,406
		28,968	68,821

(Forward)

The Company	2015 RM'000	2014 RM'000
CASH FLOWS FROM/(USED IN) OPERATING ACTIVITIES		
Loss for the year	(24,671)	(51,281)
Adjustments for:		
Finance costs	12,222	10,850
Unrealised loss/(gain) on foreign exchange	11,131	(17)
Loss on disposal of unquoted investment	837	_
Depreciation of property, plant and equipment	492	545
Share-based payments	274	_
Impairment losses on quoted and unquoted investments	185	4,616
Property, plant and equipment written off	1	15
Interest income	(7,521)	(4,079)
Dividend income	(2,624)	(5,129)
Impairment losses on amount owing by subsidiary companies no		
longer required	(1,811)	_
Gain on disposal of quoted investments	(22)	-
Tax (credit)/expense recognised in profit or loss	(7)	540
Impairment loss on amount owing by subsidiary companies	-	32,685
Gain on disposal of property, plant and equipment		(48)
Operating Loss Before Working Capital Changes	(11,514)	(11,303)
Movements in working capital:		
Decrease in:		
Trade and other receivables, deposits and prepayments	7,768	4,110
Land held for development	87	_
Decrease in trade and other payables, deposits and accrued expenses	(417)	(462)
Cash Used In Operations	(4,076)	(7,655)
Tax refunded	90	3,086
Net Cash Used In Operating Activities	(3,986)	(4,569)

The Company	Note	2015 RM′000	2014 RM'000
CASH FLOWS FROM/(USED IN) INVESTING ACTIVITIES			
Proceeds from disposal/redemption of investments		483	1,076
Interest income received		322	283
Dividends received		_	4,903
Increase in amount owing by subsidiary companies		(848)	(45,839)
Purchase of property, plant and equipment		(493)	(476)
Proceeds from disposal of property, plant and equipment		_	135
Net Cash Used In Investing Activities		(536)	(39,918)
CASH FLOWS FROM/(USED IN) FINANCING ACTIVITIES			
Proceeds from borrowings		75,956	18,496
Repayment of:			
Borrowings		(61,430)	_
Hire-purchase obligations		(77)	(164)
Finance costs paid		(12,222)	(10,850)
Purchase of treasury shares		(850)	(727)
(Increase)/Decrease in cash and cash equivalents - restricted		(80)	43
Increase in amount owing to subsidiary companies		-	37,660
Dividend paid to owners of the Company			(7,170)
Net Cash From Financing Activities		1,297	37,288
NET DECREASE IN CASH AND CASH EQUIVALENTS		(3,225)	(7,199)
CASH AND CASH EQUIVALENTS AT BEGINNING OF YEAR		3,271	10,470
CASH AND CASH EQUIVALENTS AT END OF YEAR	37	46	3,271

The accompanying Notes form an integral part of the Financial Statements.

NOTES TO THE FINANCIAL STATEMENTS

FOR THE YEAR ENDED 30 JUNE 2015

1. GENERAL INFORMATION

The Company is a public limited liability company, incorporated and domiciled in Malaysia, and listed on the Main Market of Bursa Malaysia Securities Berhad.

The Company's principal activities are investment holding and property development.

The principal activities of the subsidiary companies are disclosed in Note 44.

There have been no significant changes in the nature of the activities of the Company and of its subsidiary companies during the financial year.

The Registered Office of the Company is located at Level 14, Lion Office Tower, No. 1 Jalan Nagasari, 50200 Kuala Lumpur.

The principal place of business of the Company is located at Level 2-5, Lion Office Tower, No. 1 Jalan Nagasari, 50200 Kuala Lumpur.

The financial statements of the Group and of the Company have been authorised by the Board of Directors for issuance on 22 September 2015.

2. BASIS OF PREPARATION OF THE FINANCIAL STATEMENTS

The financial statements of the Group and of the Company have been prepared in accordance with Financial Reporting Standards ("FRS") and the provisions of the Companies Act, 1965 in Malaysia.

Malaysian Financial Reporting Standards

On 19 November 2011, the Malaysian Accounting Standards Board ("MASB") issued a new MASB approved accounting framework, the Malaysian Financial Reporting Standards Framework (MFRS Framework), a fully-IFRS compliant framework. Entities other than private entities shall apply the MFRS Framework for annual periods beginning on or after 1 January 2012, with the exception of Transitioning Entities ("TEs").

Transitioning Entities, being entities within the scope of MFRS 141 *Agriculture* and/or IC Interpretation 15: *Agreements for the Construction of Real Estate*, including its parents, significant investors and venturers were allowed to defer the adoption of the MFRS Framework until such time as mandated by the MASB. On 2 September 2014, with the issuance of MFRS 15 *Revenue from Contracts with Customers* and Amendments to MFRS 116 and MFRS 141 *Agriculture: Bearer Plants*, the MASB announced that Transitioning Entities which have chosen to continue with the FRS Framework is now required to adopt the MFRS Framework latest by 1 January 2017.

On 8 September 2015, the MASB confirmed that the effective date of MFRS 15 will be deferred to annual periods beginning on or after 1 January 2018. However, early application of MFRS 15 is still permitted.

The Group falls within the scope of definition of TEs and has availed itself of this transitional arrangement and will continue to apply FRSs in the preparation of its financial statements. Accordingly, the Group will be required to apply MFRS 1 *First-time adoption of Malaysian Financial Reporting Standards* in its financial statements for the financial year ending 30 June 2019, being the first set of financial statements prepared in accordance with new MFRS Framework.

The Group is currently assessing the impact of adoption of MFRS 1, including identification of the differences in existing accounting policies as compared to the new MFRSs and the use of optional exemptions as provided for in MFRS 1. At the date of authorisation for issue of these financial statements, accounting policy decisions or elections have not been finalised. Thus, the impact of adopting the new MFRS Framework on the Group's first set of financial statements prepared in accordance with the MFRS Framework cannot be determined and estimated reliably until the process is complete.

2. BASIS OF PREPARATION OF THE FINANCIAL STATEMENTS (continued)

Adoption of New Financial Reporting Standards

In the current financial year, the Group and the Company adopted all the new and revised Standards and Issues Committee Interpretations ("IC Interpretation") issued by the MASB that are effective for annual periods beginning on or after 1 July 2014:

Amendments to FRS 10, FRS 12 and FRS 127	Consolidated Financial Statements, Disclosure of Interests in Other Entities and Separate Financial Statements – Investment Entities	
Amendments to FRS 119	Defined Benefits Plans (Amendments relating to Employee Contributions)	
Amendments to FRS 132	Financial Instruments: Presentation - Offsetting Financial Assets and Financial Liabilities	
Amendments to FRS 136	Impairment of Assets - Recoverable Amount Disclosures for Non-Financial Assets	
Amendments to FRS 139	Financial Instruments - Novation of Derivatives and Continuation of Hedge Accounting	
IC Interpretation 21	Levies	
Annual Improvements to FRSs 2010 – 2012 Cycle		
Annual Improvements to FRSs 2011 – 2013 Cycle		

The adoption of these new and revised FRSs did not result in significant changes in the accounting policies of the Group and of the Company and has no significant effect on the financial performance or position of the Group and of the Company.

Standards in issue but not yet effective

At the date of authorisation for issue of these financial statements, the new and revised Standards which were in issue but not yet effective and not early adopted by the Group and the Company are as listed below:

FRS 9	Financial Instruments (Hedge Accountting and amendments to FRS 9, FRS 7 and FRS 139) ²
FRS 9	Financial Instruments (IFRS 9 as issued by IASB in July 2014) ²
FRS 14	Regulatory Deferral Accounts ¹
Amendments to FRS 9 and FRS 7	Mandatory Effective Date of FRS 9 (IFRS 9 issued by IASB in November 2009 and October 2010 respectively) and Transition Disclosures ³
Amendments to FRS 10, FRS 12 and FRS 128	Investment Entities: Applying the Consolidation Exception ¹
Amendments to FRS 10 and FRS 128	Sales or Contribution of Assets between an Investor and its Associate or Joint Venture ¹
Amendments to FRS 11	Accounting for Acquisitions of Interests in Joint Operations ¹
Amendments to FRS 101	Disclosure Initiative ¹
Amendments to FRS 116 and FRS 138	Clarification of Acceptable Methods of Depreciation and Amortisation ¹
Amendments to FRS 127	Equity Method in Separate Financial Statements ¹

Annual Improvements to FRSs 2012-2014 Cycle¹

- ¹ Effective for annual periods beginning on or after 1 January 2016, with earlier application permitted.
- ² Effective for annual periods beginning on or after 1 January 2018, with earlier application permitted.
- ³ Issued by MASB in March 2012 with an immediate effective date upon issuance. The amendments defer the mandatory effective date of FRS 9 (IFRS 9 issued by IASB in November 2009 and October 2010) from 1 January 2013 to 1 January 2015 and modified the relief from restating comparative periods and the associated disclosures in FRS 7. The aforementioned date was removed with the issuance of FRS 9 Financial Instruments (Hedge Accounting and amendments to FRS 9, FRS 7 and FRS 139).

The Directors anticipate that the abovementioned Standards will be adopted in the annual financial statements of the Group and of the Company when they become effective and that the adoption of these Standards will have no material impact on the financial statements of the Group and of the Company in the period of initial application.

3. SIGNIFICANT ACCOUNTING POLICIES

Basis of Accounting

The financial statements of the Group and of the Company have been prepared under the historical cost convention except as disclosed in this summary of significant accounting policies. Historical cost is generally based on the fair value of the consideration given in exchange for assets.

Fair value is the price that would be received to sell an asset or paid to transfer a liability in an orderly transaction between market participants at the measurement date, regardless of whether that price is directly observable or estimated using another valuation technique. In estimating the fair value of an asset or a liability, the Group takes into account the characteristics of the asset or liability if market participants would take those characteristics into account when pricing the asset or liability at the measurement date. Fair value for measurement and/or disclosure purposes in these consolidated financial statements is determined on such a basis, except for share-based payment transactions that are within the scope of FRS 2, leasing transactions that are within the scope of FRS 117 and measurements that have some similarities to fair value but are not fair value, such as net realisable value in FRS 102 or value-in-use in FRS 136.

In addition, for financial reporting purposes, fair value measurements are categorised into Level 1, 2 or 3 based on the degree to which the inputs to the fair value measurements are observable and the significance of the inputs to the fair value measurement in its entirety, which are described as follows:

- Level 1 inputs are quoted prices (unadjusted) in active markets for identical assets or liabilities that the entity can access at the measurement date;
- Level 2 inputs are inputs, other than quoted prices included within Level 1, that are observable for the asset or liability, either directly or indirectly; and
- Level 3 inputs are unobservable inputs for the asset or liability.

Basis of Consolidation

The consolidated financial statements incorporate the financial statements of the Company and entities (including special purpose entities) controlled by the Company (its subsidiary companies). Control is achieved where the Company:

- has power over the investee;
- is exposed, or has rights, to variable returns from its involvement with the investee; and
- has the ability to use its power to affect its returns.

The Company reassesses whether or not it controls an investee if facts and circumstances indicate that there are changes to one or more of the three elements of control listed above.

When the Company has less than a majority of the voting rights of an investee, it has power over the investee when the voting rights are sufficient to give it the practical ability to direct the relevant activities of the investee unilaterally. The Company considers all relevant facts and circumstances in assessing whether or not the Company's voting rights in an investee are sufficient to give it power, including:

- the size of the Company's holding of voting rights relative to the size and dispersion of holdings of the other vote holders;
- potential voting rights held by the Company, other vote holders or other parties;
- rights arising from other contractual arrangements; and
- any additional facts and circumstances that indicate that the Company has, or does not have, the current ability to direct the relevant activities at the time that decisions need to be made, including voting patterns at previous shareholders' meetings.

Basis of Consolidation (continued)

Consolidation of a subsidiary company begins when the Company obtains control over the subsidiary company and ceases when the Company loses control of the subsidiary company. Specifically, income and expenses of a subsidiary company acquired or disposed of during the year are included in the statements of profit or loss from the date the Company gains control until the date when the Company ceases to control the subsidiary company.

Profit or loss and each component of other comprehensive income are attributed to the owners of the Company and to the non-controlling interests. Total comprehensive income of subsidiary companies is attributed to the owners of the Company and to the non-controlling interests even if this results in the non-controlling interests having a deficit balance.

Where necessary, adjustments are made to the financial statements of subsidiary companies to bring their accounting policies in line with those used by other members of the Group.

All intra-group assets and liabilities, equity, income and expenses and cash flows relating to transactions between members of the Group are eliminated in full on consolidation.

Changes in the Group's ownership interests in subsidiary companies that do not result in the Group losing control are accounted for as equity transactions. The carrying amounts of the Group's interests and the non-controlling interests are adjusted to reflect the changes in their relative interests in the subsidiary companies. Any difference between the amount by which the non-controlling interests are adjusted at the fair value of the consideration paid or received is recognised directly in equity and attributed to owners of the Company.

Where the Group loses control of a subsidiary company, a gain or loss is recognised and is calculated as the difference between (i) the aggregate of the fair value of the consideration received and the fair value of any retained interest and (ii) the previous carrying amount of the assets (including goodwill), and liabilities of the subsidiary company and any non-controlling interests. All amounts previously recognised in other comprehensive income in relation to the subsidiary company are accounted for as if the Group had directly disposed of the relevant assets or liabilities of the subsidiary company (i.e. reclassified to profit or loss or transferred to another category of equity as specified/permitted by applicable FRSs). The fair value of any investment retained in the former subsidiary company at the date when control is lost is regarded as the fair value on initial recognition for subsequent accounting under FRS 139 *Financial Instruments: Recognition and Measurement* or, when applicable, the cost on initial recognition of an investment in an associated company or joint venture.

Business Combinations

Acquisitions of subsidiary companies and businesses are accounted for using the acquisition method. The consideration transferred in a business combination is measured at fair values which is calculated as the sum of the acquisition-date fair values of assets transferred by the Group, liabilities incurred by the Group to the former owners of the acquiree and equity instruments issued by the Group in exchange for control of the acquiree. Acquisition-related costs are recognised in profit or loss as incurred.

At acquisition date, the identifiable assets acquired and liabilities assumed are recognised at their fair value, except that:

- deferred tax assets or liabilities and assets or liabilities related to employee benefit arrangements are recognised and measured in accordance with FRS 112 *Income Taxes and* FRS 119 *Employee Benefits* respectively;
- liabilities or equity instruments related to the share-based payment arrangements of the acquiree or sharebased payment arrangements of the Group entered into to replace share-based payment arrangements of the acquiree are measured in accordance with FRS 2 *Share-based Payment* at the acquisition date; and
- assets (or disposal groups) that are classified as held for sale in accordance with FRS 5 *Non-current Assets Held for Sale and Discontinued Operations* are measured in accordance with that Standard.

Business Combinations (continued)

Goodwill is measured as the excess of the sum of the consideration transferred, the amount of any non-controlling interests in the acquiree, and the fair value of the acquirer's previously held equity interest in the acquiree (if any) over the net of the acquisition-date amounts of the identifiable assets acquired and the liabilities assumed. If, after reassessment, the net of the acquisition-date amounts of the identifiable assets acquired and liabilities assumed exceeds the sum of the consideration transferred, the amount of any non-controlling interests in the acquiree and the fair value of the acquirer's previously held equity interest in the acquiree (if any), the excess is recognised immediately in profit or loss as a bargain purchase gain.

Non-controlling interests that are present ownership interests and entitle their holders to a proportionate share of the entity's net assets in the event of liquidation may be initially measured either at fair value or at the non-controlling interests' proportionate share of the recognised amounts of the acquiree's identifiable net assets. The choice of measurement basis is made on a transaction-by-transaction basis. Other types of non-controlling interests are measured at fair value or, when applicable, on the basis specified in another FRSs.

Where the consideration transferred by the Group in a business combination includes assets or liabilities resulting from a contingent consideration arrangement, the contingent consideration is measured at its acquisition-date fair value. Changes in the fair value of the contingent consideration that qualify as measurement period adjustments are adjusted retrospectively, with corresponding adjustments against goodwill. Measurement period adjustments are adjustments that arise from additional information obtained during the 'measurement period' (which cannot exceed one year from the acquisition date) about facts and circumstances that existed at the acquisition date.

The subsequent accounting for changes in the fair value contingent consideration that do not qualify as measurement period adjustments depends on how the contingent consideration is classified. Contingent consideration that is classified as equity is not remeasured at subsequent reporting dates and its subsequent settlement is accounted for within equity. Contingent consideration that is classified as an asset or liability is remeasured at subsequent reporting dates in accordance with FRS 139 or FRS 137 *Provisions, Contingent Liabilities and Contingent Assets,* as appropriate, with the corresponding gain or loss being recognised in profit or loss.

Where a business combination is achieved in stages, the Group's previously held interests in the acquired entity are remeasured to fair value at the acquisition date and the resulting gain or loss, if any, is recognised in profit or loss. Amounts arising from interests in the acquiree prior to the acquisition date that have previously been recognised in other comprehensive income are reclassified to profit or loss, where such treatment would be appropriate if that interest were disposed of.

If the initial accounting for a business combination is incomplete by end of the reporting period in which the combination occurs, the Group reports provisional amounts for the items of which the accounting is incomplete. Those provisional amounts are adjusted during the measurement period, or additional assets or liabilities are recognised, to reflect new information obtained about facts and circumstances that existed as of the acquisition date that, if known, would have affected the amounts recognised at that date.

Investment in Subsidiary Companies

Investment in subsidiary companies which are eliminated on consolidation, are stated at cost less impairment losses, if any, in the Company's separate financial statements.

Investment in Associated Companies and Joint Venture

An associated company is an entity over which the Group has significant influence. Significant influence is the power to participate in the financial and operating policy decisions of the investee but is not control or joint control over those policies.

A joint venture is a joint arrangement whereby the parties that have joint control of the arrangement have rights to the net assets of the joint arrangement. Joint control is the contractually agreed sharing of control of an arrangement, which exists only when decisions about the relevant activities require unanimous consent of the parties sharing control.

Investment in Associated Companies and Joint Venture (continued)

The results and assets and liabilities of associated companies and joint venture are incorporated in these financial statements using the equity method of accounting, except when the investment is classified as held for sale, in which case it is accounted for in accordance with FRS 5 *Non-current Assets Held for Sale and Discontinued Operations*. Under the equity method, an investment in an associated company or a joint venture are initially recognised in the statements of financial position at cost and adjusted thereafter to recognise the Group's share of the profit or loss and other comprehensive income of the associated company or joint venture. When the Group's share of losses of an associated company or a joint venture exceeds the Group's interest in that associated company or joint venture (which includes any long-term interests that, in substance, form part of the Group's net investment in the associated company or joint venture), the Group discontinues recognising its share of further losses. Additional losses are recognised only to the extent that the Group has incurred legal or constructive obligations or made payments on behalf of the associated company or joint venture.

An investment in an associated company or a joint venture is accounted for using the equity method from the date on which the investee becomes an associated company or a joint venture. On acquisition of the investment in an associated company or a joint venture, any excess of the cost of the investment over the Group's share of the net fair value of the identifiable assets and liabilities of the investee is recognised as goodwill, which is included within the carrying amount of the investment. Any excess of the Group's share of the net fair value of the identifiable assets and liabilities over the cost of the investment, after reassessment, is recognised immediately in profit or loss in the period in which the investment is acquired.

The requirements of FRS 139 are applied to determine whether it is necessary to recognise any impairment loss with respect to the Group's investment in an associated company or a joint venture. When necessary, the entire carrying amount of the investment (including goodwill) is tested for impairment in accordance with FRS 136 *Impairment of Assets* as a single asset by comparing its recoverable amount (higher of value in use and fair value less costs to sell) with its carrying amount. Any impairment loss recognised forms part of the carrying amount of the investment. Any reversal of that impairment loss is recognised in accordance with FRS 136 to the extent that the recoverable amount of the investment subsequently increases.

The Group discontinues the use of the equity method from the date when investment ceases to be an associated company or a joint venture, or when the investment is classified as held for sale. When the Group retains an interest in the former associated company or joint venture and the retained interest is a financial asset, the Group measures the retained interest at fair value at that date and the fair value is regarded as its fair value on initial recognition in accordance with FRS 139. The difference between the carrying amount of the associated company or joint venture at the date the equity method was discontinued, and the fair value of any retained interest and any proceeds from disposing of the associated company or joint venture. In addition, the Group accounts for all amounts previously recognised in other comprehensive income in relation to that associated company or joint venture on the same basis as would be required if that associated company or joint venture had directly disposed of the related assets and liabilities. Therefore, if a gain or loss previously recognised in other comprehensive income by that associated company or joint venture would be reclassified to profit or loss on the disposal of the related assets or liabilities, the Group reclassifies the gain or loss from equity to profit or loss (as a reclassification adjustment) when the equity method is discontinued.

The Group continues to use the equity method when an investment in an associated company becomes an investment in a joint venture or an investment in joint venture becomes an investment in an associated company. There is no remeasurement to fair value upon such changes in ownership interests.

When the Group reduces its ownership interest in an associated company or a joint venture but the Group continues to use the equity method, the Group reclassifies to profit or loss the proportion of the gain or loss that had previously been recognised in other comprehensive income relating to that reduction in ownership interest if that gain or loss would be reclassified to profit or loss on the disposal of the related assets or liabilities.

When a group entity transacts with an associated company or a joint venture of the Group, profit or losses resulting from the transactions with the associated company and joint venture are recognised in the Group's consolidated financial statements only to the extent of the Group's interest in the associated company or joint venture that are not related to the Group.

Revenue and Revenue Recognition

Revenue is measured at the fair value of consideration received and receivable in the normal course of business.

Revenue of the Group consists of the sales invoice value of goods and services supplied to third parties, net of discounts and returns, proportion of the aggregate sales value of property development projects sold attributable to the percentage of development work performed, sales value of land under development and completed property units, gross rental income and dividend income receivable from quoted and unquoted investments.

Revenue of the Company represents income recognised from the sales of land held under property development and gross dividend from the subsidiary companies and associated companies.

The revenue recognition policies of the Group and of the Company are as follows:

(i) Steel Division

Gross invoice value of goods sold - upon delivery of products and customers' acceptance, net of discounts and returns and when the risks and rewards of ownership have passed to the buyer.

(ii) **Property Development Division**

Property development projects - upon signing of the individual sale and purchase agreements, based on the percentage of completion method.

Sale of land under development and completed property units - when the significant risks and rewards of ownership have passed to the buyer.

Rental income - on accrual basis.

(iii) Building Materials Division

Gross invoice value of goods sold - upon delivery of products and customers' acceptance, net of discounts and returns and when the risks and rewards of ownership have passed to the buyer.

(iv) Other Divisions

Gross invoice value of goods sold and services rendered - upon performance of services and delivery of products and customers' acceptance, net of discounts and returns and when the risks and rewards of ownership have passed to the buyer.

Gross dividend income - where the shareholders' right to receive payment is established.

Foreign Currency

(i) Functional and Presentation Currencies

The individual financial statements of each entity in the Group are presented in Ringgit Malaysia, United States Dollar, Renminbi or Singapore Dollar, the currency of the primary economic environment in which the entities operate (its functional currency). For the purpose of the consolidated financial statements, the results and financial position of each entity, are expressed in Ringgit Malaysia, which is the functional currency of the Company and the presentation currency for the consolidated financial statements.

Foreign Currency (continued)

(ii) Foreign Currency Transactions

In preparing the financial statements of the individual entities, transactions in currencies other than the Group's and the Company's functional currency (foreign currencies) are recorded at the rates of exchange prevailing on the dates of the transactions. At the end of each reporting period, monetary items denominated in foreign currencies are retranslated at the rates prevailing on that date. Non-monetary items carried at fair value that are denominated in foreign currencies are retranslated at the rates prevailing on the date at the rates prevailing on the date at the rates prevailing on the date at the rates prevailing on the date. Non-monetary items carried at fair value that are denominated in foreign currencies are retranslated at the rates prevailing on the date at the rates prevailing on the date when the fair value was determined. Non-monetary items that are measured in terms of historical cost in a foreign currency are not retranslated.

Exchange differences arising on the settlement of monetary items, and on the retranslation of monetary items, are included in profit or loss for the year. Exchange differences arising on the retranslation of non-monetary items carried at fair value are included in profit or loss for the year except for differences arising on the retranslation of non-monetary items in respect of which gains and losses are recognised directly in other comprehensive income. For such non-monetary items, any exchange component of that gain or loss is also recognised directly in other comprehensive income.

For the purpose of presenting the consolidated financial statements, the assets and liabilities of the Group's foreign operations (including comparatives) are expressed in Ringgit Malaysia using exchange rate prevailing at the end of the reporting period. Income and expense items (including comparatives) are translated at the average exchange rates for the year, unless exchange rates fluctuated significantly during that year, in which case the exchange rates at the dates of the transactions are used. Exchange differences arising, if any, are classified as equity and transferred to the Group's translation adjustment account. Such translation differences are recognised in profit or loss in the year in which the foreign operation is disposed of.

Employee Benefits

(i) Short-term Employee Benefits

Salaries, wages, bonuses, social security contributions and annual leaves are accrued for in the year in which the associated services are rendered by the employees of the Group and of the Company.

(ii) **Defined Contribution Plans**

The Company, its subsidiary companies incorporated in Malaysia and their eligible employees are required by law to make monthly contributions to the Employees Provident Fund ("EPF"), a local statutory defined contribution plans, at certain prescribed rates based on the employees' salaries. The Group's foreign incorporated subsidiary companies and their eligible employees also make contributions to their respective countries' statutory pension scheme. Such contributions are recognised as an expense in profit or loss as incurred. Once the contributions have been paid, there are no further payment obligations.

(iii) Equity Compensation Benefits

The Group's ESOS allows the employees to acquire shares in the Company. The total fair value of share options granted to eligible employees is recognised as an employee cost in profit or loss with a corresponding increase in the equity compensation reserve within equity over the vesting period and taking into account the probability that the options will vest.

The fair value of the share options is measured at grant date taking into account, if any, the market vesting conditions upon which the options were granted but excluding the impact of any non-market vesting conditions. Non-market vesting conditions are included in assumptions about the number of options that are expected to become exercisable on vesting date.

Employee Benefits (continued)

(iii) Equity Compensation Benefits (continued)

At the end of each reporting period, the Group revises its estimates of the number of share options that are expected to become exercisable on vesting date. It recognises the impact of the revision of original estimates, if any, in profit or loss, and a corresponding adjustment to equity over the remaining vesting period. The equity amount is recognised in the equity compensation reserve until the option is exercised, upon which it will be transferred to share premium, or until the option expires, upon which it will be transferred directly to capital reserve.

The proceeds received net of any directly attributable transaction costs are credited to equity when the options are exercised.

Income Tax

Income tax expense on profit or loss for the year comprises current and deferred tax.

Current tax is the expected amount of income taxes payable in respect of the taxable profit for the year and is measured using the tax rates that have been enacted or substantively enacted by the end of the reporting period. Current tax for current and prior periods is recognised as a liability (or asset) to the extent that it is unpaid (or recoverable).

Deferred tax is accounted for, using the "liability" method, on temporary differences at the end of the reporting period between the tax bases of assets and liabilities and their carrying amounts in the financial statements. In principle, deferred tax liabilities are recognised for all taxable temporary differences and deferred tax assets are recognised for all deductible temporary differences, unused tax losses and unused tax credits to the extent that it is probable that sufficient future taxable profits will be available against which the deductible temporary differences, unused tax losses and unused tax credits can be utilised. Deferred tax is not recognised if the temporary difference arises from goodwill or from the initial recognition of an asset or liability in a transaction which is not a business combination and at the time of the transaction, affects neither the accounting profit nor taxable profit.

The carrying amount of deferred tax assets is reviewed at the end of each reporting period and reduced to the extent that it is no longer probable that sufficient future taxable profits will be available to allow all or part of the assets to be recovered.

Deferred tax assets and liabilities are measured at the tax rates that are expected to apply in the period in which the liabilities are settled or the assets are realised, based on the tax rates that have been enacted or substantively enacted by the end of the reporting period. The measurement of deferred tax liabilities and assets reflects the tax consequences that would follow from the manner in which the Group and the Company expect, at the end of the reporting period, to recover or settle the carrying amount of their assets and liabilities.

Deferred tax is charged or credited to profit or loss, except when it arises from a transaction which is recognised directly in equity, in which case the deferred tax is also charged or credited directly to equity, or when it arises from a business combination that is an acquisition, in which case the deferred tax is included in the resulting goodwill.

Deferred tax assets and liabilities are offset when there is a legally enforceable right to set-off current tax assets against current tax liabilities and when they relate to income taxes by the same tax authority and the Group intends to settle its current tax assets and liabilities on a net basis.

The tax effects of the unutilised reinvestment allowances are recognised only upon actual realisation.

Impairment of Assets Excluding Goodwill

At the end of each reporting period, the Group and the Company review the carrying amounts of their non-current assets to determine whether there is any indication that those assets have suffered an impairment loss. If any such indication exists, the recoverable amount of the asset is estimated in order to determine the extent of the impairment loss (if any). Where it is not possible to estimate the recoverable amount of an individual asset, the Group and the Company estimate the recoverable amount of the cash-generating unit to which the asset belongs.

Recoverable amount is the higher of fair value less costs to sell and value-in-use. In assessing value-in-use, the estimated future cash flows are discounted to their present value using a pre-tax discount rate that reflects current market assessments of the time value of money and the risks specific to the asset.

If the recoverable amount of an asset (or cash-generating unit) is estimated to be less than its carrying amount, the carrying amount of the asset (or cash-generating unit) is reduced to its recoverable amount. An impairment loss is recognised immediately in profit or loss.

Where an impairment loss subsequently reverses, the carrying amount of the asset (or cash-generating unit) is increased to the revised estimate of its recoverable amount, but so that the increased carrying amount does not exceed the carrying amount that would have been determined had no impairment loss been recognised for the asset (or cash-generating unit) in prior years. A reversal of an impairment loss is recognised immediately in profit or loss.

Property, Plant and Equipment

Property, plant and equipment are stated at cost less accumulated depreciation and accumulated impairment losses, if any.

Freehold land has unlimited useful life and therefore is not depreciated. Construction work-in-progress is not depreciated as this asset is also not available for use. All other property, plant and equipment are depreciated on a straight-line method at rates based on the estimated useful lives of the various assets.

The annual depreciation rates are as follows:

Freehold buildings	2% - 4%
Other buildings	2% - 18%
Plant, machinery and equipment	2% - 25%
Prime movers and trailers	15%
Motor vehicles	8% - 25%
Furniture and office equipment	5% - 25%
Computer equipment	10% - 20%
Floating cranes	5%
Tug boats and barges	10%
Infrastructure	7%
Renovations	2% - 20%

The estimated useful lives, residual values and depreciation method are reviewed at the end of each reporting period, with the effect of any changes in estimates accounted for prospectively.

Gain or loss arising from the disposal of an asset is determined as the difference between the estimated net disposal proceeds and the carrying amount of the asset and is recognised in profit or loss.

Prepaid Land Lease Payments

Leasehold land that has an indefinite economic life and title that is not expected to pass to the Group by the end of the lease period is classified as operating lease. The up-front payments for right to use the leasehold land over a predetermined period are accounted for as prepaid land lease payments and are stated at cost less amount amortised. The prepaid land lease payments are amortised on a straight-line basis over the remaining lease terms, ranging from 40 to 83 years (2014: 41 to 84 years).

Capitalisation of Borrowing Cost

Borrowing cost incurred on the construction of assets which require a substantial period of time to get them ready for their intended use are capitalised and included as part of the related assets. Capitalisation of borrowing cost will cease when the assets are ready for their intended use and is suspended during extended period in which active development is interrupted.

Investment Properties

Investment properties, comprising certain freehold and leasehold land and buildings, are properties held for long-term rental yields or for capital appreciation or both, and are not occupied by the Group and the Company.

Investment properties are stated at fair value. Fair value is based on active market prices, adjusted, if necessary, for any difference in the nature, location or condition of the specific asset. Gains or losses arising from changes in the fair values of investment properties are recognised in profit or loss in the year in which they arise.

On disposal of an investment property, or when it is permanently withdrawn from use and no future economic benefits are expected from its disposal, it shall be derecognised (eliminated from the statements of financial position). The difference between the net disposal proceeds and the carrying amount is recognised in profit or loss in the period of the retirement or disposal.

Leases

Leases are classified as finance leases whenever the terms of the lease transfer substantially all the risks and rewards of ownership to the lessee. All other leases are classified as operating leases.

Rentals payable under operating leases are charged to profit or loss on a straight-line basis over the term of the relevant lease. Benefits received and receivable as an incentive to enter into an operating lease are also spread evenly over the lease term.

Property, Plant and Equipment under Finance Leases

Assets acquired by way of finance leases are stated at an amount equal to the lower of their fair values and the present value of the minimum lease payments at the inception of the leases, less accumulated depreciation and impairment losses. The corresponding liability is included at the end of the reporting period as borrowings. In calculating the present value of the minimum lease payments, the discount factor used is the interest rate implicit in the lease, when it is practicable to determine; otherwise, the Group's incremental borrowing rate is used. Any initial direct costs are also added to the carrying amount of such assets.

Lease payments are apportioned between the finance costs and the reduction of the outstanding liability. Finance costs, which represent the difference between the total leasing commitments and the fair value of the assets acquired, are recognised as an expense in profit or loss over the term of the relevant lease so as to produce a constant periodic rate of charge on the remaining balance of the obligations for each accounting period.

Property, Plant and Equipment under Hire-Purchase Arrangement

Property, plant and equipment acquired under hire-purchase arrangement are capitalised in the financial statements and the corresponding obligations treated as liabilities. Finance charges are allocated to profit or loss to give a constant periodic rate of interest on the remaining hire-purchase obligations.

Land held for Property Development

Land held for property development consists of land on which no significant development work has been undertaken or where development activities are not expected to be completed within the normal operating cycle. Such land is classified as non-current asset and is stated at cost less accumulated impairment losses.

Land held for Property Development (continued)

Cost associated with the acquisition of land includes the purchase price of the land, professional fees, stamp duties, commissions, conversion fees and other relevant levies. Where an indication of impairment exists, the carrying amount of the asset is assessed and written down immediately to its recoverable amount.

Land held for property development is transferred to property development costs (under current assets) when development activities have commenced and where the development activities are expected to be completed within the Group's normal operating cycle.

Non-Current Assets Classified as Held for Sale

Non-current assets (or disposal groups) are classified as held for sale if their carrying amount will be recovered principally through a sale transaction rather than through continuing use. This condition is regarded as met only when the sale is highly probable and the asset (or disposal group) is available for immediate sale in its present condition.

Management must be committed to the sale, which should be expected to qualify for recognition as a completed sale within one year from the date of classification. Non-current assets (and disposal groups) classified as held for sale are measured at the lower of their previous carrying amount and fair value less costs to sell. Any differences are included in profit or loss.

Goodwill on Consolidation

Goodwill on consolidation represents the excess of the cost of acquisition of subsidiary companies over the Group's interest in net fair value of the identifiable assets, liabilities and contingent liabilities of the subsidiary companies at the date of acquisition. If, after reassessment, the net of the acquisition-date amounts of the identifiable assets acquired and liabilities assumed exceeds the sum of the consideration transferred, the amount of any non-controlling interests in the acquiree and the fair value of the acquirer's previously held equity interest in the acquiree (if any), the excess is recognised immediately in profit or loss as a bargain purchase gain. Goodwill is initially recognised as an asset at cost and is subsequently measured at cost less any accumulated impairment losses.

For the purpose of impairment testing, goodwill is allocated to each of the Group's cash-generating units expected to benefit from the synergies of the combination. Cash-generating units to which goodwill has been allocated are tested for impairment annually, or more frequently when there is an indication that the unit may be impaired.

If the recoverable amount of the cash-generating unit is less than the carrying amount of the unit, the impairment loss is allocated first to reduce the carrying amount of any goodwill allocated to the unit and then to the other assets of the unit pro-rata on the basis of the carrying amount of each asset in the unit. An impairment loss recognised for goodwill is not reversed in a subsequent period.

On disposal of a subsidiary company, the attributable amount of goodwill is included in the determination of the gain or loss on disposal.

Property Development Activities

Property development revenue is recognised for all units sold using the percentage of completion method, by reference to the stage of completion of the property development projects at the end of the reporting period as measured by the proportion that development costs incurred for work performed to-date bear to the estimated total property development costs on completion.

When the outcome of a property development activity cannot be estimated reliably, property development revenue is recognised to the extent of property development costs incurred that are probable of recovery.

Any anticipated loss on a property development project (including costs to be incurred over the defects liability period), is recognised as an expense immediately.

Inventories of unsold completed development units are stated at the lower of cost and net realisable value.

Accrued billings represent the excess of property development revenue recognised in profit or loss over the billings to purchasers while advance billings represent the excess of billings to purchasers over property development revenue recognised in profit or loss.

Inventories

Trading merchandise, finished goods, work-in-progress, raw materials and other products are valued at the lower of cost and net realisable value. Cost is determined principally on the 'weighted average' method. The costs of raw materials comprise the original purchase price plus the incidental cost incurred in bringing the inventories to their present locations and conditions. The cost of work-in-progress and finished goods comprise the cost of raw materials, direct labour, direct charges and an appropriate proportion of production overheads.

Completed property units for sale are valued at the lower of cost and net realisable value. Cost is determined using the 'specific identification' method.

Goods-in-transit are valued at the lower of cost and net realisable value.

Net realisable value represents the estimated selling price in the ordinary course of business less selling and distribution costs and all other estimated costs to completion.

In arriving at net realisable value, due allowance is made for damaged, obsolete or slow moving inventories.

Islamic Securities Programme ("Sukuk")

The Sukuk is bond issued in accordance with the Islamic finance concept of Bai' Bithaman Ajil. In accordance with such concept, the Group sold certain assets to a trustee, and repurchased them at the same price together with an agreed profit margin. The Group's payment of the purchase price is deferred in accordance with the maturities of this bond, whilst the profit element is paid half-yearly.

The bond is initially recognised at cost, being the fair value of the consideration received. After initial recognition, the profit element attributable to the bond in each period is recognised as an expense on a straight-line basis to the maturity of each series respectively.

Provisions

Provisions are recognised when the Group or the Company has a present legal or constructive obligation as a result of past events, when it is probable that an outflow of resources will be required to settle the obligation, and when a reliable estimate of the amount of the obligation can be made. Provisions are measured at the Directors' best estimate of the amount required to settle the obligation at the end of the reporting period, and are discounted to present value where the effect is material.

At the end of each reporting period, provisions are reviewed by the Directors and adjusted to reflect the current best estimate. Provisions are reversed if it is no longer probable that the Group will be required to settle the obligations.

Segment Reporting

An operating segment is a component of the Group that engages in business activities from which it may earn revenue and incur expenses, including revenue and expenses that relate to transactions with any of the Group's other components. An operating segment's operating results are reviewed by the chief operating decision makers to make decisions about resources to be allocated to the segment and assess its performance, and for which discrete financial information is available.

Contingent Liabilities

The Group does not recognise a contingent liability but discloses its existence in the financial statements. A contingent liability is a possible obligation that arises from past events whose existence will be confirmed by the occurrence or non-occurrence of one or more uncertain future events beyond the control of the Group or a present obligation that is not recognised because it is not probable that an outflow of resources will be required to settle the obligation or a sufficiently reliable estimate of the amount of the obligation cannot be made.

Financial Guarantee Contracts

A financial guarantee contract is a contract that requires the issuer to make specified payments to reimburse the holder for a loss it incurs because a specified debtor fails to make payment when due.

Financial guarantee contracts are recognised initially as a liability at fair value, net of transaction costs. Subsequent to initial recognition, financial guarantee contracts are recognised as income in profit or loss over the period of the guarantee. If the debtor fails to make payment relating to financial guarantee contract when it is due and the Group, as the issuer, is required to reimburse the holder for the associated loss, the liability is measured at the higher of the best estimate of the expenditure required to settle the present obligation at the end of the reporting period and the amount initially recognised less cumulative amortisation.

Financial Instruments

Financial instruments are recognised in the statements of financial position when, and only when, the Group and the Company become a party to the contractual provisions of the financial instruments.

Financial assets and financial liabilities are initially measured at fair value. Transaction costs that are directly attributable to the acquisition or issue of the financial assets and financial liabilities (other than financial assets and financial liabilities at fair value through profit or loss) are added to or deducted from the fair value of the financial assets and financial liabilities, as appropriate, on initial recognition. Transaction costs that are directly attributable to the acquisition of financial assets or financial liabilities at fair value through profit or loss are recognised immediately in profit or loss.

Financial Assets

Financial assets are classified into the following specified categories: financial asset 'at fair value through profit or loss' ("FVTPL"), 'held-to-maturity' investments, 'available-for-sale' ("AFS") investments and 'loans and receivables'. The classification depends on the nature and purpose of the financial assets and is determined at the time of initial recognition. All regular way purchases or sales of financial assets are recognised and derecognised on a trade date basis. Regular way purchases or sales are purchases or sales of financial assets that require delivery of assets within the time frame established by regulation or convention in the marketplace.

Effective interest method

The effective interest method is a method of calculating the amortised cost of a financial asset and of allocating interest income over the relevant period. The effective interest rate is the rate that exactly discounts estimated future cash receipts through the expected life of the financial asset, or (where appropriate) a shorter period, to the net carrying amount on initial recognition.

Income is recognised on an effective interest basis for debt instructions other than those financial assets classified as at FVTPL.

Financial assets at FVTPL

Financial assets are classified as at FVTPL when the financial asset is either held for trading or it is designated as at FVTPL.

A financial asset is classified as held for trading if:

- it has been acquired principally for the purpose of selling it in the near term; or
- on initial recognition it is part of a portfolio of identified financial instruments that the Group and the Company manage together and has a recent actual pattern of short-term profit-taking; or
- it is a derivative that is not designated and effective as a hedging instrument.

Financial assets at FVTPL are stated at fair value, with any gains or losses arising on remeasurement recognised in profit or loss. The net gain or loss recognised in profit or loss incorporates any dividend or interest earned on the financial asset and is included in the 'other gains and losses' line item in profit or loss.

Financial Assets (continued)

Held-to-maturity investments

Held-to-maturity investments are non-derivative financial assets with fixed or determinable payments and fixed maturity dates that the Group and the Company have the positive intent and ability to hold to maturity. Subsequent to initial recognition, held-to-maturity investments are measured at amortised cost using the effective interest method less any impairment, with revenue recognised on an effective yield basis.

Loans and receivables

Loans and receivables are non-derivative financial assets with fixed or determinable payments that are not quoted in an active market. Loans and receivables are measured at amortised cost using the effective interest method, less any impairment. Interest income is recognised by applying the effective interest rate, except for short-term receivables when the recognition of interest would be immaterial.

AFS investments

AFS investments are those that are designated as available for sale or are not classified in any of the three preceding categories.

After initial recognition, AFS investments are measured at fair value. Any gains or losses from changes in fair value of the financial asset are recognised in other comprehensive income, except that impairment losses, foreign exchange gains and losses on monetary instruments and interest calculated using the effective interest method are recognised in profit or loss. The cumulative gain or loss previously recognised in other comprehensive income is reclassified from equity to profit or loss as a reclassification adjustment when the financial asset is derecognised. Interest income calculated using the effective interest method is recognised in profit or loss.

AFS equity investments that do not have a quoted market price in an active market and whose fair value cannot be reliably measured and derivatives that are linked to and must be settled by delivery of such unquoted equity investments are measured at cost less any identified impairment losses at the end of the reporting period.

Dividends on AFS equity instruments are recognised in profit or loss when the Group's and the Company's right to receive the dividends is established.

AFS investments are classified as non-current assets unless they are expected to be realised within 12 months after the end of the reporting period.

Impairment of financial assets

Financial assets, other than those at FVTPL, are assessed for indicators of impairment at the end of each reporting period. Financial assets are considered to be impaired when there is objective evidence that, as a result of one or more events that occurred after the initial recognition of the financial asset, the estimated future cash flows of the investment have been affected.

(a) Loans and receivables

Receivables assessed not to be impaired individually are, in addition, assessed for impairment on a collective basis. Objective evidence of impairment for a portfolio of receivables could include the Group's and the Company's past experience of collecting payments, an increase in the number of delayed payments in the portfolio past the average credit period, as well as observable changes in national or local economic conditions that correlate with default on receivables.

In respect of receivables carried at amortised cost, the amount of the impairment loss recognised is the difference between the asset's carrying amount and the present value of estimated future cash flows, discounted at the financial asset's original effective interest rate.

(a) Loans and receivables (continued)

The carrying amount of the financial asset is reduced by the impairment loss directly for all financial assets with the exception of trade receivables, where the carrying amount is reduced through the use of an allowance account. When a trade receivable is considered uncollectible, it is written off against the allowance account. Subsequent recoveries of amounts previously written off are credited against the allowance account. Changes in the carrying amount of the allowance account are recognised in profit or loss.

(b) AFS investments

For equity instruments classified as AFS, a significant or prolonged decline in the fair value of the securities below its cost is considered to be objective evidence of impairment.

When an AFS investment is considered to be impaired, cumulative gains or losses previously recognised in other comprehensive income are classified to profit or loss in the period.

With the exception of AFS equity instruments, if, in a subsequent period, the amount of the impairment loss decreases and the decrease can be related objectively to an event occurring after the impairment was recognised, the previous recognised impairment loss is reversed through profit or loss to the extent that the carrying amount of the investment at the date the impairment is reversed does not exceed what the amortised cost would have been had the impairment not been recognised.

In respect of AFS equity securities, impairment losses previously recognised in profit or loss are not reversed through profit or loss. Any increase in fair value subsequent to an impairment loss is recognised in other comprehensive income.

(c) Held-to-maturity investments

The Group assesses at the end of each reporting period whether objective evidence of impairment of financial investments held-to-maturity exists as a result of one or more loss events and that loss event has an impact on the estimated future cash flows of the financial investment or group of financial investments that can be reliably estimated.

Where there is objective evidence of impairment, an impairment loss is recognised as the difference between the asset's carrying amount and the present value of the estimated future cash flows, discounted at the financial assets original effective interest rate.

Derecognition of financial assets

The Group derecognises a financial asset only when the contractual rights to the cash flows from the asset expire, or when it transfers the financial asset and substantially all the risks and rewards of ownership of the asset to another entity. If the Group neither transfers nor retains substantially all the risks and rewards of ownership and continues to control the transferred asset, the Group recognises its retained interest in the asset and an associated liability for amounts it may have to pay. If the Group retains substantially all the risks and rewards of ownership of a transferred financial asset, the Group continues to recognise the financial asset and also recognises a collateralised borrowing for the proceeds received.

On derecognition of a financial asset in its entirety, the difference between the asset's carrying amount and the sum of the consideration received and receivable and any cumulative gain or loss that had been recognised in other comprehensive income is recognised in profit or loss.

Financial Liabilities and Equity Instruments

Classification as debt or equity

Debt and equity instruments are classified as either financial liabilities or as equity in accordance with the substance of the contractual arrangement.

Equity instruments

An equity instrument is any contract that evidences a residual interest in the assets of an entity after deducting all of its liabilities. Equity instruments are recorded at the proceeds received, net of direct issue costs. Ordinary shares are equity instruments.

Ordinary shares are recorded at the proceeds received, net of direct attributable transactions costs. Ordinary shares are classified as equity. Dividends on ordinary shares are recognised in equity in the period in which they are declared.

Financial liabilities

Financial liabilities are classified as either financial liabilities 'at FVTPL' or 'other financial liabilities'.

Financial liabilities at FVTPL

Financial liabilities are classified as at FVTPL when the financial liability is either held for trading or it is designated as at FVTPL.

A financial liability is classified as held for trading if:

- it has been acquired principally for the purpose of repurchasing it in the near term; or
- on initial recognition it is part of a portfolio of identified financial instruments that the Group and the Company manage together and has a recent actual pattern of short-term profit-taking; or
- it is a derivative that is not designated and effective as a hedging instrument.

Financial liabilities at FVTPL are stated at fair value, with any gains or losses arising on remeasurement recognised in profit or loss. The net gain or loss recognised in profit or loss incorporates any interest paid on the financial liability and is included in the 'other gains and losses' line item in profit or loss.

Other financial liabilities

The Group's and the Company's other financial liabilities include trade payables, other payables and accrued expenses, amount owing to subsidiary companies and borrowings.

Other financial liabilities are recognised initially at fair value plus directly attributable transaction costs and subsequently measured at amortised cost using the effective interest method, with interest expense recognised on an effective yield basis.

The effective interest method is a method of calculating the amortised cost of a financial liability and of allocating interest expense over the relevant period. The effective interest rate is the rate that exactly discounts estimated future cash payments through the expected life of the financial liability, or a shorter period, to the net carrying amount on initial recognition.

Financial Liabilities and Equity Instruments (continued)

Derecognition of financial liabilities

The Group and the Company derecognise financial liabilities when, and only when, the Group's and the Company's obligations are discharged, cancelled or they expire. The difference between the carrying amount of the financial liabilities derecognised and the consideration paid or payable is recognised in profit or loss.

Statements of Cash Flows

The Group and the Company adopt the indirect method in the preparation of the statements of cash flows.

Cash and cash equivalents which comprise deposits, cash and bank balances, and bank overdrafts are short-term, highly liquid investments that are readily convertible to cash with insignificant risks of changes in value.

4. CRITICAL ACCOUNTING JUDGEMENTS AND KEY SOURCES OF ESTIMATION UNCERTAINTY

(i) Critical judgements in applying the Group's and the Company's accounting policies

In the process of applying the Group's and the Company's accounting policies, which are described in Note 3 above, management is of the opinion that there are no instances of application of judgement which are expected to have a significant effect on the amounts recognised in the financial statements.

(ii) Key sources of estimation uncertainty

Management believes that there are no key assumptions made concerning the future, and other key sources of estimation uncertainty at the end of the reporting period, that have a significant risk of causing a material adjustment to the carrying amounts of assets and liabilities within the next financial period except for the following:

(a) Impairment of Assets

Determining whether assets are impaired requires an estimation of the recoverable amounts of the assets. As of 30 June 2015, the Group and the Company recognised accumulated impairment losses in respect of the following:

	The Group		The Co	ompany
	2015 RM'000	2014 RM'000	2015 RM'000	2014 RM'000
Land held for property				
development	4,535	9,478	-	-
Property development costs	13,388	8,445	-	_
Long-term investments	73,410	83,932	-	4,546
Investment in				
associated companies	12,655	_	-	_
Investment in subsidiary companies	-	_	174,811	174,811

Management exercises its judgement in estimating the recoverable amounts of these assets.

When there is an indication that the carrying amount of an asset may be impaired, the asset's recoverable amount, being the higher of its fair value less costs to sell and its value-in-use ("VIU"), will be assessed. The assessment of the recoverable amounts involves a number of methodologies.

(ii) Key sources of estimation uncertainty (continued)

(a) Impairment of Assets (continued)

In determining the VIU of an asset, being the future economic benefits to be expected from its continued use and ultimate disposal, the Group and the Company make estimates and assumptions that require significant judgements. While the Group and the Company believe these estimates and assumptions of VIU could be reasonable and appropriate, changes on these estimates and assumptions of VIU could impact the Group's and the Company's financial position and results.

(b) Impairment of Goodwill

Determining whether goodwill is impaired requires an estimation of the VIU of the cash-generating units to which goodwill has been allocated. The VIU calculation requires management to estimate the future cash flows expected to arise from the cash-generating unit and a suitable discount rate in order to calculate present value of those cash flows. The carrying amount of goodwill at the end of the reporting period, pertaining to the steel operations of the Group, was RM130,443,000 (2014: RM130,443,000) and no impairment loss has been recognised in profit or loss during the current financial year as the Directors are of the opinion that the recoverable amount of the cash-generating unit is higher than the carrying amount. Details of the cash-generating unit calculation are provided in Note 21.

(c) Deferred Tax Assets

Deferred tax assets are recognised for deductible temporary differences, unused tax losses and unabsorbed capital allowances to the extent that it is probable that sufficient future taxable profits will be available against which the deductible temporary differences, unused tax losses and unabsorbed capital allowances can be utilised. Significant management judgement is required to determine the amount of deferred tax assets that can be recognised, based upon likely timing and level of future taxable profits together with future tax planning strategies. The total carrying value of deferred tax assets recognised by the Group amounted to RM106,138,000 (2014: RM105,986,000).

(d) Impairment of Receivables

Assessment of impairment for receivables is made based on the evaluation of collectability and aging analysis of accounts and on management's estimate of, amongst others, the quantum and timing of cash flows. A considerable amount of judgement is required in assessing the ultimate realisation of these receivables, including the judgement about the creditworthiness of the debtors and the past collection history of each customer. If the financial conditions of the customers were to deteriorate such that the ability of the customers to make repayments is affected, additional allowance for impairment loss may be required.

(ii) Key sources of estimation uncertainty (continued)

(d) Impairment of Receivables (continued)

As of 30 June 2015, the Group has trade and other receivables due from three related parties:

	The Group		
	2015 RM′000	2014 RM'000	
Trade receivables			
Megasteel Sdn Bhd ("Megasteel")	491,862	517,692	
Lion DRI Sdn Bhd ("Lion DRI")	143,775	81,485	
	635,637	599,177	
Less: Accumulated impairment losses	(293,837)	(294,332)	
Net	341,800	304,845	
Other receivables			
Megasteel	48,558	48,560	
Lion DRI	49,781	42,115	
Graimpi Sdn Bhd ("Graimpi")	272,180	272,180	
	370,519	362,855	
Less: Accumulated impairment losses	(180,300)	(181,428)	
	190,219	181,427	
Concentration of credit risk	64%	53%	

The ability of Lion DRI and Gaimpi to generate sufficient cash flows to repay their debts to the Group is highly dependent on the performance of Megasteel. In the previous financial years, Megasteel implemented a settlement scheme to settle its outstanding debts. Currently, Megasteel has engaged an independent consultant and the relevant authorities to conduct a study on turnaround action plans. Megasteel group has carried out the following actions:

- (i) The discussions with the relevant authorities to implement certain policies for the steel industry. These include the imposition of anti-dumping duties for products from certain countries in February 2015, and more recently in July 2015, a petition by Megasteel for further protection when the anti-dumping measures were found ineffective.
- (ii) The discussions with various potential third party investors to provide technical and management support with the ultimate view of achieving cost reduction and improving operational efficiency, and the said discussion are currently on-going.

Megasteel is also currently undertaking a debt restructuring exercise involving the Corporate Debt Restructuring Committee.

(ii) Key sources of estimation uncertainty (continued)

(d) Impairment of Receivables (continued)

As of 30 June 2015, the Group recognised impairment losses amounting to RM293,837,000 and RM180,300,000 (2014: RM294,332,000 and RM182,948,000) in respect of the trade receivables and other receivables due from these related parties respectively. Based on the assessment by the Directors, Megasteel may require a longer period to fully settle its outstanding amounts because its business continues to be affected by the rampant dumping of steel products by the foreign steel producers in the local market and the additional action plans have yet to be implemented successfully. The abovementioned impairment losses represent time value of money calculated based on the discounted future cash flows receivable due from these related parties. The discounted future cash flows are based on the following key assumptions:

- (i) the successful petition by Megasteel for further protection of the local steel industry from the relevant authorities;
- the successful and timely execution of measures by Megasteel to achieve cost reduction and to improve operational efficiency, and Megasteel is able to obtain the required sources of finance for this purpose;
- (iii) the debts will be fully recovered by the Group within a period of 7 years; and
- (iv) discount rate of 12% (2014: 12%) has been applied to the cash flow projections.

The Directors believe that Megasteel will make its best efforts to execute the abovementioned action plans so that it will be able to continue in operational existence for the foreseeable future and be able to generate the required cashflows to meet its obligations as and when they fall due. As such, the Directors are of the opinion that the debts outstanding from these related parties, net of allowance is recoverable.

(e) Depreciation of Property, Plant and Equipment

The cost of property, plant and equipment except for freehold land and construction work-inprogress, is depreciated on a straight-line basis over the assets' useful lives. The Group reviews the remaining useful lives of property, plant and equipment at the end of each reporting period and ensures consistency with previous estimates and patterns of consumptions of the economic benefits that embodies the items in these assets. Changes in useful lives of property, plant and equipment may result in revision of future depreciation charges.

(f) Impairment of Property, Plant and Equipment

As of 30 June 2015, the steel making plant of a subsidiary company located at Banting ("the Banting plant") with a carrying amount of RM331,120,000, net of accumulated impairment loss of RM49,486,000 (2014: RM367,726,000, net of accumulated impairment loss of RM49,486,000) has temporarily stopped production during the financial year. Following this, the Directors of the Company make an assessment of impairment for the plant. In making this assessment, it is expected that the Banting plant will recommence its production in the near future. The recoverable amount of the plant is estimated based on value-in-use calculations. The value-in-use is determined by discounting the future cash flows generated from the continuing use of the unit and the projected cash flows were prepared based on the financial budgets and projections approved by management covering five years period and the following were the key assumptions:

- the sales tonnage and selling price of saleable products, purchase price of raw materials and the production of the Group in preparing the projected cash flows were determined based on past business performance and management's expectations on market development;
- (ii) the successful petition by the Group for protection from the relevant authorities; and
- (iii) a weighted average cost of capital of 12% has been applied to the cash flow projections.

(ii) Key sources of estimation uncertainty (continued)

(f) Impairment of Property, Plant and Equipment (continued)

The values assigned to the key assumptions represent management's assessment of future trends as well as historical data in the industry which are based on both external and internal sources. In particular, the assessment is sensitive towards the fluctuation in world steel prices which impact the selling prices of the saleable products.

The Directors have also taken into consideration the action plans currently being pursued by Megasteel. The successful and timely execution of cost reduction measures by Megasteel is also expected to benefit the said subsidiary in terms of cost reduction and operational efficiency.

Premised on the above, the carrying amount of the plant was determined to be lower than the recoverable amount and no further impairment loss was recognised during year.

The Directors believe that no reasonably foreseeable changes in any of the above key assumptions would cause the carrying amount of the plant to materially exceed their recoverable amount.

5. **REVENUE**

An analysis of revenue is as follows:

	The Group		The Company	
	2015 RM′000	2014 RM′000	2015 RM′000	2014 RM'000
Sale of goods Revenue from:	2,670,628	4,384,042	-	_
Property development Sale of land under development	52,976	35,209	-	_
and completed property units	3,268	944	387	-
Gross rental income	1,384	1,384	-	_
Service rendered	54,155	60,767	-	_
Gross dividend income from:				
Associated companies	-	-	2,622	4,224
Subsidiary companies	_	-	-	902
Other investments	2	5	2	3
	2,782,413	4,482,351	3,011	5,129

6. LOSS FROM OPERATIONS

Loss from operations is arrived at after crediting/(charging) the following income/(expenses):

	The O	Group	The Co	mpany
	2015	2014	2015	2014
	RM'000	RM'000	RM'000	RM'000
Impairment losses no longer				
required for:				
Long-term investments	2,457	39	_	_
Trade and other receivables (Note 24)	5,005	983	_	_
Allowance no longer required for				
obsolescence of inventories	2,758	157	-	-
Inventories written down	(75,371)	(10,264)	-	-
Allowance for obsolescence				
of inventories	(13,256)	(1,306)	-	-
Property, plant and equipment				
written off	(382)	(116)	(1)	(15)
Impairment loss on amount owing				
by subsidiary companies no				
longer required (Note 25(a))	-	-	1,811	-
Impairment losses on investment in				
associated companies (Note 16)	(12,655)	-	-	-
Bad debts recovered	45	17	-	_
Fees paid/payable to external				
auditors:				
Statutory audit:				
Auditors of the Company:				
Current year	(864)	(860)	(120)	(115)
Underprovision in prior years	(6)	(11)	(5)	(8)
Other auditors:				
Current year	(94)	(72)	-	-
Rental income from premises	2,044	10,319	-	-
Rental expense of:				
Jetties and leasehold land	(4,817)	(4,817)	-	-
Premises	(902)	(759)	_	-
Plant, machinery and equipment	(9,715)	(10,366)	-	-
Gain/(Loss) on disposal of:				
Property, plant and equipment	1,241	584	_	48
Quoted investments	24	-	22	-
Unquoted investment	(837)	-	(837)	-
Gain/(Loss) on foreign exchange (net):				
Realised	2,464	(3,280)	(3,285)	(49)
Unrealised	(10,120)	2,099	(11,131)	17
Fair value adjustments on investment				
properties (Note 13)	378	472	-	_
Interest income from Housing				
Development Accounts	503	672	82	75
_				

6. LOSS FROM OPERATIONS (continued)

Share-based payments relating to options granted under the Executive Share Option Scheme of the Company during the current financial year amounted to RM274,000 (2014: RMNil).

Analysis of staff costs is as follows:

	The Group		The Company	
	2015	2014	2015	2014
	RM'000	RM'000	RM'000	RM'000
Salaries, bonuses and allowances	133,683	153,780	6,437	6,840
Defined contribution plans	14,621	15,348	694	842
	148,304	169,128	7,131	7,682

Included in staff costs are the remuneration of members of key management, other than the Directors of the Group and of the Company as disclosed in Note 7, as follows:

	The Group		
	2015 RM′000	2014 RM′000	
Salaries, bonuses and allowances Defined contribution plans	3,733 388	3,803 384	
	4,121	4,187	

The estimated monetary value of benefits-in-kind received and receivable by the key management personnel, other than the Directors of the Group and of the Company as disclosed in Note 7, otherwise than in cash from the Group amounted to RM55,992 (2014: RM67,399).

7. DIRECTORS' REMUNERATION

Directors' remuneration of the Group and of the Company classified into executive and non-executive Directors are as follows:

	The Group and The Company 2015 2 RM'000 RM'	
Executive Director: Fee Salary and other emoluments Defined contribution plans	25 986 118	25 865 104
	1,129	994
Non-executive Directors: Fees Salary and other emoluments	186	219 12
	186	231
Total	1,315	1,225

The estimated monetary value of benefits-in-kind received and receivable by the Directors otherwise than in cash from the Group and the Company amounted to RM99,796 (2014: RM97,127).

8. INVESTMENT INCOME

	The Group		The Company	
	2015 RM′000	2014 RM'000	2015 RM'000	2014 RM'000
Interest income from:				
Fixed deposits	10,947	12,382	240	208
Related parties	4,982	26,550	190	404
Long-term investments	188	1,098	-	539
Subsidiary companies	-	_	7,009	2,853
Others	3,290	1,634	-	—
	19,407	41,664	7,439	4,004

9. FINANCE COSTS

The Group		The Company	
2015 RM′000	2014 RM'000	2015 RM′000	2014 RM'000
14,875	22,658	11,834	10,560
1,246	2,190	-	-
4,532	5,169	-	-
942	1,172	361	201
9,534	11,040	12	23
4,053	7,057	-	_
5,024	6,979	15	66
10,548	12,960	-	_
50,754	69,225	12,222	10,850
	2015 RM'000 14,875 1,246 4,532 942 9,534 4,053 5,024 10,548	2015 2014 RM'000 RM'000 14,875 22,658 1,246 2,190 4,532 5,169 942 1,172 9,534 11,040 4,053 7,057 5,024 6,979 10,548 12,960	2015 2014 2015 RM'000 RM'000 RM'000 14,875 22,658 11,834 1,246 2,190 - 4,532 5,169 - 942 1,172 361 9,534 11,040 12 4,053 7,057 - 5,024 6,979 15 10,548 12,960 -

10. TAX (EXPENSE)/CREDIT

Tax (expense)/credit for the Group and the Company consists of:

	The Group		The Company	
	2015 RM′000	2014 RM'000	2015 RM′000	2014 RM'000
Estimated tax payable:				
Current year	(21,367)	(18,882)	-	(185)
Over/(Under)provision in prior years	10,066	(11,289)	7	(355)
	(11,301)	(30,171)	7	(540)
Deferred taxation (Note 20):				
Current year	1,796	20,730	-	-
Overprovision in prior years	492	11,841	-	_
	2,288	32,571	-	_
Total tax (expense)/credit	(9,013)	2,400	7	(540)
i				

The Budget 2015 announced on 25 October 2014 reduced the corporate income tax rate from 25% to 24% with effect from year of assessment 2016. Following this, the applicable tax rates to be used for the measurement of any applicable deferred tax will be the respective expected rates.

10. TAX (EXPENSE)/CREDIT (continued)

The tax (expense)/credit varied from the amount of tax (expense)/credit determined by applying the applicable income tax rate to loss before tax as a result of the following differences:

	The Group		The Company	
	2015 RM'000	2014 RM'000	2015 RM′000	2014 RM′000
Loss before tax	(278,853)	(580,786)	(24,678)	(50,741)
Tax credit at statutory tax				
rate of 25% (2014: 25%)	69,713	145,197	6,170	12,685
Tax effects of:				1.064
Non-taxable income	10,143	20,949	2,923	1,061
Non-deductible expenses	(102,127)	(74,063)	(7,185)	(10,587)
Tax effect on share in results of associated companies				
and joint venture	4,307	11,140	_	_
Deferred tax assets not recognised	(3,135)	(101,768)	(1,908)	(3,344)
Realisation of deferred tax assets				
previously not recognised	1,528	393	-	_
Over/(Under)provision in prior years:				
Income tax	10,066	(11,289)	7	(355)
Deferred taxation	492	11,841	-	-
	(9,013)	2,400	7	(540)

11. LOSS PER ORDINARY SHARE

(a) Basic loss per share

Basic loss per share of the Group is calculated by dividing loss for the year attributable to owners of the Company by the weighted average number of ordinary shares in issue during the year as follows:

	2015 RM′000	2014 RM′000
Loss attributable to owners of the Company	(254,821)	(505,946)
	2015 ′000	2014 ′000
Weighted average number of ordinary shares in issue Less: Effect of treasury shares	716,595 (968)	717,539 (526)
	715,627	717,013
	2015	2014
Basic loss per share (sen)	(35.61)	(70.56)

(b) Diluted loss per share

	2015 RM'000	2014 RM'000
Loss attributable to owners of the Company	(254,821)	(505,946)
	2015 ′000	2014 ′000
Adjusted weighted average number of ordinary shares in issue	715,627	717,013
	2015	2014
Diluted loss per share (sen)	(35.61)	(70.56)

The basic and diluted loss per share are the same for 2015 and 2014 as the Company has no dilutive potential ordinary shares as of the end of the reporting period.

The main features of the ESOS are set out in Note 28.

12. PROPERTY, PLANT AND EQUIPMENT

d
ō
Š.
G
- T.
ě
<u> </u>

Transfor to	Reclass- ification RM'000	77,101	305,051	136,598	466	07) 22,484 - 1,461,826	28,205	17,611	94) (8) – 74,778	1	87,616	71,615	107,100	1,884	- (22,476) - 161,238	
COST Transfor from	investment properties (Note 13) Write-offs RM'000 RM'000	I	I	240	I	- (22,307)	I	I	- (1,594)	- (3	I	I	I	I	I	
hancyT	Disposals (N	I	I	I	I	(76,483)	(247)	(1,182)	(4, 467)	(95)	I	I	I	(24)	I	
	Additions RM'000	I	84	1,338	I	22,675	I	1,660	5,018	292	I	I	I	184	37,570	
	As of 1 July 2013 RM'000	77,101	304,967	135,020	466	1,515,457	28,452	17,133	75,829	5,438	87,616	71,615	107,100	1,724	146,144	
The Group		Freehold land	Freehold buildings	Buildings under long lease	Buildings under short lease	Plant, machinery and equipment	Prime movers and trailers	Motor vehicles	Furniture and office equipment	Computer equipment	Floating cranes	Tug boats and barges	Infrastructure	Renovations	Construction work-in-progress	

LION INDUSTRIES CORPORATION BERHAD (415-D)

(Forward)

PROPERTY, PLANT AND EQUIPMENT (continued) 12.

d
ō
Š.
G
e
2

As of 30 June 2015 RM'000	77,101	305,155	133,880	466	1,496,492	26,415	17,414	69,067	6,150	87,616	74,179	107,100	1,892	141,030	2,543,957
Exchange Differences 30 RM'000	I	I	I	I	2,028	I	66	4	c	Ι	I	I	Ι	I	2,101
Transfer to assets held for sale (Note 27) RM'000	I	I	(3,887)	I	I	Ι	I	I	I	I	I	Ι	I	I	(3,887)
Reclass- ification RM′000	I	Ι	1,074	I	26,888	I	I	2,041	I	I	I	I	I	(30,003)	
COST Write-offs RM'000	I	I	I	I	(1, 218)	I	I	(10, 214)	(1)	Ι	I	I	I	I	(11,433)
Transfer to investment properties (Note 13) RM'000	I	I	(207)	I	I	I	I	I	Ι	I	I	I	I	I	(207)
Disposals RM′000	I	I	Ι	I	(5, 875)	(1,790)	(417)	(84)	(104)	I	I	Ι	I	(8)	(8,278)
Additions RM'000	I	104	302	I	12,843	Ι	154	2,542	648	I	2,564	Ι	8	9,803	28,968
As of 1 July 2014 RM'000	77,101	305,051	136,598	466	1,461,826	28,205	17,611	74,778	5,604	87,616	71,615	107,100	1,884	161,238	2,536,693
The Group	Freehold land	Freehold buildings	Buildings under long lease	Buildings under short lease	Plant, machinery and equipment	Prime movers and trailers	Motor vehicles	Furniture and office equipment	Computer equipment	Floating cranes	Tug boats and barges	Infrastructure	Renovations	Construction work-in-progress	Total

LION INDUSTRIES CORPORATION BERHAD (415-D)

(Forward)

12. PROPERTY, PLANT AND EQUIPMENT (continued)

•
5
5
Ū
e
두

	As of 30 June 2014 RM′000	I	159,487	91,373	466	882,615	16,498	10,594	57,983	4,012	18,433	39,687	35,700	1,225	I	1,318,073
	Exchange Differences RM'000	I	I	I	I	I	I	I	I	I	I	I	I	I	I	
Transfer to	for sale for sale (Note 27) RM'000	I	I	I	I	I	I	I	I	I	Ι	I	I	I	I	I
CIATION	Reclass- ification RM′000	I	I	I	I	(1,546)	Ι	1,546	I	I	I	Ι	Ι	I	Ι	I
ACCUMULATED DEPRECIATION Isfer from	Write-offs RM′000	I	I	I	I	(22, 228)	I	I	(1,572)	(16)	I	I	I	I	Ι	(23,816)
ACCUMUI Transfer from	properties (Note 13) RM'000	I	I	I	I	I	I	I	I	I	I	I	I	I	I	
	Disposals RM'000	I	I	I	I	(73, 218)	(247)	(1,094)	(4, 409)	(92)	I	I	I	(24)	Ι	(79,084)
	Change for the year RM'000	I	14,913	3,088	I	71,529	1,878	1,854	3,173	465	4,162	6,817	7,140	100	Ι	115,119
	As of 1 July 2013 RM′000	I	144,574	88,285	466	908,078	14,867	8,288	60,791	3,655	14,271	32,870	28,560	1,149	I	1,305,854
The Group		Freehold land	Freehold buildings	Buildings under long lease	Buildings under short lease	Plant, machinery and equipment	Prime movers and trailers	Motor vehicles	Furniture and office equipment	Computer equipment	Floating cranes	Tug boats and barges	Infrastructure	Renovations	Construction work-in-progress	Total

LION INDUSTRIES CORPORATION BERHAD (415-D)

(Forward)

12. PROPERTY, PLANT AND EQUIPMENT (continued)

<u>ī</u>
G
The

	As of 30 June 2015 RM'000	I	174,403	90,956	466	951,349	16,575	12,136	50,798	4,387	22,595	46,657	42,840	1,329	I	1,414,491	
	Exchange Differences RM′000	I	I	I	I	203	I	13	-	I	I	I	I	Ι	I	217	
Transfer to	assets held for sale (Note 27) RM'000	I	I	(2,960)	I	I	I	I	Ι	I	I	I	Ι	Ι	I	(2,960)	
CIATION	Reclass- ification RM'000	I	I	I	I	I	I	I	I	I	I	I	Ι	Ι	I	I	
ACCUMULATED DEPRECIATION ransfer to	Write-offs RM'000	I	I	I	I	(838)	I	I	(10, 213)	I	I	I	Ι	Ι	I	(11,051)	
ACCUMUL Transfer to	investment properties (Note 13) RM'000	I	I	(203)	I	I	I	I	I	I	I	I	I	Ι	I	(203)	
	Disposals RM'000	I	I	I	I	(1,657)	(1,790)	(311)	(26)	(102)	I	I	I	Ι	I	(3,936)	
	Change for the year RM′000	I	14,916	2,746	I	71,026	1,867	1,840	3,103	477	4,162	6,970	7,140	104	Ι	114,351	
	As of 1 July 2014 RM′000	I	159,487	91,373	466	882,615	16,498	10,594	57,983	4,012	18,433	39,687	35,700	1,225	I	1,318,073	
The Group		Freehold land	Freehold buildings	Buildings under long lease	Buildings under short lease	Plant, machinery and equipment	Prime movers and trailers	Motor vehicles	Furniture and office equipment	Computer equipment	Floating cranes	Tug boats and barges	Infrastructure	Renovations	Construction work-in-progress	Total	

(continued)
AND EQUIPMENT
, PLANT AND
PROPERTY,
12.

The Group	As of	ACCUMUL/ Charge for	ACCUMULATED IMPAIRMENT LOSSES Charge for As of Charge for	INT LOSSES Charge for	As of	NET BOOK VALUE As of	K VALUE As of
	1 July 2013 RM'000	the year RM′000	30 June 2014 RM′000	the year RM'000	30 June 2015 RM'000	30 June 2015 RM'000	30 June 2014 RM′000
Freehold land	1,754	I	1,754	I	1,754	75,347	75,347
Freehold buildings	I	Ι	I	Ι	I	130,752	145,564
Buildings under long lease	Ι	Ι	Ι	I	I	42,924	45,225
Buildings under short lease	I	Ι	I	I	I	I	I
Plant, machinery and equipment	478	I	478	I	478	544,665	578,733
Prime movers and trailers	3,215	I	3,215	I	3,215	6,625	8,492
Motor vehicles	I	I	I	I	I	5,278	7,017
Furniture and office equipment	I	I	I	I	I	18,269	16,795
Computer equipment	I	I	I	I	I	1,763	1,592
Floating cranes	I	I	I	I	I	65,021	69,183
Tug boats and barges	I	I	Ι	I	I	27,522	31,928
Infrastructure	I	Ι	I	I	I	64,260	71,400
Renovations	I	Ι	I	I	I	563	629
Construction work-in-progress	10,148	33,891	44,039	Ι	44,039	96,991	117,199
Total	15,595	33,891	49,486		49,486	1,079,980	1,169,134

NET

NET

12. PROPERTY, PLANT AND EQUIPMENT (continued)

The Company					
	As of 1 July 2013 RM'000	Additions RM'000	Disposal RM'000	Write-offs RM'000	As of 30 June 2014 RM'000
Motor vehicles	2,043	_	(1,054)	_	989
Furniture and office equipment	1,464	152	_	_	1,616
Computer equipment	2,825	151	(11)	(31)	2,934
Renovations	834	173	_	_	1,007
Total	7,166	476	(1,065)	(31)	6,546
			COST		
	As of 1 July 2014 RM'000	Additions RM'000	Disposal RM'000	Write-offs RM'000	As of 30 June 2015 RM'000
Motor vehicles	989	_	_	_	989
Furniture and office equipment	1,616	4	-	(1)	1,619

MOLUI VEHICIES	505	_	_	_	505
Furniture and office equipment	1,616	4	_	(1)	1,619
Computer equipment	2,934	489	—	-	3,423
Renovations	1,007	_	_	_	1,007
Total	6,546	493		(1)	7,038

	As of 1 July	y for the			As of 30 June	BOOK VALUE As of 30 June
	2013 RM'000	year RM'000	Disposal RM'000	Write-offs RM'000	2014 RM'000	2014 RM'000
Motor vehicles	1,513	205	(968)	_	750	239
Furniture and office equipment	1,323	37	-	-	1,360	256
Computer equipment	1,820	205	(10)	(16)	1,999	935
Renovations	260	98			358	649
Total	4,916	545	(978)	(16)	4,467	2,079

		ACCU	MULATED D	EPRECIATION		BOOK Value
	As of 1 July 2014 RM'000	Charge for the year RM'000	Disposal RM'000	Write-offs RM'000	As of 30 June 2015 RM'000	As of 30 June 2015 RM'000
Motor vehicles	750	134	_	_	884	105
Furniture and office equipment	1,360	37	_	_	1,397	222
Computer equipment	1,999	220	_	_	2,219	1,204
Renovations	358	101	_	_	459	548
Total	4,467	492			4,959	2,079

12. PROPERTY, PLANT AND EQUIPMENT (continued)

(a) As of 30 June 2015, the steel making plant of a subsidiary company located at Banting ("the Banting plant") with a carrying amount of RM331,120,000, net of accumulated impairment loss of RM49,486,000, (2014: RM367,726,000, net of accumulated impairment loss of RM49,486,000) has temporarily stopped production during the financial year. Following this, the Directors of the Company make an assessment of impairment for the plant as mentioned in Note 4(ii)(f).

In making this assessment, the Directors have also taken into consideration the action plans currently being pursued by Megasteel. The successful and timely execution of cost reduction measures by Megasteel is also expected to benefit the said subsidiary in terms of cost reduction and operational efficiency.

Premised on the above, the carrying amount of the plant was determined to be lower than the recoverable amount and no further impairment loss was recognised during year.

The Directors believe that no reasonably foreseeable changes in any of the above key assumptions would cause the carrying amount of the plant to materially exceed their recoverable amount.

- (b) As of 30 June 2015, the property, plant and equipment of certain subsidiary companies with carrying values totalling RM313.4 million (2014: RM1,023.2 million) have been charged as collaterals to certain financial institutions for the hire purchase obligations, finance lease payables and borrowings granted to the Group (Notes 30, 31 and 35).
- (c) Included in property, plant and equipment of the Group and of the Company are assets acquired under lease and hire-purchase arrangements with net book values of RM99,273,000 (2014: RM111,143,000) and RM105,000 (2014: RM239,000) respectively.

13. INVESTMENT PROPERTIES

	The Group	
	2015 RM′000	2014 RM'000
At beginning of year Fair value adjustments during the year (Note 6) Transfer from/(to) property, plant and equipment (Note 12) Transfer to assets classified as held for sale (Note 27)	4,244 378 4 (2,461)	4,012 472 (240) -
At end of year	2,165	4,244

The fair value of the investment properties is estimated by reference to market evidence of transaction prices for similar properties.

At the end of the reporting period, the fair value of the Group's investment properties are measured using Level 2 valuation technique as disclosed in Note 3. There were no transfer between Levels 2 and 3 during the financial year.

The rental income earned by the Group from its investment properties amounted to RM19,800 (2014: RM17,900). Direct operating expenses pertaining to the investment properties of the Group that generated rental income during the financial year amounted to RM1,033 (2014: RM1,800).

Direct operating expenses incurred by the Group for investment properties that did not generate any rental income during the financial year amounted to RM23,260 (2014: RM25,300).

As of 30 June 2015, all freehold and leasehold land and buildings of the Group included as part of investment properties with fair values totalling RM1,551,000 (2014: RM3,612,000) have been charged as collaterals to certain local banks for the bank overdrafts and other credit facilities granted to the Group (Notes 30 and 35).

Investment properties amounting to RM1,551,000 (2014: RM3,612,000) for the Group are held under leasehold interest.

14. PREPAID LAND LEASE PAYMENTS

	The Group		
	2015 RM′000	2014 RM'000	
Cost:			
At beginning and end of year	83,749	83,749	
Cumulative amortisation:			
At beginning of year	35,874	34,036	
Amortisation for the year	1,836	1,838	
At end of year	37,710	35,874	
Net book value	46,039	47,875	

Prepaid land lease payments relate to lease of land for the Group's factory buildings, office complexes and warehouses located in the Mukim of Bukit Raja, Klang, Selangor and Pasir Gudang Industrial Estate, Johor and the leases will expire between the years 2025 and 2097. The Group does not have an option to purchase the leased land upon the expiry of the lease period.

Prepaid land lease payments are amortised over the lease terms of the land/rights.

As of 30 June 2015, certain parcels of leasehold land of the Group with carrying values totalling RM18.5 million (2014: RM47.9 million) have been charged as collaterals to certain financial institutions for the borrowings granted to the Group (Notes 30 and 35).

15. LAND HELD FOR PROPERTY DEVELOPMENT AND PROPERTY DEVELOPMENT COSTS

(a) Land Held for Property Development

	The Group		The Company	
	2015 RM'000	2014 RM'000	2015 RM′000	2014 RM'000
At beginning of year: Land costs Development costs	37,409 6,375	37,409 6,292	53 60	53 60
	43,784	43,701	113	113
Costs incurred: Development costs	35	83	5	_
Costs transferred to property development costs (Note 15(b)) Land costs Development costs	(5,565) (506)			
	(6,071)	-	-	_
Costs recognised as expenses in profit or loss during the financial year:				
Land costs Development costs	(40) (52)		(40) (52)	
_	(92)		(92)	
At end of year: Land costs Development costs -	31,804 5,852	37,409 6,375	13 13	53 60
-	37,656	43,784	26	113
Accumulated impairment losses: At beginning of year Transferred to property development costs	(9,478)	(9,478)	_	_
(Note 15(b))	4,943	-	_	_
At end of year	(4,535)	(9,478)	-	
- Net	33,121	34,306	26	113
-				

15. LAND HELD FOR PROPERTY DEVELOPMENT AND PROPERTY DEVELOPMENT COSTS (continued)

(b) Property Development Costs

	The Group	
	2015 RM′000	2014 RM′000
At beginning of year:	r	
Land costs Development costs	55,068 90,191	55,068 70,476
	145,259	125,544
Costs incurred:		
Land costs	_	_
Development costs	28,540	19,715
	28,540	19,715
Transferred from land held for property development (Note 15(a))		
Land costs	5,565	-
Development costs	506	-
	6,071	
At end of year:		
Land costs	60,633	55,068
Development costs	119,237	90,191
	179,870	145,259
Costs recognised as expenses in profit or loss:		
Previous years	(77,921)	(57,206)
Current year	(34,046)	(20,715)
	(111,967)	(77,921)
Accumulated impairment losses:		
At beginning of year	(8,445)	(8,445)
Transferred from land held for property development (Note 15(a))	(4,943)	-
At end of year	(13,388)	(8,445)
Net	54,515	58,893

Included in the current additions to property development costs are the following:

	2015 RM'000	2014 RM'000
Interest expense on term loan	251	457

16. INVESTMENT IN SUBSIDIARY COMPANIES

	The Company	
	2015 RM'000	2014 RM'000
Shares quoted in Malaysia: At beginning and end of year	42,232	42,232
Unquoted shares in Malaysia: At cost Deemed capital contribution	309,495 13,629	309,495 13,629
Accumulated impairment losses	323,124 (174,811)	323,124 (174,811)
Total	148,313 	148,313 190,545
Market value of quoted shares	30,461	46,932

During the current financial year, the Directors reviewed the Company's investment in subsidiary companies for indication of impairment and concluded that no additional impairment loss is required.

Acquisition of subsidiary company

During the financial year, Sucorp Enterprise Sdn Bhd, a wholly-owned subsidiary of the Company, acquired the entire issued and paid-up capital of Lion Group Management Services Sdn Bhd ("LGMS") (formerly known as Sebayu Ekuiti Sdn Bhd) for a cash consideration of RM2.00. LGMS is a company incorporated under the Companies Act, 1965 on 27 February 2015. As at the financial year end, LGMS has an authorised share capital of RM400,000 comprising 400,000 ordinary shares of RM1.00 each of which two ordinary shares have been issued and fully paid-up and has not commenced operations.

During the financial year, Gama Harta Sdn Bhd, a wholly-owned subsidiary company of Lion Forest Industries Berhad ("LFIB"), completed the acquisition of the remaining 30% equity interest in Brands Pro Management Sdn Bhd ("Brands Pro") for a cash consideration of RM0.3 million. Consequently, Brands Pro became a wholly-owned subsidiary company of LFIB.

The fair values of the assets acquired and the liabilities assumed, and the post acquisition results of the above subsidiary companies are not material to the Group.

As of 30 June 2015, the investment in quoted subsidiary company of the Company with carrying value of RM41,973,000 (2014: RM41,973,000) has been pledged as collaterals to certain financial institutions for the borrowings granted to the Company (Notes 30 and 35).

16. INVESTMENT IN SUBSIDIARY COMPANIES (continued)

Composition of the Group

Information about the composition of the Group at the end of the reporting period is as follows:

Principal activity	Place of Number of wholly- incorporation owned subsidary and operation companies		ubsidary	Number of non wholly-owned subsidary companies	
		2015	2014	2015	2014
Property development Manufacture and sale and	Malaysia	8	8	2	2
distribution of steel products Manufacture and sale and	Malaysia	_	_	3	3
distribution of other products Investment and development	Malaysia	-	_	6	6
in agriculture	Cambodia	_	-	23	23
Investment holding	British Virgin Islands	_	-	27	27
Others	Malaysia	25	24	24	24
Others	Other countries			10	10
		33	32	95	95

Non-Controlling Interests in Subsidiary Companies

The Group's subsidiary company that has material non-controlling interests ("NCI") is LFIB.

	Percentage of ownership interests held by NCI	Loss allocated to NCI RM'000	Accumulated NCI RM'000
2015 LFIB Other individually immaterial subsidiary companies with NCI	27%	(27,115) (5,930)	240,715 46,194
		(33,045)	286,909
2014 LFIB Other individually immaterial subsidiary companies with NCI	27%	(67,631) (4,809) (72,440)	260,947 54,318 315,265

16. INVESTMENT IN SUBSIDIARY COMPANIES (continued)

Non-Controlling Interest in Subsidiary Companies (continued)

Summarised financial information in respect of each of the Group's subsidiary company that has material noncontrolling interests is set out below. The summarised financial information below represents amounts before intragroup eliminations.

	LFIB	
	2015 RM′000	2014 RM'000
Non-current assets Current assets Non-current liabilities Current liabilities	395,215 646,616 (1,594) (128,400)	122,260 1,047,450 (1,801) (174,963)
Total equity	911,837	992,946
Equity attributable to owners of the Company Non-controlling interests	887,462 24,375	962,049 30,897
	911,837	992,946
Revenue Loss for the year	721,449 (104,552)	817,922 (250,006)
Loss attributable to: Owners of the Company Non-controlling interests	(99,968) (4,584)	(249,339) (667)
	(104,552)	(250,006)
Other comprehensive income attributable to: Owners of the Company Non-controlling interests	24,308 966	2,822 351
	25,274	3,173
Total comprehensive loss attributable to: Owners of the Company Non-controlling interests	(75,660) (3,618)	(246,517) (316)
	(79,278)	(246,833)
Dividends paid to non-controlling interests		942
Net cash (outflow)/inflow from: Operating activities Investing activities Financing activities Net cash inflow/(outflow)	(6,330) 52,447 (3,899) 42,218	(32,247) (27,135) 13,732 (45,650)
riet cash mhow/(outhow)	42,210	(43,030)

17. INVESTMENT IN ASSOCIATED COMPANIES

	The Group		The Co	ompany
	2015 RM′000	2014 RM'000	2015 RM'000	2014 RM'000
At cost:				
Quoted investments	191,760	389,885	64,394	67,367
Unquoted investments	139,641	139,641	38,054	38,054
-	331,401	529,526	102,448	105,421
Share in post-acquisition results				
and reserves less dividends received	488,170	344,559	-	-
Accumulated impairment losses (Note 6)	(12,655)	_	-	
	806,916	874,085	102,448	105,421
-				
Market value of quoted investments	389,881	598,575	98,345	152,892

Summarised financial information in respect of the Group's material associated company, Parkson Holdings Berhad ("Parkson") and reconciliation of the information of the carrying amount to the Group's interest in the associated companies, are set out below:

2015	Parkson RM'000	Other individually immaterial associated companies RM'000	Total RM'000
Summarised financial information			
Proportion of the Group's effective ownership interest	21%		
Assets and Liabilities Current assets Non-current assets Current liabilities Non-current liabilities Non-controlling interests Net assets	3,853,769 5,994,083 (3,008,762) (2,550,344) (1,635,484) 2,653,262	562,591 224,295 (502,440) (9,247) (2,010) 273,189	4,416,360 6,218,378 (3,511,202) (2,559,591) (1,637,494) 2,926,451
Results Revenue Profit/(Loss) for the year Other comprehensive loss for the year Total comprehensive loss for the year Group's share of profit/(loss) of associated companies Dividend received from associated companies	3,738,216 43,516 (165,417) (121,901) 7,319 –	523,565 (119,480) - (119,480) (45,164) 4,054	4,261,781 (75,964) (165,417) (241,381) (37,845) 4,054
Reconciliation of net assets to carrying amount Group's share of net assets Other adjustments Carrying amount in the statements of financial position	557,185 136,459 693,644	113,272 113,272	670,457 136,459 806,916

17. INVESTMENT IN ASSOCIATED COMPANIES (continued)

2014	Parkson RM'000	Other individually immaterial associated companies RM'000	Total RM′000
Summarised financial information			
Proportion of the Group's effective ownership interest	19%		
Assets and Liabilities Current assets Non-current assets Current liabilities Non-current liabilities Non-controlling interests Net assets	3,993,828 4,474,975 (2,236,445) (2,038,849) (1,604,685) 2,588,824	2,310,903 3,922,951 (4,200,227) (1,302,716) 1,616 732,527	6,304,731 8,397,926 (6,436,672) (3,341,565) (1,603,069) 3,321,351
Results Revenue Profit/(Loss) for the year Other comprehensive (loss)/income for the year Total comprehensive income/(loss) for the year Group's share of profit of associated companies Dividend received from associated companies	3,553,882 240,388 (2,680) 237,708 25,476 –	3,926,836 (805,700) 5,306 (800,394) 561 6,371	7,480,718 (565,312) 2,626 (562,686) 26,037 6,371
Reconciliation of net assets to carrying amount Group's share of net assets Other adjustments	490,582 230,760	152,743	643,325 230,760
Carrying amount in the statements of financial position	721,342	152,743	874,085

The carrying value of the Group's investment in associated companies is represented by:

	The Group	
	2015 RM'000	2014 RM'000
Share of net assets (excluding goodwill) Share of goodwill of associated companies	476,311 330,605	620,879 253,206
	806,916	874,085

17. INVESTMENT IN ASSOCIATED COMPANIES (continued)

The Group's share in losses of certain associated companies has been recognised to the extent of the carrying amount of the investments. The cumulative and current year's unrecognised share of losses are as follows:

	The Group		
	2015 RM′000	2014 RM'000	
At beginning of year Diluted Current year	(316,450) 265,152 (201,945)	(225,499) _ (90,951)	
At end of year	(253,243)	(316,450)	

As of 30 June 2015, the investment in quoted associated companies of the Group and of the Company with carrying value of RM113,169,000 and RM64,394,000 (2014: RM116,142,000 and RM67,326,000) respectively has been pledged as collaterals to certain financial institutions for the borrowings granted to the Group (Notes 30 and 35).

18. INVESTMENT IN JOINT VENTURE

	The Group	
	2015 RM′000	2014 RM'000
Unquoted shares: At cost Share in post-acquisition results less dividend received	125 9,450	125 56,849
	9,575	56,974

Details of the joint venture are as follows:

Name of Joint Venture	Financial Year End	Country of Incorporation	0		Principal Activity
			2015 %	2014 %	
Mergexcel Property Development Sdn Bhd	31 March	Malaysia	49	49	Property development

The joint venture is audited by a firm of auditors other than the auditors of the Company.

18. INVESTMENT IN JOINT VENTURE (continued)

The summarised unaudited financial information in respect of the Group's joint venture is set out below:

	The Group		
	2015	2014	
	RM'000	RM'000	
Assets and Liabilities			
Current assets	52,481	139,220	
Non-current assets	146	2,752	
Current liabilities	(20,679)	(40,536)	
Net assets	31,948	101,436	
Results			
Revenue	79,636	49,868	
Profit for the year	30,513	33,485	
Group's share of profit of joint venture	7,921	18,524	
Dividend received from joint venture	55,320	49,788	

	The Group	
	2015 RM′000	2014 RM'000
Reconciliation of net assets to carrying amount Group's share of net assets Other adjustments	16,814 (7,239)	56,974 _
Carrying amount in the statements of financial position	9,575	56,974

The above profit for the year including the following:

	The Group	
	2015 RM′000	2014 RM'000
Depreciation of property, plant and equipment	2	2
Interest income	2,666	3,567
Finance cost		838

Amount owing by joint venture arose mainly from advances granted and payments made on behalf of the joint venture. The said amount is interest-free (2014: interest-free) and repayable on demand.

19. LONG-TERM INVESTMENTS

	The Group		The Company	
	2015 RM'000	2014 RM′000	2015 RM′000	2014 RM'000
Available-for-sale investments Quoted investments in Malaysia: At fair value				
Shares Warrants	18,167 46	18,904 460	3,446 19	48 194
	18,213	19,364	3,465	242
Quoted investments outside Malaysia: Shares - at fair value Unquoted investments:	239	257	59	59
Shares - at cost	1,375	1,375	400	400
-	19,827	20,996	3,924	701
Held-to-maturity investments At amortised cost Unquoted bonds, adjusted for accretion of interest	73,410	75,867		
Less: Accumulated impairment losses	(73,410)	(75,867)	-	-
Loans and receivables At amortised cost: Unquoted Redeemable Convertible	-	-	-	
Secured Loan Stocks ("RCSLS")* Less: Accumulated impairment losses	-	11,860 (8,065)	-	6,633 (4,546)
Redeemable within one year (Note 23)	-	3,795 (3,795)	-	2,087 (2,087)
	-	-	-	-
Total	19,827	20,996	3,924	701

* Represents RCSLS issued by Lion Corporation Berhad.

During the current financial year, the Directors reviewed the Group's and the Company's long-term investments for indication of impairment and concluded that the carrying amounts are in excess of their recoverable amounts. Accordingly, the Directors have made an impairment loss amounting to RM7,998,000 (2014: RM69,941,000) and RM185,000 (2014: RM4,616,000) in profit or loss of the Group and of the Company respectively.

The investment of the Company and of certain subsidiary companies in unquoted bonds and RCSLS bore a yield-to-maturity at rates ranging from 4.00% to 7.00% per annum respectively.

20. DEFERRED TAX ASSETS/(LIABILITIES)

Deferred tax assets/(liabilities) of the Group and of the Company are as follows:

	The Group		The Company	
	2015 RM′000	2014 RM'000	2015 RM′000	2014 RM'000
At beginning of year Transfer to/(from) profit or loss (Note 10):	80,859	48,288	-	_
Property, plant and equipment Others Unused tax losses and unabsorbed	8,078 (4,687)	9,300 9,208	66 -	(27)
capital allowances	(1,103)	14,063	(66)	27
	2,288	32,571	_	_
At end of year	83,147	80,859		_

Certain deferred tax assets and liabilities have been offset in accordance with the Group's and the Company's accounting policy. The following is the analysis of the deferred tax balances (after offsetting) for the statements of financial position purposes:

	The Group		The Company	
	2015	2014	2015	2014
	RM′000	RM'000	RM′000	RM'000
Deferred tax assets	106,138	105,986	-	-
Deferred tax liabilities	(22,991)	(25,127)	-	
	83,147	80,859	_	

Deferred tax assets/(liabilities) presented in the statements of financial position are in respect of the tax effects of the following:

	The Group		The Company	
	2015 RM′000	2014 RM'000	2015 RM′000	2014 RM'000
Deferred tax assets Temporary differences arising from:				
Others Unused tax losses and unabsorbed	22,496	26,475	-	-
capital allowances	191,039	192,142	400	334
	213,535	218,617	400	334
Offsetting	(107,397)	(112,631)	(400)	(334)
Deferred tax assets (after offsetting)	106,138	105,986	_	_

20. DEFERRED TAX ASSETS/(LIABILITIES) (continued)

	The Group		The Co	The Company	
	2015 RM′000	2014 RM'000	2015 RM'000	2014 RM'000	
Deferred tax liabilities Temporary differences arising from: Property, plant and equipment Others	124,556 5,832	132,634 5,124	400 	334	
Offsetting	130,388 (107,397)	137,758 (112,631)	400 (400)	334 (334)	
Deferred tax liabilities (after offsetting)	22,991	25,127	_		

As mentioned in Note 3, the tax effects of deductible temporary differences, unused tax losses and unused tax credits which would give rise to net deferred tax assets are recognised to the extent that it is probable that future taxable profits will be available against which the deductible temporary differences, unused tax losses and unused tax credits can be utilised. As of 30 June 2015, the estimated amount of temporary differences, unused tax losses and unabsorbed capital allowances, for which the tax effects are not recognised in the financial statements due to uncertainty of its realisation, is as follows:

	The Group		The Company	
	2015	2014	2015	2014
	RM'000	RM'000	RM'000	RM'000
Temporary differences arising from:				
Property, plant and equipment	(16)	14	-	-
Trade and other receivables	423,870	419,221	-	-
Property development activities	2,765	6,159	-	-
Others	8,180	9,598	-	_
Unused tax losses and unabsorbed				
capital allowances	111,770	105,149	57,757	50,125
	546,569	540,141	57,757	50,125

The availability of the unused tax losses and unabsorbed capital allowances for offsetting future taxable profits of the Company and of the subsidiary companies are subject to the agreement with the tax authorities.

21. GOODWILL

	The Group	
	2015 RM'000	2014 RM′000
Goodwill on consolidation: At beginning and end of year	131,644	131,644
Cumulative impairment loss: At beginning and end of year	(1,201)	(1,201)
Net	130,443	130,443

21. GOODWILL (continued)

Goodwill acquired in business combinations is allocated, at acquisition date, to cash-generating units ("CGU") that are expected to benefit from that business combination. Goodwill has been allocated to the steel operations of the Group.

The Group tests goodwill annually for impairment or more frequently if there are indications that goodwill might be impaired.

The recoverable amount of the CGU is determined from value-in-use calculation. The key assumptions for the value-in-use calculation are those regarding the discount rate, growth rates and expected changes to selling prices and direct costs during the period. Management estimates discount rate using pre-tax rate that reflects current market assessments of the time value of money and the risks specific to the CGU. The growth rates and changes in selling prices and direct costs are based on expectations of future changes in the market.

The Group prepares cash flow forecasts derived from the most recent financial budgets approved by management for the next 2 years and extrapolates cash flows for the following 3 years based on estimated growth rate of 4% (2014: 4%) per annum. The discount rate used is 12% (2014: 12%) per annum.

The Directors believe that any reasonably possible change in the key assumptions on which recoverable amount is based would not cause the aggregate carrying amount to exceed the aggregate recoverable amount of the CGU.

22. INVENTORIES

Inventories consist of the following:

	The	Group	The Co	The Company	
	2015 RM′000	2014 RM'000	2015 RM′000	2014 RM'000	
Property:					
Completed units for sale	38,250	9,697	43	43	
Products at cost:					
Raw materials	149,343	218,844	-	-	
Finished goods	284,857	284,101	-	-	
General and consumable stores	152,609	172,878	-	-	
Trading merchandise	9,802	12,026	-	-	
Goods-in-transit	-	137,254	_	_	
Less: Allowance for obsolescence	596,611	825,103	-	-	
of inventories	(27,332)	(16,945)	-	_	
	569,279	808,158			
Net	607,529	817,855	43	43	

Certain of the Group's inventories with carrying values totalling RM338.23 million (2014: RM789.81 million) have been pledged as collaterals to certain financial institutions for the borrowings granted to the Group (Notes 30 and 35) and for trade financing arrangement with a third party (Note 33(a)).

During the current financial year, the Group's inventories amounting to RM111,000 (2014: RM612,000) were written off against allowance for inventories obsolescence.

23. SHORT-TERM INVESTMENTS

	The Group		The Company	
	2015 RM′000	2014 RM'000	2015 RM′000	2014 RM'000
Loans and receivables At amortised cost RCSLS, redeemable				
within one year (Note 19)		3,795		2,087
		3,795	_	2,087

24. TRADE RECEIVABLES, OTHER RECEIVABLES, DEPOSITS AND PREPAYMENTS

(a) Trade receivables

	The	The Group		ompany
	2015 RM'000	2014 RM'000	2015 RM′000	2014 RM'000
Non-Current Trade receivables Less: Accumulated	635,637	599,177	_	_
impairment losses	(293,837)	(294,332)	-	_
	341,800	304,845	-	_
Current				
Trade receivables Less: Accumulated	229,151	344,514	349	-
impairment losses	(22,427)	(23,170)	_	_
	206,724	321,344	349	_
Net	548,524	626,189	349	

Trade receivables of the Group comprise amounts receivable for the sale of goods and services rendered. Trade receivable of the Company comprises amounts receivable for the sale of land held for development. Trade receivables disclosed above are classified as loans and receivables and are therefore measured at amortised cost.

The credit period granted to customers ranges from 30 to 90 days (2014: 30 to 90 days). Impairment losses are recognised against trade receivables that are past due based on estimated irrecoverable amounts determined by reference to past default experience of the counterparty and an analysis of the counterparty's current financial position.

The Group has trade receivables amounting to RM371.14 million (2014: RM329.35 million) that are past due at the end of the reporting period but against which the Group has not recognised impairment losses as the amounts are still considered recoverable. The Group does not have any collateral over these balances except for a collateral obtained as security for the trade receivables due from Lion DRI Sdn Bhd of RM40,000,000 (2014: RMNil) during the current financial year.

(a) Trade receivables (continued)

The table below is an analysis of trade receivables at the end of the reporting period:

	The Group		The Company	
	2015 RM′000	2014 RM'000	2015 RM′000	2014 RM'000
Neither past due nor impaired 31 – 60 days past due	177,387	296,838	349	_
but not impaired 61 – 90 days past due	63,094	98,222	-	-
but not impaired 91 – 120 days past due	48,282	70,773	-	-
but not impaired More than 120 days past	6,262	59,057	-	_
due but not impaired	253,499	101,299		
	548,524	626,189	349	_
Past due and impaired	316,264	317,502		
Total trade receivables	864,788	943,691	349	_

Movements in the accumulated impairment losses are as follows:

	The Group	
	2015 RM′000	2014 RM'000
At beginning of year Impairment loss recognised during the year Amount recovered during the year Amount written off during the year	317,502 4,769 (3,687) (2,320)	61,632 256,951 (582) (499)
At end of year	316,264	317,502

In determining the recoverability of trade receivables, the Group considers any change in the credit quality of the trade receivables from the date credit was initially granted up to the end of the reporting period.

(a) Trade receivables (continued)

As of 30 June 2015, the Group has trade receivables due from the following two related parties, Megasteel and Lion DRI, where the ability of Lion DRI to generate sufficient cash flows to repay its debt to the Group is highly dependent upon the performance of Megasteel:

	The Group		
	2015 RM′000	2014 RM'000	
Megasteel Lion DRI	491,862 143,775	517,692 81,485	
Less: Accumulated impairment losses	635,637 (293,837)	599,177 (294,332)	
Net	341,800	304,845	
Concentration of credit risk	62%	49%	
<u>Past due but not impaired:</u> Megasteel Lion DRI	248,568 39,541 288,109	253,124 40,532 293,656	
	200,105	255,050	

In considering the amount of allowance for impairment loss on the debts due from these related parties, the Directors have assumed that Megasteel will successfully implement its turnaround plans as disclosed in Note 4(ii)(d). As at the date of this report, the proposed plans are still ongoing. However, the Directors have a reasonable expectation that Megasteel will make its best efforts to execute the action plans so that it will be able to continue in operational existence for the foreseeable future and be able to generate the required cash flows to meet its obligations as and when they fall due. As such, the Directors are of the opinion that the debts outstanding from these related parties, net of allowance is recoverable.

The currency profile of trade receivables is as follows:

	The Group		The Company	
	2015 RM′000	2014 RM'000	2015 RM′000	2014 RM'000
Ringgit Malaysia	547,277	567,968	349	-
United States Dollar Singapore Dollar	1,247	55,181 3,040	-	_
	548,524	626,189	349	_

As of 30 June 2015, the trade receivables of the Group amounting to RM49.2 million (2014: RM259.43 million) have been pledged as collaterals to certain financial institutions, by way of a floating charge, for the borrowings obtained by the Group (Notes 30 and 35).

(b) Other receivables, deposits and prepayments

	The Group		The Co	The Company	
	2015 RM′000	2014 RM′000	2015 RM′000	2014 RM'000	
Non-Current Other receivables	370,519	362,855	_	_	
Less: Accumulated impairment losses	(180,300)	(181,428)	-	-	
	190,219	181,427	_	_	
Current Other receivables Less: Accumulated	115,745	145,431	11,203	14,645	
impairment losses	(24,513)	(26,992)	(940)	(940)	
	91,232	118,439	10,263	13,705	
Tax recoverable Refundable deposits Prepayments	6,281 102,912 69,540 269,965	3,490 86,223 62,892 271,044	143 693 3,009 14,108	226 679 4,334 18,944	
	460,184	452,471	14,108	18,944	

Movements in the accumulated impairment losses are as follows:

	The	Group	The Company	
	2015 RM'000	2014 RM'000	2015 RM′000	2014 RM'000
At beginning of year Impairment losses recognised	208,420	24,564	940	940
during the year Amount recovered	491	187,692	-	-
during the year Amount written off	(1,318)	(401)	_	-
during the year	(2,780)	(3,435)	-	-
At end of year	204,813	208,420	940	940

(b) Other receivables, deposits and prepayments (continued)

In determining the recoverability of other receivables, the Group considers any change in the credit quality of the other receivables from the date credit was initially granted up to the end of the reporting period.

As of 30 June 2015, the Group has other receivables due from these related parties:

	The Group	
	2015	2014
	RM'000	RM'000
Other receivables		
Megasteel	48,558	48,560
Lion DRI	49,781	42,115
Graimpi Sdn Bhd ("Graimpi")	272,180	272,180
	370,519	362,855
Less: Accumulated impairment losses	(180,300)	(181,428)
	190,219	181,427
Concentration of credit risk	68%	61%

The ability of Lion DRI and Graimpi to generate sufficient cash flows to repay their debts to the Group is highly dependent upon the performance of Megasteel. Hence, the collectability of the debts outstanding from these related parties are subject to the successful implementation of turnaround plans by Megasteel based on the assumptions as disclosed in Note 4(ii)(d).

- (i) As of 30 June 2015, other receivables, deposits and prepayments of the Group with carrying values of RM56.30 million (2014: RM142.61 million) have been pledged as collaterals to certain financial institutions, by way of a floating charge, for the borrowings obtained by the Group (Notes 30 and 35).
- (ii) Included in other receivables of the Group is an amount of:
 - (a) RM272.18 million (2014: RM272.18 million) due from Graimpi, represents debts novated from Lion DRI, which bear interest at 8.85% per annum.

At the end of the reporting period, the Group recognised an impairment loss amounting to RM136.09 million (2014: RM136.09 million) on the said outstanding receivables due from Graimpi.

(b) Other receivables, deposits and prepayments (continued)

- (ii) Included in other receivables of the Group is an amount of: (continued)
 - (b) RM4.40 million (2014: RM8.67 million) due from Akurjaya Sdn Bhd ("Akurjaya"), a related party, represents a reimbursement for amounts incurred by the Group in the proposed acquisition of PT Varita Majutama pursuant to the share sale agreement entered into between Akurjaya and LFIB for the disposal of the entire equity interest in LFIB Plantations Sdn Bhd (now known as Lion Agriculture (Indonesia) Sdn Bhd) together with the proposed investment in PT Varita Majutama to Akurjaya. The said amount bears interest of 1% (2014: 1%) above base lending rate per annum.

During the current financial year, a total repayment of RM4.8 million was made by Akurjaya to the Group.

The said amount was rescheduled to be settled by 31 October 2015.

- (c) RM48.56 million (2014: RM48.56 million) represents deferred cash payment receivable from Megasteel pursuant to a settlement scheme implemented to settle its outstanding trade amount in the previous financial years. At the end of the reporting period, the Group recognised an impairment loss amounting to RM23.15 million (2014: RM24.28 million) on the said outstanding receivables due from Megasteel.
- (d) RM49.78 million (2014: RM42.12 million) due from Lion DRI, are unsecured, interest-free and repayable on demand.

At the end of the reporting period, the Group recognised an impairment loss amounting to RM21.06 million (2014: RM21.06 million) on the said outstanding receivables due from Lion DRI.

- (iii) Included in refundable deposits of the Group are refundable deposits totalling RM97.12 million (2014: RM79.89 million) paid by the Group for the agriculture project in Cambodia, which are mainly for the land clearing, purchase of plant and machinery and the procurement of economic land concession.
- (iv) The currency profile of other receivables, tax recoverable, refundable deposits and prepayments is as follows:

2015 RM'000 323,847	2014 RM'000 315,253	2015 RM'000	2014 RM'000
323,847	315 253	1/ 109	10.011
	515,255	14,108	18,944
129,962	123,328	_	_
3,873	5,802	-	_
40	4,937	-	_
2,462	3,151	-	-
460,184	452,471	14,108	18,944
	3,873 40 2,462	3,873 5,802 40 4,937 2,462 3,151	3,873 5,802 - 40 4,937 - 2,462 3,151 -

25. RELATED COMPANY TRANSACTIONS

(a) Amount owing by/to subsidiary companies

Amount owing by/to subsidiary companies comprises:

	The Group		
	2015 RM'000	2014 RM'000	
Amount owing by subsidiary companies Less: Accumulated impairment losses Net	1,259,096 (172,655) 1,086,441	1,224,234 (174,466) 1,049,768	
Amount owing to subsidiary companies	183,657	155,734	

Movement in the accumulated impairment losses is as follows:

	The Company	
	2015	
	RM'000	RM'000
At beginning of year	174,466	141,781
Impairment losses recognised during the year	-	32,685
Allowance for amount owing by subsidiary		
companies no longer required (Note 6)	(1,811)	
At end of year	172,655	174,466

Amount owing by subsidiary companies arose mainly from inter-company advances, expenses paid on behalf and novation of debts, is either interest-free or bears interest at 8% (2014: 8%) per annum and repayable on demand.

Amount owing to subsidiary companies which arose mainly from inter-company advances, expenses paid on behalf and novation of debts, is interest-free (2014: interest-free) and repayable on demand.

The currency profile of amount owing by subsidiary companies is as follows:

	The Company		
	2015 RM′000	2014 RM'000	
Ringgit Malaysia Singapore Dollar	1,084,906 1,529	1,049,768	
United States Dollar	6 1,086,441	1,049,768	

25. RELATED COMPANY TRANSACTIONS (continued)

(a) Amount owing by/to subsidiary companies (continued)

The currency profile of amount owing to subsidiary companies is as follows:

	The Company		
	2015	2014	
	RM′000	RM'000	
Ringgit Malaysia	163,753	136,747	
Singapore Dollar	11,068	10,150	
Chinese Renminbi	8,836	8,836	
United States Dollar		1	
	183,657	155,734	

(b) Amount owing by associated companies

	The Group		
	2015 RM′000	2014 RM'000	
Amount owing by associated companies Less: Accumulated impairment losses	24,487 (24,465)	35,216 (24,465)	
Net	22	10,751	

Movement in the accumulated impairment losses is as follows:

	The	Group
	2015 RM′000	2014 RM'000
At beginning and end of year	24,465	24,465

Amount owing by associated companies, which arose from trade and advances, is interest-free (2014: bore interest at 8% per annum) and repayable on demand.

The currency profile of amount owing by associated companies is as follows:

	The	Group
	2015 RM′000	2014 RM'000
Singapore Dollar	22	10,751

The Group The Company 2015 2014 2014 2015 RM'000 RM'000 RM'000 RM'000 Deposits with licensed banks and financial institutions: Restricted 36,190 174,156 2,708 2,628 Unrestricted (Note 37) 142,390 93,589 300 3,200 178,580 267,745 3,008 5,828 Housing Development Accounts (Note 37) 29,229 26,857 3,877 3,795 Cash and bank balances: Restricted 103 103 1,716 4,150 Unrestricted (Note 37) 137,490 401 440 163,622 347,015 462,374 7,389 10,166

26. DEPOSITS, CASH AND BANK BALANCES

The Housing Development Accounts are maintained in accordance with Section 7(A) of the Housing Developers (Control and Licensing) Act, 1966. These accounts, which consist of monies received from purchasers, are for the payment of property development expenditure incurred. The surplus monies, if any, will be released to the Company and certain subsidiary companies upon the completion of the property development projects and after all property development expenditure have been fully settled.

Included in deposits with licensed banks and financial institutions, and cash and bank balances are the following:

- (a) amount totalling RM37.91 million (2014: RM47.55 million) and RM2.81 million (2014: RM2.73 million) of the Group and of the Company, respectively, which have been earmarked for the purposes of repayment of the borrowings (Notes 30 and 35) and pledged as collaterals for bank guarantees granted.
- (b) an amount of RMNil (2014: RM130.76 million) of the Group held under Escrow Account for the purpose of indemnifying Sabah Forest Industries Sdn Bhd ("SFI") and the purchasers of SFI for the legal claims (Note 40(b)).

The average effective interest rates during the financial year are ranged as follows:

	The Group		The Company	
	2015 RM′000	2014 RM'000	2015 RM'000	2014 RM'000
Deposits with licensed banks and financial institutions	1.03% to 6.15%	1.03% to 4.00%	2.20% to 3.24%	2.20% to 3.09%

Deposits of the Group and of the Company have an average maturity of 182 days (2014: 183 days) and 365 days (2014: 365 days) respectively.

26. DEPOSITS, CASH AND BANK BALANCES (continued)

The currency profile of deposits, cash and bank balances is as follows:

	The Group		The Co	mpany
	2015 RM′000	2014 RM'000	2015 RM′000	2014 RM'000
Ringgit Malaysia Chinese Renminbi	319,771 25,265	436,000 21,293	7,389	10,166
United States Dollar	1,827	4,947	_	_
Singapore Dollar Others	18 134	21 113	-	_
	347,015	462,374	7,389	10,166

The deposits, cash and bank balances denominated in Renminbi of the subsidiary companies in the People's Republic of China ("PRC") are subject to the exchange control restrictions of that country. The said deposits, cash and bank balances are available for use by the subsidiary companies in the PRC and the exchange control restrictions are applicable only if the monies are to be remitted to countries outside the PRC.

27. ASSETS CLASSIFIED AS HELD FOR SALE

	The Group		The Co	mpany
	2015 RM′000	2014 RM'000	2015 RM′000	2014 RM'000
At beginning of year Transfer from property, plant and equipment	-	470	-	_
(Note 12) Transfer from investment	927	_	_	_
properties (Note 13) Disposals	2,461	(470)		_
	3,388	_	_	_

During the financial year, Antara Steel Mills Sdn Bhd, a subsidiary company, entered into a Sale and Purchase Agreement with a third party purchaser for the disposal of the investment properties and property, plant and equipment for a cash consideration of RM6,845,000. The said disposal is expected to be completed within one year from the date of the Sale and Purchase Agreement. Accordingly, the said investment properties and property, plant and equipment have been reclassified as held for sale as of 30 June 2015.

28. SHARE CAPITAL

Share capital of the Group and of the Company is presented by:

	The Group and The Company	
	2015 RM'000	2014 RM'000
Ordinary shares of RM1.00 each		
Authorised: 1,000,000,000 at beginning and end of year	1,000,000	1,000,000
Issued and fully paid: 717,909,365 at beginning and end of year	717,909	717,909

The Company had on 2 February 2011 implemented an Executive Share Option Scheme for the benefit of the executive and non-executive Directors of the Company and executive employees of the Group for a period of five years ("ESOS").

The main features of the ESOS are as follows:

- (a) Executive and non-executive Directors of the Company who had held office for at least six months, and confirmed executive employees of the Group who have been employed on a continuous full time basis for a period of not less than six months on the date of offer shall be eligible to participate in the ESOS.
- (b) The aggregate number of options exercised and options offered and to be offered under the ESOS shall not exceed 5% of the issued and paid-up share capital of the Company at any point of time during the duration of the ESOS subject to the following being complied with:
 - (i) not more than 50% of the shares available under the ESOS shall be allocated, in aggregate, to executive and non-executive Directors, and senior management; and
 - (ii) not more than 10% of the shares available under the ESOS shall be allocated to any eligible executive who, either singly or collectively through persons connected with him or her (as defined in paragraph 1.01 of the Bursa Malaysia Securities Berhad Main Market Listing Requirements), holds 20% or more of the issued and paid-up share capital of the Company.
- (c) No options shall be granted for less than 100 ordinary shares nor more than the maximum allowable allotment.
- (d) The subscription price of each ordinary share under the ESOS shall be the weighted average market price of the shares for the five market days immediately preceding the date of offer on which the shares were traded with a discount of not more than 10%, or the par value of the shares, whichever is the higher.
- (e) The ESOS shall continue to be in force for a period of five years and the Company may, if the Board deems fit upon the recommendation of the Option Committee, renew the ESOS for a further five years, without further approval of the relevant authorities.

The persons to whom the options have been granted have no right to participate, by virtue of the options, in any share issue of any other company.

During the financial year, the Company granted a total of 13,692,000 options to eligible non-executive Directors of the Company and executive employees of the Group at a subscription price of RM1.00 per share.

28. SHARE CAPITAL (continued)

Details of the number and weighted average exercise prices ("WAEP") of, and movements in, share options during the financial year are as follows:

Number of options over ordinary shares of RM1 each						
Grant Date	As of 1.7.2014	Granted	Exercised	Lapsed	As of 30.6.2015	Exercisable as of 30.06.2015
4.12.2014 2.1.2015	-	13,667,000 25,000	-	(1,447,500)	12,219,500 25,000	12,219,500 25,000
	_	13,692,000		(1,447,500)	12,244,500	12,244,500

The exercise period for the above options will expire on 2 February 2016.

The options outstanding at the end of the reporting period have a weighted average remaining contractual life of 1.17 year.

The fair value of share options granted during the financial year was estimated by the Directors using a Binomial Option pricing model, taking into account the terms and conditions upon which the options were granted. The fair value of share options measured at grant date and the assumptions are as follows:

	2015
Estimated average fair value of share options (RM)	0.02
Weighted average share price (RM)	0.37
Expected life (years)	1.17
Expected volatility (%)	33.73
Risk-free interest rate (%)	3.00
Expected dividend yield (%)	1.00

The expected validity was determined by calculating the historical volatility of the Company's share price over the previous five years. The expected life used in the model is based on historical data and is not necessarily indicative of exercise patterns that may occur. No other features of the options granted were incorporated into the measurement of the fair value.

29. RESERVES

	The Group		The Co	ompany
	2015 RM'000	2014 RM'000	2015 RM′000	2014 RM'000
Non-distributable reserves:				
Share premium	532,627	532,627	532,627	532,627
Treasury shares	(2,071)	(1,221)	(2,071)	(1,221)
Capital reserve	(21,662)	13,357	5,145	5,145
Equity compensation reserve	274	-	274	-
Fair value reserve	18,259	186	219	23
Translation adjustment reserve	13,471	5,931	_	_
	540,898	550,880	536,194	536,574
Retained earnings/				
(Accumulated losses)	1,122,041	1,375,879	(197,379)	(172,708)
	1,662,939	1,926,759	338,815	363,866

29. **RESERVES** (continued)

Share premium

Share premium arose from the premium on the issuance of new ordinary shares in prior financial years and also share-based payment transactions for options already exercised by employees being reclassified from the equity compensation reserve.

Treasury shares

This amount relates to the acquisition cost of treasury shares. The Directors of the Company are committed to enhancing the value of the Company for its shareholders and believe that the repurchase plan can be applied in the best interest of the Company and of its shareholders.

During the current financial year, the Company repurchased a total of 1,572,400 (2014: 944,100) of its issued ordinary shares from the open market at an average price of RM0.54 (2014: RM0.77) per share. The total consideration paid for the repurchase including transaction costs was RM849,769 (2014: RM727,364). The repurchase transactions were financed by internally generated funds. The shares repurchased are being held as treasury shares in accordance with Section 67A of the Companies Act, 1965.

Equity compensation reserve

Equity compensation reserve, which relates to the equity-settled share options granted to eligible employees by the Company, is made up of the cumulative value of services received from employees recorded on grant of share options, net of the amount reclassified to share premium and capital reserve for options exercised and lapsed.

Capital reserve

Capital reserve, which is not available for the payment of dividends, arose from share options lapsed, reclassified from equity compensation reserve and share of other reserves in Lion Forest Industries Berhad, a public listed subsidiary company, and associated companies.

Fair value reserve

Fair value reserve comprises fair value changes on revaluation of available-for-sale investments.

Translation adjustment reserve

Exchange differences arising from the translation of foreign controlled subsidiary and associated companies are taken to the translation adjustment reserve as described in the accounting policies.

30. LONG-TERM BORROWINGS

	The Group	
	2015 RM′000	2014 RM'000
Long-term borrowings		
Outstanding loans (secured)	5,558	5,870
Less : Portion due within one year (Note 35)	(2,935)	(1,468)
Non-current portion	2,623	4,402
Islamic Securities ("Sukuk")		
Outstanding principal	180,000	240,000
Debts issuance cost	(1,129)	(1,503)
	178,871	238,497
Less : Portion due within one year (Note 35)	(59,624)	(59,624)
Non-current portion	119,247	178,873
Total non-current portion	121,870	183,275

The non-current portion is repayable as follows:

	The	Group
	2015	2014
	RM'000	RM'000
Financial years ending 30 June:		
2016	-	61,092
2017	62,247	61,092
2018 and thereafter	59,623	61,091
	121,870	183,275

(a) Long-term borrowings

The long-term borrowings pertaining to certain subsidiary companies are secured against property, plant and equipment (Note 12), investment properties (Note 13), prepaid land lease payments (Note 14), investment in subsidiary companies (Note 16), investment in quoted associated companies (Note 17), fixed and floating charge over the other assets of the said subsidiary companies.

The long-term borrowings bear interest at 5.35% (2014: 5.35%) per annum.

Long-term borrowings are denominated in Ringgit Malaysia.

30. LONG-TERM BORROWINGS (continued)

(b) Islamic Securities ("Sukuk")

The Sukuk is denominated in Ringgit Malaysia and bears profit at rates ranging from 4.02% to 4.62% (2014: 4.02% to 4.62%) per annum.

On 28 and 29 June 2011, Antara Steel Mills Sdn Bhd ("Antara"), a subsidiary company of the Company, issued RM300 million 7-year Islamic securities ("Sukuk"):

- i. to redeem the outstanding notes under Antara's existing RM500 million Bai' Bithaman Ajil Islamic Debt Securities;
- ii. to finance the purchase of machinery and equipment as replacement parts;
- iii. to pre-fund the Finance Service Reserve Account; and
- iv. to finance the purchase of raw materials.

The payment of profit which is assumed to be paid semi-annually commencing six months from the date of issue and the payment of redemption sum under the Sukuk are as follows:

Series	Redemption sum due (RM)	Tenure	Profit rates
А	60,000,000	3	4.02%
В	60,000,000	4	4.17%
С	60,000,000	5	4.32%
D	60,000,000	6	4.47%
E	60,000,000	7	4.62%
	300,000,000		

The Sukuk is secured by the following:

- National Land Code charges over three parcels of land and the lease of the land all located at Mukim Plentong, Daerah Johor Bahru, Negeri Johor ("Charges") where Antara's existing fully-integrated steel plant is located ("Antara Steel Plant");
- (ii) A debenture creating a fixed and floating charge over all existing and future assets of Antara;
- (iii) Assignment and first charge over the designated accounts opened and maintained by Antara;
- (iv) Assignment of all insurance policies and contracts of insurance and reinsurance and all the benefits thereof received or receivable by Antara in relation to the Antara Steel Plant and the hot briquetted iron operations; and
- (v) Corporate guarantee from the Company.

31. FINANCE LEASE PAYABLES

	The Group			
		m lease nent	Present value lease p	of Minimum ayment
	2015 RM'000	2014 RM′000	2015 RM'000	2014 RM'000
Amounts payable under finance lease:				
Within one year In the second to third	67,899	25,949	61,447	16,556
year inclusive	29,467	97,337	28,335	89,782
- Less: Future finance charges	97,366 (7,584)	123,286 (16,948)	89,782 NA	106,338 NA
Present value of lease payables	89,782	106,338	89,782	106,338
Less: Amount due within the next 12 months (shown				
under current liabilities)			(61,447)	(16,556)
Non-current portion			28,335	89,782

The non-current portions of the finance lease obligations are repayable as follows:

	Mini	The Group Minimum lease payment	
	2015 RM′000	2014 RM'000	
Financial years ending 30 June: 2016	_	61,447	
2017 and thereafter	28,335	28,335	
	28,335	89,782	

Finance lease obligations, which are denominated in Ringgit Malaysia, bear interest at rates ranging from 9.25% to 9.75% (2014: 9.25% to 9.75%) per annum.

The finance lease obligations above are secured by charges on certain of the property, plant and equipment (Note 12).

32. HIRE-PURCHASE OBLIGATIONS

	The Group		The Co	mpany
	2015 RM'000	2014 RM'000	2015 RM′000	2014 RM'000
Total outstanding Less: Interest-in-suspense	3,291 (338)	4,228 (508)	219 (12)	308 (24)
- Principal outstanding Less: Portion payable within one year	2,953	3,720	207	284
(shown under current liabilities)	(857)	(896)	(81)	(99)
Non-current portion	2,096	2,824	126	185

The non-current portion of the hire-purchase obligations are payable as follows:

	The Group		The Company	
	2015 RM′000	2014 RM'000	2015 RM′000	2014 RM'000
Financial years ending 30 June:				
2016	-	857	_	81
2017	879	933	85	74
2018 and thereafter	1,217	1,034	41	30
	2,096	2,824	126	185

Hire-purchase obligations of the Group and of the Company, which are denominated in Ringgit Malaysia, bear interest at rates ranging from 2.46% to 5.57% (2014: 2.46% to 5.57%) and 2.47% to 2.50% (2014: 2.47% to 2.50%) per annum, respectively.

33. TRADE PAYABLES, OTHER PAYABLES, DEPOSITS AND ACCRUED EXPENSES

(a) Trade payables

	The Group		The Company	
	2015	2014	2015	2014
	RM′000	RM'000	RM'000	RM'000
Trade payables	643,644	597,601	139	139
Retention monies	6,008	6,670	27	27
	649,652	604,271	166	166

The normal credit period granted to the Group and the Company for trade purchases ranges from 30 to 60 days (2014: 30 to 60 days).

33. TRADE PAYABLES, OTHER PAYABLES, DEPOSITS AND ACCRUED EXPENSES (continued)

(a) Trade payables (continued)

The currency profile of trade payables is as follows:

	The Group		The Company	
	2015 RM'000	2014 RM'000	2015 RM'000	2014 RM'000
Ringgit Malaysia	591,746	462,791	166	166
United States Dollar	43,973	126,168	_	_
Singapore Dollar	13,068	14,205	-	_
Chinese Renminbi	441	33	_	_
Others	424	1,074	-	-
	649,652	604,271	166	166

Included in trade payables of the Group is an amount of RM23.21 million (2014: RM74.43 million) representing product financing liabilities which arose from trade financing arrangement with a third party where titles to the inventories pertaining to this arrangement are legally with the third party, and of which the subsidiary companies have obligation to purchase. The obligation to purchase ranges from 30 to 90 days (2014: 30 to 90 days) at rates ranging from 5.75% to 7.50% (2014: 4.0%) per annum.

(b) Other payables, deposits and accrued expenses

	The Group		The Company	
	2015	2014	2015	2014
	RM′000	RM'000	RM'000	RM'000
Other payables and deposits	217,593	244,215	505	970
Accrued expenses	125,249	290,344	671	623
	342,842	534,559	1,176	1,593

Included in other payables of the Group, is an amount of RM12.10 million (2014: RM12.14 million) representing security deposits received from customers, which bear interest at 9.75% (2014: 9.50% to 9.75%) per annum and have a repayment period ranging from 1 to 120 days (2014: 90 days).

The currency profile of other payables, deposits and accrued expenses is as follows:

	The	Group	The Company	
	2015	2014	2015	2014
	RM′000	RM'000	RM'000	RM'000
Ringgit Malaysia	336,805	474,510	1,176	1,593
United States Dollar	2	51,414	_	_
Chinese Renminbi	4,455	6,542	-	-
Others	1,580	2,093	-	_
	342,842	534,559	1,176	1,593

34. **PROVISIONS**

	The Group	
	2015 RM'000	2014 RM'000
Provision for indemnity damages arising from litigation claim: At beginning of year Settlement	15,000 (15,000)	15,000
At end of year		15,000

As part of the terms for the disposal of Sabah Forest Industries Sdn Bhd ("SFI"), a former subsidiary company of Lion Forest Industries Berhad ("LFIB") ("the Disposal"), in 2007, LFIB agreed to indemnify SFI and the purchasers of SFI in full for all losses, damages, liabilities, claims, costs and expenses which SFI and the purchasers may incur or sustain as a result of or arising from litigation claims where the cause of action arose prior to the completion of the Disposal.

On 27 February 2008, the Court of Appeal decided in favour of UNP Plywood Sdn Bhd ("UNP") in relation to the cancellation of Extraction and Purchasing Agreements dated 28 June 1993 and 13 August 1993 and ordered damages to be assessed. On 11 September 2014, the Kota Kinabalu High Court Deputy Registrar assessed damages payable by SFI as disclosed in Note 40.

On 15 September 2014, SFI has filed an appeal against the whole decision of the Deputy Registrar. On 25 September 2014, UNP filed a cross appeal against decision of the Deputy Registrar.

For the above claim, the Group had made a provision of RM15,000,000 and the balance of the assessed damages has been included as contingent liability as at 30 June 2014.

On 6 February 2015, SFI had entered into a settlement agreement with UNP ("Settlement Agreement"). Pursuant to the Settlement Agreement, LFIB had on 9 February 2015 paid UNP the settlement sum of RM85.0 million as full and final settlement. The settlement had resulted in a one-time loss of RM70.0 million after a provision of RM15.0 million made in the previous financial years.

35. SHORT-TERM BORROWINGS

The Group		The Company	
2015 RM′000	2014 RM'000	2015 RM'000	2014 RM'000
160,890	226,003	160,890	136,151
15,494	14,587	4,532	4,164
87,123	87,479	_	-
2,935	1,468	-	-
59,624	59,624	-	_
326,066	389,161	165,422	140,315
	2015 RM'000 160,890 15,494 87,123 2,935 59,624	2015 2014 RM'000 RM'000 160,890 226,003 15,494 14,587 87,123 87,479 2,935 1,468 59,624 59,624	2015 2014 2015 RM'000 RM'000 RM'000 160,890 226,003 160,890 15,494 14,587 4,532 87,123 87,479 - 2,935 1,468 - 59,624 59,624 -

The short-term borrowings pertaining to certain subsidiary companies are secured by charges on the property, plant and equipment (Note 12), investment properties (Note 13), prepaid land lease payments (Note 14) and floating charges over the other assets of the subsidiary companies.

The short-term borrowings of the Company are secured by charges on the investment in associated companies (Note 17) and investment in subsidiary companies (Note 16).

The short-term borrowings bear interest at rates ranging from 3.18% to 9.85% (2014: 2.85% to 12.00%) per annum.

35. SHORT-TERM BORROWINGS (continued)

The currency profile of short-term borrowings is as follows:

	The Group		The Company	
	2015 RM′000	2014 RM′000	2015 RM'000	2014 RM'000
Ringgit Malaysia	235,626	233,717	96,886	74,723
United States Dollar	90,440	155,444	68,536	65,592
	326,066	389,161	165,422	140,315

36. DIVIDENDS

	The Group and The Company	
	2015 RM'000	2014 RM'000
In respect of financial year ended 30 June 2013: A first and final single-tier dividend of 1%	-	7,170
		7,170

The Directors do not recommend any dividend payment in respect of the current financial year.

37. CASH AND CASH EQUIVALENTS

Cash and cash equivalents included in the statements of cash flows comprise the following amounts in the statements of financial position:

	The Group		The Company	
	2015 RM'000	2014 RM'000	2015 RM'000	2014 RM'000
Cash and bank balances (unrestricted) (Note 26)	137,490	163,622	401	440
Deposits with licensed banks and financial institutions (unrestricted) (Note 26)	142,390	93,589	300	3,200
Housing Development Accounts (Note 26)	29,229	26,857	3,877	3,795
Bank overdrafts (Note 35)	(15,494) 293,615	(14,587) 	(4,532)	(4,164)
				3,271

38. RELATED COMPANIES AND PARTY TRANSACTIONS

Related parties are entities in which certain Directors and/or substantial shareholders of the Company or of its subsidiary companies or persons connected with such Directors and/or substantial shareholders have interest, excluding those parties disclosed in Notes 16, 17, 18, and 25.

The Group and the Company have the following significant transactions with related parties during the financial year, which were determined on terms not more favourable to the related parties than to third parties:

		The Company		
Name of Company	Nature	2015 RM′000	2014 RM'000	
Subsidiary companies Inspirasi Elit Sdn Bhd	Sales commission Administrative fee income	1,109 54	214 72	
Amsteel Mills Sdn Bhd	Interest income	7,009	2,853	

Sales and purchase of goods and services and interest

		The G 2015	. 2014	
Name of Company	Nature	RM'000	RM'000	
Megasteel Sdn Bhd	Sale of goods Purchase of goods, raw materials	27,956	642,257	
	and consumables	16,523	436,654	
	Provision of transportation services	20,976	23,749	
	Rental income	653	928	
	Interest income	4,982	6,342	
Angkasa Amsteel Pte Ltd	Sale of goods	47,636	48,281	
Angkasa Amsteel (M) Sdn Bhd	Sale of goods	3,203	-	
Lion DRI Sdn Bhd	Sale of goods	62,811	59,672	
	Purchase of raw materials	_	5,792	
	Rental income	145	253	
Graimpi Sdn Bhd	Interest income	-	19,196	
Akurjaya Sdn Bhd	Interest income	556	608	
Secomex Manufacturing (M) Sdn Bhd	Purchase of gas	281	5,183	
LAP Trading & Marketing Pte Ltd	Purchase of raw materials Late payment interest	22,191 360	19,523 228	
Lion Blast Furnace Sdn Bhd	Rental income	291	146	
Bright Steel Sdn Bhd	Sale of goods	5,343	8,404	
Lion Tooling Sdn Bhd	Purchase of toolings	1,901	4,165	
Parkson Corporation Sdn Bhd	Sale of goods	6,596	4,126	
Compact Energy Sdn Bhd	Purchase of consumables Rental income	16,029 366	21,503 366	

38. RELATED COMPANIES AND PARTY TRANSACTIONS (continued)

The outstanding balances arising from the above transactions with related parties are as follows:

	The Group		The Company	
	2015	2014	2015	2014
	RM'000	RM'000	RM'000	RM'000
Receivables:				
Included in trade receivables	641,255	694,658	_	_
Included in other receivables	402,948	412,264	3,765	5,380
Payables:				
Included in trade payables	15,141	3,206	-	_
Included in other payables	35,143	58,156	87	561

The outstanding balances with related parties are either interest-free or bear interest at 8.00% (2014: either interest-free or bore interest at 8.00%) per annum and repayable on demand.

39. SEGMENTAL INFORMATION

Segment reporting is presented in respect of the Group's business segments in a manner consistent with the internal reporting provided to and regularly reviewed by the chief operating decision makers in order to allocate resources to a segment and to assess its performance.

Business segments provide products or services that are subject to risks and returns that are different from those of other business segments. Geographical segments provide products or services within a particular economic environment that is subject to risks and returns that are different from those components operating in other economic environments.

Segment revenue, expense, assets and liabilities are those amounts resulting from the operating activities of a segment that are directly attributable to the segment and the relevant portion that can be allocated on a reasonable basis to the segment. Segment revenue, expenses, assets and liabilities are determined before intragroup balances and intragroup transactions are eliminated as part of the consolidation process, except to the extent that such intragroup balances and transaction are within the Group.

(a) **Business Segments:**

The Group's activities are classified into four major business segments:

- Steel manufacture and marketing of steel bars, wire rods, hot briquetted iron and steel related products, and provision of chartering services;
- Property development property development and management;
- Building materials trading and distribution of building materials and other steel products; and
- Others investment holding, treasury business, manufacture and trading of lubricants, spark plugs and provision of transportation services, agriculture, distributing and retailing of customer products, none of which is of a sufficient size to be reported separately.

Inter-segment revenue comprises sales of goods and income from other business segments. These transactions are conducted on an arm's length basis under terms, conditions and prices not materially different from transactions with non-related parties.

Capital additions comprise additions to property, plant and equipment, investment properties and prepaid land lease payments.

(continued)	
INFORMATION	
SEGMENTAL	
39.	

(a) Business Segments: (continued)

The Group 2015

2015	Steel RM'000	Property development RM′000	Building materials RM′000	Others RM′000	Eliminations RM'000	Consolidated RM′000
Revenue External revenue Inter-segment revenue	2,229,222 116,456	57,628 -	394,200 223,393	101,363 2,492	_ (342,341)	2,782,413 _
Total revenue	2,345,678	57,628	617,593	103,855	(342,341)	2,782,413
Results Segment results	(51,427)	9,864	15,670	(13,783)	I I	(39,676)
Unallocated costs Finance costs	(37,745)	(392)	(783)	(11,834)	I	(6,622) (50,754)
Share in results of: Associated companies	1,312	I	I	(39,157)	I	(37,845)
Joint venture	0 1 0	7,921		Г 1 с <u>5</u> 0 1 с	I	7,921
Investment Income Impairment Iosses on:	0,119	4,412	+c1/1	246,0	I	19,407
Quoted and unquoted investments	(6,538)	(185)	(222)	(1,053)	I	(2,998)
Associated companies	(12,655)	I	I	I	I	(12,655)
Trade and other receivables	(221)	(39)	(4,413)	(587)	I	(5,260)
Settlement arising from litigation claim against a former						
substated company Inventories written down	_ (75,371)	1 1	1 1	- -	1 1	(75,371)
Loss before tax Tax expense						(278,853) (9,013)
Loss for the year						(287,866)

39. SEGMENTAL INFORMATION (continued)

(a) Business Segments: (continued)

The Group

015	
2	

	Steel RM'000	Property development RM'000	Building materials RM'000	Others RM'000	Eliminations RM'000	Consolidated RM'000
Consolidated Statement of Financial Position Segment assets	2,319,355	293,195	437,490	277,651	ı	3,327,691
investment in associated companies and joint venture Unallocated corporate assets	73,092	9,575	I	733,824	I	816,491 114,206
Consolidated Total Assets						4,258,388
Segment liabilities Unallocated liabilities	1,140,885	65,082	48,200	292,862	I	1,547,029 43,602
Consolidated Total Liabilities						1,590,631
Other Information Capital expenditure Depreciation and amortisation Other non-cash expenses	23,001 109,860 88,842	501 784 11,116	41 178 236	5,425 5,365 1,167	111	28,968 116,187 101,361

(continued)
INFORMATION
SEGMENTAL
39.

(a) Business Segments: (continued)

The Group 2014

t	Steel RM'000	Property development RM′000	Building materials RM'000	Others RM'000	Eliminations RM'000	Consolidated RM′000
Revenue External revenue Inter-segment revenue	3,977,281 103,736	37,537 -	367,032 350,394	100,501	- (454,130)	4,482,351 _
Total revenue	4,081,017	37,537	717,426	100,501	(454,130)	4,482,351
Results Segment results	(51,769)	4,451	14,912	763		(31,643)
Unallocated costs Finance costs	(57,835)	(10,857)	(533)	I	I	(7,404) (69,225)
Share in results of: Associated companies	851	- 10 FJ /	I	25,186	I	26,037
joint venture Investment income	_ 11,928	10,324 2,654	_ 20,089	_ 6,993		41,664
Impairment losses on: Property, plant and equipment Quoted and unquoted investments Trade and other receivables Inventories written down	(33,891) (50,879) (179,792) –	- (4,617) (4,222) -	(1,110) (231,786) 	- (13,335) (28,843) (10,264)	1 1 1 1	(33,891) (69,941) (444,643) (10,264)
Loss before tax Tax credit						(580,786) 2,400
Loss for the year						(578,386)

Ι

39. SEGMENTAL INFORMATION (continued)

(a) Business Segments: (continued)

The Group 2014

2014	Steel RM'000	Property development RM′000	Building materials RM′000	Others RM'000	Eliminations RM'000	Consolidated RM′000
Consolidated Statement of Financial Position Segment assets	2,785,592	257,424	397,418	391,697	I	3,832,131
investment in associated companies and joint venture Unallocated corporate assets	74,161	56,974	I	799,924	I	931,059 115,213
Consolidated Total Assets						4,878,403
Segment liabilities Unallocated liabilities	1,449,732	207,429	91,337	112,632	I	1,861,130 57,340
Consolidated Total Liabilities						1,918,470
Other Information Capital expenditure Depreciation and amortisation Other non-cash expenses =	54,223 110,358 262,540	449 1,139 8,873	41 178 232,314	14,108 5,282 53,863	1 1 1	68,821 116,957 557,590

39. SEGMENTAL INFORMATION (continued)

(b) Geographical Segments:

The Group operates in two main geographical areas:

- Malaysia manufacture and marketing of steel bars, wire rods, hot briquetted iron and steel related products, provision of chartering services, property development and management, trading and distribution of building materials and consumables, manufacture and trading of lubricants, spark plugs and provision of transportation services, distributing and retailing of consumer products; and
- Others countries which are not sizable to be reported separately.

			Re	venue
			2015	2014
			RM'000	RM'000
Malaysia			2,236,914	3,698,834
Other countries			545,499	783,517
			2,782,413	4,482,351
	Tota	al assets	Capital e	expenditure
	2015	2014	2015	2014
	RM'000	RM'000	RM'000	RM'000
Malaysia	4,092,065	4,690,932	25,371	56,882
Other countries	166,323	187,471	3,597	11,939
	4,258,388	4,878,403	28,968	68,821

In determining the geographical segments of the Group, revenue is based on the country in which the customer is located. Total assets and capital additions are determined based on where the assets are located.

Information about major customers

Revenue of the Group for the current financial year amounting to RM111.74 million (2014: RM725.68 million) from the steel division and building materials division are derived from two related parties.

40. CONTINGENT LIABILITIES

(a) Contingent liabilities in respect of guarantees given by the Company for borrowings and other credit facilities obtained and utilised by a subsidiary company are as follows:

	The C	ompany
	2015	2014
	RM'000	RM'000
Unsecured:		
Subsidiary company	180,000	240,000

40. CONTINGENT LIABILITIES (continued)

(b) As part of the disposal of Sabah Forest Industries Sdn Bhd ("SFI"), a former subsidiary company of Lion Forest Industries Berhad ("LFIB"), LFIB agreed to indemnify SFI and the purchasers of SFI in full for all losses, damages, liabilities, claims, costs and expenses which SFI and the purchasers may incur or sustain as a result of or arising from the litigation claims where the cause of action arose prior to the completion of the disposal of SFI. In this connection, the following are contingent liabilities of SFI:

	The	Group
	2015 RM'000	2014 RM'000
Indemnity for: Litigation claims in respect of the termination of		
contracts for the extraction and sale of timber Less: Provision (Note 34)		138,855 (15,000)
Back pay labour claims from SFI's employees	23,427	123,855 23,427
	23,427	147,282

Indemnity for litigation claims in respect of the termination of contracts for the extraction and sale of timber

In previous financial years, UNP Plywood Sdn Bhd ("UNP") filed a litigation claim for an amount of RM128,874,435 (as per statement of claim dated 6 May 1997) or damages to be assessed against SFI for alleged wrongful termination of the Extraction and Purchasing Agreements dated 28 June 1993 and 13 August 1993.

On 27 February 2008, the Court of Appeal decided in favour of UNP and ordered damages to be assessed. Pursuant to the judgment of the Court of Appeal on 11 September 2014, the Kota Kinabalu High Court Registrar assessed damages payable by SFI to be as follows ("Assessed Damages"):

- (1) Damages in the sum of RM59,590,106.60 for cancellation of the Extraction and Purchasing Agreement dated 28 June 1993 and 13 August 1993;
- (2) Damages in the sum of RM1,430,831.30 being the additional costs for Parcel A logs;
- (3) The sum of RM201,165.96 being refund of the excess royalties;
- (4) Interest on the said sums at the rate of 8% per annum calculated from the date of service of the writ of summons to the date of the Court of Appeal judgment;
- (5) Statutory interest at the rate of 8% per annum from the date of the Court of Appeal judgment to 28 Febuary 2011;
- (6) Statutory interest at the rate of 4% per annum from 1 March 2011 to 31 July 2012;
- (7) Statutory interest at the rate of 5% per annum from 1 August 2012 until full realisation; and
- (8) Costs of the assessment hearing.

On 15 September 2014, SFI has filed an appeal against the whole decision of the Deputy Registrar and applied for stay of execution. On 25 September 2014, UNP filed notice of appeal against the decision of the Deputy Registrar assessing damages for cancellation of the Extraction and Purchasing Agreements dated 28 June 1993 and 13 August 1993 at RM59,590,107 only.

For the above claim, LFIB made a provision of RM15.00 million and the balance of the Assessed Damages was included as contingent liability as of 30 June 2014.

On 6 February 2015, SFI entered into a settlement agreement with UNP to settle the Assessed Damages ("Settlement Agreement"). Pursuant to the Settlement Agreement, the Company had on 9 February 2015 paid UNP the settlement sum of RM85.00 million as full and final settlement of the Assessed Damages. The Settlement Agreement shall be deemed completed and both parties shall have no further claim against each other in respect of the claim.

40. CONTINGENT LIABILITIES (continued)

Indemnity for litigation claims in respect of the termination of contracts for the extraction and sale of timber (continued)

Though indemnity contracts were signed between the Company and Avenel Sdn Bhd ("Avenel"), the immediate holding company then, whereby Avenel agreed to indemnify the Company in full for all losses which the Company may incur arising from the litigation brought by third parties against SFI wherein the cause of action arose prior to completion of the corporate exercise, Avenel was however unable to discharge its obligation under the said indemnity and was wound-up on 28 August 2014.

Back pay labour claims from SFI's employees

On 10 September 2008, Jupmi @ Jupini Sinding and 1,069 others (collectively referred to as "Complainants") lodged a complaint under Section 7A of the Sabah Labour Ordinance Cap. 67 against SFI. The Complainants alleged that they have not been given annual increments from 1997 to 2006 (with some also claiming for 2007) and are claiming a total of RM23,427,401 being the arrears of wages allegedly due in respect of the said annual increments.

On 15 April 2009, the Labour Court upheld SFI's preliminary objections and had dismissed the Complainants' claims. Upon appeal by the Complainants, the High Court had on 17 July 2009 allowed the appeal with costs to be taxed and ordered the Labour Court to proceed with the inquiry of the Complainants' claims.

On 7 August 2009, SFI appealed to the Court of Appeal against the whole decision of the High Court. On 15 May 2014, the Court of Appeal dismissed SFI's appeal with costs. Thereafter, SFI had filed an application to the Federal Court on 13 June 2014 for leave to appeal against the decision of the Court of Appeal. On 27 March 2015, the application for leave to appeal was withdrawn in view of certain recent legal authorities which ruled that the Federal Court does not have jurisdiction to hear cases which originated from the Labour Court.

The Labour Court is currently in the process of hearing the Complainants' claims.

The Directors of LFIB, after consultation with SFI's lawyers, are of the opinion that there is a good defence for the above litigation claims.

41. CAPITAL COMMITMENTS

At the end of the reporting period, the Group has the following capital commitments:

	The	Group
	2015 RM′000	2014 RM'000
Purchase of property, plant and equipment: Approved and contracted for Approved but not contracted for	41,563 29,964	33,238 40,106
	71,527	73,344

42. LEASE COMMITMENTS

As of 30 June 2015, lease commitments pertaining to the Group in respect of rental commitments for jetty and time charter of tug boat are as below:

	The	Group
	2015 RM'000	2014 RM'000
Within one year	11,130	11,130
Within two to five years	35,930	40,765
After five years	<u> </u>	16,834

43. FINANCIAL INSTRUMENTS

Capital Risk Management

The objective of the Group's and of the Company's capital management is to safeguard the Group's and the Company's ability to continue as a going-concern while maximising the return to shareholders through the optimisation of debt and equity balance. The Group's overall strategy remains unchanged since 2014.

The capital structure of the Group and of the Company consists of net debts (borrowings offset by cash and cash equivalents) and equity of the Group and of the Company (comprising issued capital, reserves and non-controlling interests).

The Group's management reviews the capital structure of the Group on regular basis. As part of this review, management considers the cost of capital and risk associated with each class of capital.

Gearing Ratio

The gearing ratio at the end of the reporting period was as follows:

	The	Group	The C	ompany
	2015 RM′000	2014 RM'000	2015 RM'000	2014 RM'000
Debt (i) Cash and cash equivalents	540,671	682,494	165,629	140,599
(excluding bank overdrafts)	(309,109)	(284,068)	(4,578)	(7,435)
Net debt	231,562	398,426	161,051	133,164
Equity (ii)	2,667,757	2,959,933	1,056,724	1,081,775
Debt to equity ratio	8.68%	13.46%	15.24%	12.31%

(i) Debt is defined as finance lease, hire-purchase obligations, long-term and short-term borrowings as disclosed in Notes 30, 31, 32, and 35 respectively.

(ii) Equity includes issued capital, reserves and non-controlling interests.

Significant accounting policies

Details of the significant accounting policies and methods adopted (including the criteria for recognition, the bases of measurement, and the bases for recognition of income and expenses), for each class of financial assets, financial liabilities and equity instruments are disclosed in Note 3.

Categories of financial instruments

	The Group		The Company	
	2015 RM′000	2014 RM'000	2015 RM'000	2014 RM'000
Financial assets				
Available-for-sale investments	19,827	20,996	3,924	701
Loans and receivables:				
Investments	-	3,795	_	2,087
Trade receivables	548,524	626,189	349	-
Other receivables and				
refundable deposits	384,363	386,089	10,956	14,384
Amount owing by subsidiary				
companies	-	-	1,086,441	1,049,768
Amount owing by associated				
companies	22	10,751	-	-
Amount owing by joint venture	1,579	1,485	-	-
Deposits, cash and bank balances	347,015	462,374	7,389	10,166
Financial liabilities				
Other financial liabilities:				
Finance lease payables	89,782	106,338	_	_
Hire-purchase obligations	2,953	3,720	207	284
Trade payables	649,652	604,271	166	166
Other payables, deposits and				
accrued expenses	342,842	534,559	1,176	1,593
Amount owing to subsidiary	,	,	,	,
companies	_	_	183,657	155,734
Borrowings	447,936	572,436	165,422	140,315

Financial Risk Management Objectives and Policies

The operations of the Group and of the Company are subject to a variety of financial risks, including foreign currency risk, interest rate risk, credit risk and liquidity risk. The Group and the Company have formulated a financial risk management framework the principal objective of which is to minimise the Group's and the Company's exposure to risks and/or costs associated with the financing, investing and operating activities of the Group and of the Company.

Various risk management policies are made and approved by the Board of Directors for observation in the dayto-day operations for the controlling and management of the risks associated with financial instruments.

Foreign currency risk

The Group and the Company undertake transactions denominated in foreign currencies; consequently, exposures to exchange rate fluctuation arise.

Foreign currency risk (continued)

The carrying amounts of the Group's and of the Company's foreign currency denominated monetary assets and monetary liabilities at the end of the reporting period are as follows:

	The Group		The Company		
	Assets	Liabilities	Assets	Liabilities	
	2015	2015	2015	2015	
	RM′000	RM'000	RM'000	RM'000	
United States Dollar	133,036	134,415	6	68,536	
Chinese Renminbi	29,138	4,896	-	8,836	
Singapore Dollar	80	13,068	1,529	11,068	
Others	2,596	2,004	_	_	
	164,850	154,383	1,535	88,440	
	The	The Group		The Company	
	Assets	Liabilities	Assets	Liabilities	
	2014	2014	2014	2014	
	RM'000	RM'000	RM'000	RM'000	
United States Dollar	183,456	333,026	_	65,593	
Chinese Renminbi	27,095	6,575	-	8,836	
Singapore Dollar	18,749	14,205	-	10,150	
Others	3,264	3,167	_	_	
	232,564	356,973	_	84,579	

Foreign currency sensitivity analysis

The Group and the Company are exposed to the foreign currencies of United States Dollar, Singapore Dollar and Chinese Renminbi.

The following table details the Group's and the Company's sensitivity to a 10% increase and decrease in the Ringgit Malaysia against the relevant foreign currencies. 10% is the sensitivity rate used when reporting foreign currency risk internally to key management personnel and represents management's assessment of the reasonably possible change in foreign exchange rates. The sensitivity analysis includes only outstanding foreign currency denominated monetary items and adjusts their translation at the end of the reporting period for a 10% change in foreign currency rates. A positive number below indicates a profit where the Ringgit Malaysia strengthens 10% against the relevant currency. For a 10% weakening of the Ringgit Malaysia against the relevant currency, there would be a comparable impact on profit or loss, the balances below would be negative.

	The Group		The Company	
	2015	2014	2015	2014
	RM′000	RM'000	RM′000	RM'000
United States Dollar	138	14,957	6,853	6,559
Chinese Renminbi	(2,424)	(2,052)	884	884
Singapore Dollar	(987)	(454)	954 8,691	8,458

Interest rate risk

The Group is exposed to interest rate risk through the impact of rate changes on bank borrowings. The interest rates for the said bank borrowings are disclosed in Note 35.

The interest rates for the term loans, Sukuk, finance lease payables and hire-purchase obligations, which are fixed at the inception of the borrowing/financing arrangements, are disclosed in Notes 30, 31 and 32 respectively.

Interest rate sensitivity analysis

The Group's exposures to interest rates on financial liabilities are detailed below. The sensitivity analysis below has been determined based on the exposure to interest rates for financial liabilities at the end of the reporting period. For floating rate liabilities, the analysis is prepared assuming the amount of the liabilities at the end of the reporting period will remain unchanged for the whole year. A 50 basis point increase or decrease is used when reporting interest rate risk internally to key management personnel and represents management's assessment of the reasonably possible change in interest rates.

If interest rates had been 50 basis points higher or lower and all other variables were held constant, the Group's loss for the year ended 30 June 2015 would increase or decrease by as follows:

	The Group		The Company	
	2015	2014	2015	2014
	RM'000	RM'000	RM'000	RM'000
Floating rate liabilities				
Bank overdrafts	77	73	23	21
Bills payable	436	437	-	-
Borrowings	832	1,159	804	681
	1,345	1,669	827	702

Credit risk

Credit risk is the risk of loss that may arise on outstanding financial instruments should a counterparty default on its obligations.

The Group is exposed to credit risk mainly from trade and other receivables. The Group extends credit to its customers based upon careful evaluation on the customers' financial condition and credit history.

The Company is exposed to credit risk mainly from subsidiary companies and related parties. The Company monitors on an ongoing basis the results of the subsidiary companies and related parties, and repayments made by the subsidiary companies and related parties.

The Group's and the Company's exposure to credit risk in relation to their receivables, should all their customers fail to perform their obligations as of 30 June 2015, is the carrying amount of these receivables as disclosed in the statements of financial position.

Liquidity risk

Ultimate responsibility for liquidity risk management rests with the Board of Directors, which has established an appropriate liquidity risk management framework for the management of the Group's and of the Company's short-term, medium and long-term funding and liquidity management requirements. The Group and the Company manage liquidity risk by maintaining adequate reserves and banking facilities by continuously monitoring forecast and actual cash flows, and by matching the maturity profiles of financial assets and liabilities.

The Group and the Company practise prudent liquidity risk management to minimise the mismatch of financial assets and liabilities and to maintain sufficient credit facilities for contingent funding requirement of working capital.

Liquidity risk (continued)

The tables below summarise the maturity profile of the Group's and the Company's financial liabilities at the end of the reporting period based on contractual undiscounted repayment obligations. The tables include both interest and principal cash flows.

Other payables, depositsand accrued expenses12,103Hire-purchase obligations9651,2419271583,2912.46	- 7.50
Trade payables 626,445 - - - 626,445 Other payables, deposits and accrued expenses 330,739 - - - 330,739 Interest bearing: Trade payables 23,207 - - - 23,207 5.75 Other payables, deposits and accrued expenses 12,103 - - - 12,103 Add accrued expenses 12,103 - - - 12,103 - Hire-purchase obligations 965 1,241 927 158 3,291 2.46 Finance lease payables 67,899 29,467 - - 97,366 9.25 Bank borrowings: Bank overdrafts 15,494 - - - 15,494 3.18 Bills payable 96,051 - - 96,051 3.18 Borrowings 236,027 67,151 62,946 - 366,124 4.02	- 7.50
Other payables, deposits and accrued expenses 330,739 - - 330,739 Interest bearing: Trade payables 23,207 - - 23,207 5.75 Other payables, deposits and accrued expenses 23,207 - - - 23,207 5.75 Other payables, deposits and accrued expenses 12,103 - - - 12,103 Hire-purchase obligations 965 1,241 927 158 3,291 2.46 Finance lease payables 67,899 29,467 - - 97,366 9.25 Bank borrowings: Bank overdrafts 15,494 - - - 15,494 3.18 Bills payable 96,051 - - 96,051 3.18 Borrowings 236,027 67,151 62,946 - 366,124 4.02	- 7.50
and accrued expenses 330,739 - - - 330,739 Interest bearing: Trade payables 23,207 - - - 23,207 5.75 Other payables, deposits and accrued expenses 12,103 - - - 12,103 Hire-purchase obligations 965 1,241 927 158 3,291 2.46 Finance lease payables 67,899 29,467 - - 97,366 9.25 Bank borrowings: Bank overdrafts 15,494 - - - 15,494 3.18 Bills payable 96,051 - - 96,051 3.18 Borrowings 236,027 67,151 62,946 - 366,124 4.02	- 7.50
Interest bearing: Trade payables 23,207 - - 23,207 5.75 Other payables, deposits and accrued expenses 12,103 - - 12,103 Hire-purchase obligations 965 1,241 927 158 3,291 2.46 Finance lease payables 67,899 29,467 - - 97,366 9.25 Bank borrowings: - - - 15,494 3.18 Bills payable 96,051 - - 96,051 3.18 Borrowings 236,027 67,151 62,946 - 366,124 4.02	- 7.50
Trade payables 23,207 - - - 23,207 5.75 Other payables, deposits and accrued expenses 12,103 - - 12,103 Hire-purchase obligations 965 1,241 927 158 3,291 2.46 Finance lease payables 67,899 29,467 - - 97,366 9.25 Bank borrowings: - - - 15,494 3.18 Bills payable 96,051 - - 96,051 3.18 Borrowings 236,027 67,151 62,946 - 366,124 4.02	- 7.50
Other payables, deposits and accrued expenses 12,103 - - 12,103 Hire-purchase obligations 965 1,241 927 158 3,291 2.46 Finance lease payables 67,899 29,467 - - 97,366 9.25 Bank overdrafts 15,494 - - - 15,494 3.18 Bills payable 96,051 - - 96,051 3.18 Borrowings 236,027 67,151 62,946 - 366,124 4.02	1.00
and accrued expenses 12,103 - - - 12,103 Hire-purchase obligations 965 1,241 927 158 3,291 2.46 Finance lease payables 67,899 29,467 - - 97,366 9.25 Bank borrowings: - - - 15,494 - - 96,051 3.18 Bills payable 96,051 - - 96,051 3.18 Borrowings 236,027 67,151 62,946 - 366,124 4.02	
Finance lease payables 67,899 29,467 – – 97,366 9.25 Bank borrowings: Bank overdrafts 15,494 – – – 15,494 3.18 Bills payable 96,051 – – 96,051 3.18 Borrowings 236,027 67,151 62,946 – 366,124 4.02	9.75
Bank borrowings: Bank overdrafts 15,494 - - - 15,494 3.18 Bills payable 96,051 - - - 96,051 3.18 Borrowings 236,027 67,151 62,946 - 366,124 4.02	- 5.57
Bank overdrafts 15,494 - - - 15,494 3.18 Bills payable 96,051 - - 96,051 3.18 Borrowings 236,027 67,151 62,946 - 366,124 4.02	- 9.75
Bills payable 96,051 - - 96,051 3.18 Borrowings 236,027 67,151 62,946 - 366,124 4.02	0.25
Borrowings 236,027 67,151 62,946 – 366,124 4.02	
1,408,930 97,859 63,873 158 1,570,820	- 7.05
	actual st rate %
Financial liabilities	
Non-interest bearing:	
Trade payables 529,840 – – – 529,840	-
Other payables, deposits and accrued expenses 522,422 – – – 522,422	
and accrued expenses 522,422 – – – – 522,422 Interest bearing:	_
Trade payables 74,431 – – 74,431	4.00
Other payables, deposits	
	- 9.75
	– 9.75 – 5.57
Bank borrowings:	
	– 5.57 – 9.75
	– 5.57 – 9.75 – 8.25
Borrowings 501,354 – – – 501,354 4.33 –	– 5.57 – 9.75 – 8.25 – 6.60
1,769,213 26,963 73,544 44 1,869,764	– 5.57 – 9.75 – 8.25

Liquidity risk (continued)

The Company 2015	Less than 1 year RM'000	1 to 2 years RM'000	2 to 5 years RM'000	More than 5 years RM'000	Total RM'000	Contractual interest rate %
Financial liabilities						
Non-interest bearing: Trade payables Other payables, deposits	166	-	-	-	166	-
and accrued expenses Amount owing to subsidiary	1,176	-	-	-	1,176	-
companies Interest bearing:	183,657	-	-	-	183,657	-
Hire-purchase obligations	88	88	43	_	219	2.47 - 2.50
Bank overdrafts	4,532	_	-	-	4,532	8.36
Borrowings	160,890	-	-	-	160,890	4.33 - 8.86
	350,509	88	43		350,640	
-						
The Company 2014	Less than 1 year RM'000	1 to 2 years RM'000	2 to 5 years RM'000	More than 5 years RM'000	Total RM'000	Contractual interest rate %
2014	1 year	years	years	5 years		interest rate
2014 Financial liabilities	1 year	years	years	5 years		interest rate
2014 Financial liabilities Non-interest bearing: Trade payables	1 year	years	years	5 years		interest rate
2014 Financial liabilities Non-interest bearing: Trade payables Other payables, deposits and accrued expenses	1 year RM'000	years	years	5 years	RM'000	interest rate
2014 Financial liabilities Non-interest bearing: Trade payables Other payables, deposits and accrued expenses Amount owing to subsidiary companies	1 year RM'000 166	years	years	5 years	RM'000 166	interest rate
2014 Financial liabilities Non-interest bearing: Trade payables Other payables, deposits and accrued expenses Amount owing to subsidiary companies Interest bearing:	1 year RM'000 166 1,593 155,734	years RM'000 – –	years RM'000 _ _ _	5 years	RM'000 166 1,593 155,734	interest rate % _ _ _
2014 Financial liabilities Non-interest bearing: Trade payables Other payables, deposits and accrued expenses Amount owing to subsidiary companies Interest bearing: Hire-purchase obligations	1 year RM'000 166 1,593 155,734 88	years	years	5 years	RM'000 166 1,593 155,734 308	interest rate %
2014 Financial liabilities Non-interest bearing: Trade payables Other payables, deposits and accrued expenses Amount owing to subsidiary companies Interest bearing:	1 year RM'000 166 1,593 155,734	years RM'000 – – – 88	years RM'000 _ _ _	5 years	RM'000 166 1,593 155,734	interest rate % _ _ _
2014 Financial liabilities Non-interest bearing: Trade payables Other payables, deposits and accrued expenses Amount owing to subsidiary companies Interest bearing: Hire-purchase obligations Bank overdrafts	1 year RM'000 166 1,593 155,734 88 4,164	years RM'000 – – – 88	years RM'000 _ _ _	5 years	RM'000 166 1,593 155,734 308 4,164	interest rate % - - 2.47 - 2.50 8.10

At the end of the reporting period, it was not probable that the counter parties to the financial guarantee contracts will claim under the contracts. Consequently, the amount of financial guarantee is estimated at Nil.

Fair values of financial instruments

Except as detailed in the following table, the carrying amounts of the financial assets and the financial liabilities carried at amortised cost in the financial statements approximate their fair values.

	The C	Group	The Company		
2015	Carrying amount RM'000	Fair value RM'000	Carrying amount RM'000	Fair value RM'000	
Financial assets Loan and receivables: Trade and other receivables	829,975	829,975 ^	10,612	10,612	
Financial liabilities Finance lease payables Hire-purchase obligations Borrowings	89,782 2,953 447,936	86,584 * 3,034 * 436,407 *	207 165,422	207 * 165,422 *	
	The Group Carrying Fair amount value RM'000 RM'000		The Co Carrying amount	- Fair	
2014			RM'000	value RM′000	
2014 Financial assets Loan and receivables: Unquoted Redeemable Convertible Secured Loan Stocks ("RCSLS") Trade and other receivables					

It is not practical to determine the fair value of these unquoted investments due to the lack of quoted market prices and the inability to estimate fair value without incurring excessive costs.

+ The fair values of the RCSLS are estimated using discounted cash flow analysis based on current base lending rate.

* The fair values of these financial instruments are estimated using discounted cash flow analysis based on current borrowing rates for similar types of borrowing arrangements.

^ The fair values of these financial instruments are estimated using discounted cash flow analysis based on the weighted average cost of capital of the Group.

No disclosure is made for balances with related companies and related parties as it is impractical to determine their fair values with sufficient reliability given these balances are repayable on demand.

Fair value hierarchy

The table below analyses financial instruments carried at fair value, by valuation method. The different levels have been defined as follows:

- Level 1 fair value measurements are those derived from quoted prices (unadjusted) in active markets for identical assets or liabilities.
- Level 2 fair value measurements are those derived from inputs other than quoted prices included within Level 1 that are observable for the asset or liability, either directly (i.e. as prices) or indirectly (i.e. derived from prices).
- Level 3 fair value measurements are those derived from valuation techniques that include inputs for the asset or liability that are not based on observable market data (unobservable inputs).

Fair value of financial instruments that are measured at fair value in the statements of financial position at the end of the reporting period are as follows:

	Level 1 RM'000	Level 2 RM'000	Level 3 RM'000	Total RM'000
The Group 2015				
Financial Assets Quoted investments	18,452			18,452
2014 Financial Assets Quoted investments	19,621			19,621
The Company 2015 Financial Assets Quoted investments	3,524			3,524
2014 Financial Assets Quoted investments	301		_	301

Fair value of financial instruments that are not measured at fair value in the statements of financial position at the end of the reporting period (but fair value disclosures are required) are as follows:

	Level 1 RM'000	Level 2 RM'000	Level 3 RM'000	Total RM'000
The Group 2015 Financial Assets				
Trade and other receivables			829,975	829,975
Financial Liabilities				
Finance lease payables	-	-	89,782	89,782
Hire-purchase obligations	-	-	2,953	2,953
Borrowings	_		447,936	447,936

Fair value hierarchy (continued)

	Level 1 RM'000	Level 2 RM'000	Level 3 RM'000	Total RM'000
The Group 2014 Financial Association				
Financial Assets Unquoted RCSLS Trade and other receivables	-		3,795 926,055	3,795 926,055
Financial Liabilities				
Finance lease payables Hire-purchase obligations Borrowings	_ _ _	- - -	106,338 3,720 572,436	106,338 3,720 572,436
The Company 2015				
Financial Liabilities Hire-purchase obligations Borrowings		- -	207 165,422	207 165,422
2014 Financial Assets Unquoted RCSLS	_	_	2,087	2,087
Financial Liabilities Hire-purchase obligations Borrowings	- -		284 140,315	284 140,315

44. SUBSIDIARY COMPANIES

The subsidiary companies are as follows:

Name of Company	Country of Incorporation		ctive ntage ership	Principal Activities
Property Division		2015 %	2014 %	
* Amble Legacy Sdn Bhd	Malaysia	100	100	Investment holding
Batu Pahat Enterprise Sdn Berhad	Malaysia	98	98	Dormant
Berkat Timor Sdn Bhd	Malaysia	100	100	Dormant
Citibaru Sendirian Berhad	Malaysia	100	100	Dormant
* Crest Wonder Sdn Bhd	Malaysia	100	100	Investment holding

Name of Company	Country of Incorporation	Effective Percentage Ownership 2015 2014		Principal Activities
Property Division		%	%	
Inspirasi Elit Sdn Bhd	Malaysia	85	85	Property development
JOPP Builders Sdn Bhd	Malaysia	100	100	Contractor for construction and civil engineering works, and property development
Kisan Agency Sdn Bhd	Malaysia	100	100	Property development
Lion Courts Sdn Bhd	Malaysia	100	100	Property development and investment holding
* Lion Metal Industries Sdn Bhd	Malaysia	100	100	Provision of storage facilities
LLB Bina Sdn Bhd	Malaysia	100	100	Ceased operations
LLB Damai Holdings Sdn Bhd	Malaysia	100	100	Investment holding
LLB Indah Permai Sdn Bhd	Malaysia	100	100	Property development
Malim Courts Property Development Sdn Bhd	Malaysia	100	100	Property development and investment holding
Malim Jaya (Melaka) Sdn Bhd	Malaysia	100	100	Property development
* Matrix Control Sdn Bhd	Malaysia	100	100	Ceased operations
Mcken Sdn Bhd	Malaysia	100	100	Ceased operations
PM Holdings Sdn Bhd	Malaysia	100	100	Investment holding and property development
Projek Jaya Sdn Bhd	Malaysia	100	100	Investment holding
Seri Lalang Development Sdn Bhd	Malaysia	100	100	Ceased operations
Sharikat Pengangkutan East West Sdn Bhd	Malaysia	100	100	Dormant
Soga Sdn Bhd	Malaysia	98	98	Property development
Sucorp Enterprise Sdn Bhd	Malaysia	100	100	Investment holding
Sumber Realty Sdn Bhd	Malaysia	100	100	Investment holding and property development
Syarikat Pekan Baru Kemajuan Berhad	Malaysia	100	100	Dormant
* Tianjin Baden Real Estate Development Co Ltd (In liquidation - voluntary)	People's Republic of China	95	95	Property development

Name of Company	Country of Incorporation		ctive ntage ership 2014	Principal Activities
Steel Division		%	%	
@ Amsteel Mills Sdn Bhd	Malaysia	99	99	Manufacture and marketing of steel bars and wire rods
Amsteel Mills Marketing Sdn Bhd	Malaysia	99	99	Sale and distribution of steel products
* Amsteel Mills Realty Sdn Bhd	Malaysia	99	99	Ceased operations
+ Antara Steel Mills Sdn Bhd	Malaysia	99	99	Manufacture and sale of steel and related products
+ Lion Waterway Logistics Sdn Bhd	Malaysia	99	99	Stevedoring and related activities and to own, lease and operate ships barges and to enter into charter parties
Lion-Kimtrans Logistics Sdn Bhd	Malaysia	99	99	Stevedoring and related activities and to own, lease and operate ships barges and to enter into charter parties (yet to commence operations as of 30 June 2015)
* LLB Steel Industries Sdn Bhd	Malaysia	100	100	Investment holding
* + Steelcorp Sdn Bhd	Malaysia	99	99	Investment holding
Others				
* Holdsworth Investment Pte Ltd	Singapore	80	80	Investment holding
+ Lion Forest Industries Berhad	Malaysia	72	72	Investment holding, trading and distribution of building materials, and trading of steel products
Lion Group Management Services Sdn Bhd	Malaysia	100	_	Provision of management services
* Lion Motor Venture Sdn Bhd	Malaysia	100	100	Investment holding
LLB Enterprise Sdn Bhd	Malaysia	69	69	Dormant
LLB Harta (L) Limited	Malaysia	100	100	Treasury business
# LLB Harta (M) Sdn Bhd	Malaysia	100	100	Managing of debts novated from the Company and certain of its subsidiary companies pursuant to a debt restructuring exercise undertaken by the Company and certain of its subsidiary companies

companies

Name of Company	Country of Incorporation	Effective Percentage Ownership		Percentage Ownership		Principal Activities
Others		2015 %	2014 %			
LLB Nominees Sdn Bhd	Malaysia	100	100	Investment holding		
LLB Strategic Holdings Berhad	Malaysia	100	100	Dormant		
# LLB Suria Sdn Bhd	Malaysia	100	100	Investment holding		
* LLB Venture Sdn Bhd	Malaysia	100	100	Dormant		
Marvenel Sdn Bhd	Malaysia	70	70	Dormant		
* Slag Aggregate Sdn Bhd	Malaysia	100	100	Investment holding		
* Tianjin Hua Shi Auto Meter Co Ltd (In liquidation - voluntary)	People's Republic of China	56	56	Manufacture of meters for motor vehicles and after sales services (ceased operations)		
Worldwide Unilink Education and Consultancy Sdn Bhd (In liquidation - voluntary)	Malaysia	100	100	Ceased operations		
* Zhongsin Biotech Pte Ltd	Singapore	67	67	Investment holding		
Subsidiary Companies of Lion Forest Industries Berhad						
Building Materials Division						
+ Posim Marketing Sdn Bhd	Malaysia	72	72	Trading and distribution of building materials and consumer products		
Others						
^ Alpha Deal Group Limited	British Virgin Islands	72	72	Investment holding		
^ Brilliant Elite Investments Limited	British Virgin Islands	72	72	Investment holding		
^ Brilliant Elite (Cambodia) Co., Limited	Cambodia	72	72	Investment and development in agriculture		
^ Bright Triumph (Cambodia) Co., Limited	Cambodia	72	72	Investment and development in agriculture		
^ Bright Triumph Investments Limited	British Virgin Islands	72	72	Investment holding		
Brands Pro Management Sdn Bhd	Malaysia	72	51	Distribution and retailing of ACCA KAPPA products and other beauty and fashion brands		

Name of Company	Country of Incorporation	Effec Perce Owne 2015	ntage	Principal Activities
Subsidiary Companies of Lion Forest Industries Berhad		2015 %	2014 %	
Others				
* Beijing Youshi Trading Co Ltd	People's Republic of China	72	72	Dormant
^ Classy Elite Investments Limited	British Virgin Islands	72	72	Investment holding
^ Classy Elite (Cambodia) Co., Limited	Cambodia	72	72	Investment and development in agriculture
^ Distinct Harvest (Cambodia) Co., Ltd	Cambodia	72	72	Investment and development in agriculture
^ Distinct Harvest Limited	British Virgin Islands	72	72	Investment holding
^ Double Merits (Cambodia) Co., Limited	Cambodia	72	72	Investment and development in agriculture
^ Double Merits Enterprise Limited	British Virgin Islands	72	72	Investment holding
^ Dynamic Shine (Cambodia) Co., Limited	Cambodia	72	72	Investment and development in agriculture
^ Dynamic Shine Holdings Limited	British Virgin Islands	72	72	Investment holding
^ Elite Harvest (Cambodia) Co., Limited	Cambodia	72	72	Investment and development in agriculture
^ Elite Harvest Group Limited	British Virgin Islands	72	72	Investment holding
^ Elite Image (Cambodia) Co., Ltd	Cambodia	72	72	Investment and development in agriculture
^ Elite Image Investments Limited	British Virgin Islands	72	72	Investment holding
^ Eminent Elite (Cambodia) Co., Ltd	Cambodia	72	72	Investment and development in agriculture
^ Eminent Elite Investments Limited	British Virgin Islands	72	72	Investment holding
^ Eminent Prosper (Cambodia) Co., Limited	Cambodia	72	72	Investment and development in agriculture
^ Eminent Prosper Limited	British Virgin Islands	72	72	Investment holding

Name of Company	Country of Incorporation	Effective Percentage Ownership 2015 2014		Principal Activities
Subsidiary Companies of Lion Forest Industries Berhad		%	%	
Others				
Gama Harta Sdn Bhd	Malaysia	72	72	Investment holding
^ Grand Ray (Cambodia) Co., Limited	Cambodia	72	72	Investment and development in agriculture
^ Grand Ray Investments Limited	British Virgin Islands	72	72	Investment holding
^ Great Zone (Cambodia) Co., Limited	Cambodia	72	72	Investment and development in agriculture
^ Great Zone Investments Limited	British Virgin Islands	72	72	Investment holding
^ Green Choice (Cambodia) Co., Limited	Cambodia	72	72	Investment and development in agriculture
^ Green Choice Holdings Limited	British Virgin Islands	72	72	Investment holding
LFIB Agriculture (Cambodia) Sdn Bhd	Malaysia	72	72	Investment holding
^ Harvest Boom (Cambodia) Co., Limited	Cambodia	72	72	Investment and development in agriculture
^ Harvest Boom Investments Limited	British Virgin Islands	72	72	Investment holding
Intra Inspirasi Sdn Bhd	Malaysia	72	72	Investment holding
^ Jadeford International Limited	British Virgin Islands	72	72	Investment holding
^ Jade Harvest (Cambodia) Co., Limited	Cambodia	72	72	Investment and development in agriculture
^ Jade Harvest International Limited	British Virgin Islands	72	72	Investment holding
^ Jade Power (Cambodia) Co., Limited	Cambodia	72	72	Investment and development in agriculture
^ Jade Power Holdings Limited	British Virgin Islands	72	72	Investment holding
* Lion AMB Resources Berhad	Malaysia	65	64	Investment holding
Lion Rubber Industries Sdn Bhd	Malaysia	72	72	Investment holding

Name of Company	Country of Incorporation	Effective Percentage Ownership 2015 2014		Principal Activities
Subsidiary Companies of Lion Forest Industries Berhad		%	%	
Others				
Lion Petroleum Products Sdn Bhd	Malaysia	72	72	Manufacturing of petroleum products
^ Mile Treasure (Cambodia) Co., Limited	Cambodia	72	72	Investment and development in agriculture
^ Mile Treasure Limited	British Virgin Islands	72	72	Investment holding
Ototek Sdn Bhd	Malaysia	51	51	Trading and distribution of spark plugs, lubricants and automotive components
^ Pinnacle Treasure Limited	British Virgin Islands	72	72	Investment holding
Posim EMS Sdn Bhd	Malaysia	58	58	Provision of energy management and conservation services
+ Posim Petroleum Marketing Sdn Bhd	Malaysia	72	72	Trading and distribution of petroleum products
* P.T. Lion Intimung Malinau (Dissolved on 11 September 2015)	Republic of Indonesia	69	69	Dormant
^ Radiant Elite (Cambodia) Co., Ltd	Cambodia	72	72	Investment and development in agriculture
^ Radiant Elite Holdings Limited	British Virgin Islands	72	72	Investment holding
* + Singa Logistics Sdn Bhd	Malaysia	72	72	Provision of transportation services
^ Sky Yield (Cambodia) Co., Limited	Cambodia	72	72	Investment and development in agriculture
^ Sky Yield Group Limited	British Virgin Islands	72	72	Investment holding
^ Superb Harvest (Cambodia) Co., Limited	Cambodia	72	72	Investment and development in agriculture
^ Superb Harvest Limited	British Virgin Islands	72	72	Investment holding
^ Superb Reap (Cambodia) Co., Limited	Cambodia	72	72	Investment and development in agriculture
^ Superb Reap Limited	British Virgin Islands	72	72	Investment holding

Name of Company	Country of Incorporation	Effective Percentage Ownership 2015 2014		Principal Activities
Subsidiary Companies of Lion Forest Industries Berhad		%	%	
Others				
^ Ultra Strategy (Cambodia) Co., Ltd	Cambodia	72	72	Investment and development in agriculture
^ Ultra Strategy Limited	British Virgin Islands	72	72	Investment holding
^ Up Reach (Cambodia) Co., Limited	Cambodia	72	72	Investment and development in agriculture
^ Up Reach Limited	British Virgin Islands	72	72	Investment holding
Subsidiary Companies of Lion AMB Resources Berhad				
Others				
^ AMB Aerovest Limited	British Virgin Islands	65	64	Investment holding
AMB Harta (L) Limited	Malaysia	65	64	Treasury business
* # AMB Harta (M) Sdn Bhd	Malaysia	65	64	Managing of debts novated from Lion AMB Resources Berhad and certain of its subsidiary companies pursuant to a debt restructuring exercise undertaken by Lion AMB Resources Berhad and certain of its subsidiary companies
* # AMB Venture Sdn Bhd	Malaysia	65	64	Investment holding
* # CeDR Corporate Consulting Sdn Bhd	Malaysia	65	64	Provision of training services
* # Chrome Marketing Sdn Bhd	Malaysia	65	64	Investment holding
* Innovasi Istimewa Sdn Bhd (In liquidation - voluntary, dissolved on 27 August 2014)	Malaysia	-	64	Investment holding
* Innovasi Selaras Sdn Bhd (In liquidation – voluntary, dissolved on 28 August 2015)	Malaysia	65	64	Investment holding
* # Lion AMB Holdings Pte Ltd	Singapore	52	51	Investment holding

Name of Company Subsidiary Companies of Lion	Country of Incorporation			Principal Activities
AMB Resources Berhad				
Others				
* # Lion Rubber Industries Pte Ltd	Singapore	46	46	Investment holding
* # Lion Tyre Venture Sdn Bhd	Malaysia	65	64	Investment holding
* # Range Grove Sdn Bhd	Malaysia	65	64	Investment holding
* # Seintasi Sdn Bhd	Malaysia	65	64	Investment holding
* Shanghai AMB Management Consulting Co. Ltd.	People's Republic of China	65	64	Provision of management services
* Willet Investment Pte Ltd	Singapore	65	64	Investment holding

- * The financial statements of these companies are audited by auditors other than the auditors of the Company.
- ^ The financial statements of these companies are examined for the purpose of consolidation.
- # The auditors' reports on the financial statements of these subsidiary companies include an emphasis of matter regarding the ability of these subsidiary companies to continue as a going-concern in view of their capital deficiency positions at the end of the reporting period. The financial statements of these subsidiary companies have been prepared on a going-concern basis as its holding company has undertaken to continue to provide financial support to these subsidiary companies.
- + The auditors' reports on the financial statements of these subsidiary companies include an emphasis of matter regarding the credit risk with related parties.
- [®] The auditors' reports on the financial statements of this subsidiary company include an emphasis of matter regarding the credit risk with related parties and impairment assessment on Banting plant.

45. ASSOCIATED COMPANIES

The associated companies of the Group are as follows:

Name of Company	Financial Country of Year-end Incorporatio		Effective Equity Interest		Principal Activities
			2015	2014	
			%	%	
Angkasa Amsteel Pte Ltd	30 June	Singapore	50	50	Manufacturing and distribution of fabricated steel reinforcement bars
Renor Pte Ltd	30 June	Singapore	33	33	Investment holding
Lion Insurance Company Limited	30 June	Malaysia	37	37	Captive insurance business
Parkson Holdings Berhad	30 June	Malaysia	21	19	Investment holding
Wuhan Wushang & Parkson Enterprise Development Co Ltd	31 December	People's Republic of China	50	50	Mixed commercial property development cum cash and carry retail business
Lion Titco Resources Sdn Bhd	30 June	Malaysia	40	40	Processing of steel slag and metal extraction
Lion Corporation Berhad	30 June	Malaysia	20	_	Investment holding
Lion Diversified Holdings Berhad	30 June	Malaysia	-	15	Investment holding
Associated companies of Lion AMB Resources Berhad					
Lion Asiapac Limited	30 June	Singapore	24	23	Investment holding
Suzuki Motorcycle Malaysia Sdn Bhd	31 December	Malaysia	13	13	Investment holding

Except for Lion Insurance Company Limited, the financial statements of all the associated companies are audited by auditors other than the auditors of the Company.

SUPPLEMENTARY INFORMATION ON DISCLOSURE OF REALISED AND UNREALISED PROFITS OR LOSSES

On 25 March 2010, Bursa Malaysia Securities Berhad ("Bursa Securities") issued a directive to all listed issuers pursuant to Paragraphs 2.06 and 2.23 of the Bursa Securities Main Market Listing Requirements which requires all listed issuers to disclose the breakdown of the retained earnings or accumulated losses as of the end of the reporting period, into realised and unrealised profits or losses.

On 20 December 2010, Bursa Securities further issued guidance on the disclosure and the prescribed format of disclosure.

The breakdown of the retained earnings/(accumulated losses) of the Group and of the Company as of 30 June 2015 and 30 June 2014, into realised and unrealised profits is presented in accordance with the directive issued by Bursa Securities dated 25 March 2010 and prepared in accordance with the Guidance on Special Matter No. 1 "Determination of Realised and Unrealised Profits or Losses in the Context of Disclosure Pursuant to Bursa Securities Listing Requirements", as issued by the Malaysian Institute of Accountants, and the directive of Bursa Securities.

	The	Group	The Co	ompany
	2015 RM′000	2014 RM'000	2015 RM′000	2014 RM'000
Total retained earnings/(accumulated losses) of the Company and its subsidiary companies				
Realised Unrealised	568,731 57,109	797,014 52,740	(186,248) (11,131)	(172,725) 17
	625,840	849,754	(197,379)	(172,708)
Total retained earnings from associated companies and joint venture				
Realised	483,357	519,833	_	_
Unrealised	8,529	1,977	_	-
	491,886	521,810	-	-
Consolidation adjustments	4,315	4,315		
Total retained earnings/(accumulated losses)	1,122,041	1,375,879	(197,379)	(172,708)

STATEMENT BY DIRECTORS

The Directors of **LION INDUSTRIES CORPORATION BERHAD** state that, in their opinion, the accompanying financial statements are drawn up in accordance with Financial Reporting Standards and the provisions of the Companies Act, 1965 in Malaysia so as to give a true and fair view of the financial position of the Group and of the Company as of 30 June 2015 and of the financial performance and the cash flows of the Group and of the Company for the year then ended.

The supplementary information set out on page 156, which is not part of the financial statements, is prepared in all material respects, in accordance with Guidance on Special Matter No. 1 'Determination of Realised and Unrealised Profits or Losses in the Context of Disclosure Pursuant to Bursa Malaysia Securities Berhad Listing Requirements' as issued by the Malaysian Institute of Accountants and the directive of Bursa Malaysia Securities Berhad.

Signed on behalf of the Board in accordance with a resolution of the Directors,

TAN SRI CHENG YONG KIM

DATO' KAMARUDDIN @ ABAS BIN NORDIN

Kuala Lumpur 22 September 2015

DECLARATION BY THE DIRECTOR PRIMARILY RESPONSIBLE FOR THE FINANCIAL MANAGEMENT OF THE COMPANY

I, TAN SRI CHENG YONG KIM, the Director primarily responsible for the financial management of **LION INDUSTRIES CORPORATION BERHAD**, do solemnly and sincerely declare that the accompanying financial statements are, in my opinion, correct and I make this solemn declaration conscientiously believing the same to be true, and by virtue of the provisions of the Statutory Declarations Act, 1960.

TAN SRI CHENG YONG KIM

Subscribed and solemnly declared by the abovenamed **TAN SRI CHENG YONG KIM** at **KUALA LUMPUR** in the Federal Territory on the 22nd day of September, 2015.

Before me,

W530 TAN SEOK KETT COMMISSIONER FOR OATHS Kuala Lumpur

INFORMATION ON LEVEL 1 SPONSORED AMERICAN DEPOSITARY RECEIPT PROGRAMME

The Company has registered with the Securities and Exchange Commission of the United States of America, a Level 1 Sponsored American Depositary Receipt ("ADR") Programme on 30 December 1992.

Under the ADR Programme, a maximum of 5% of the total issued and paid-up share capital of the Company will be traded in the US OTC Market in the United States of America in the ratio of one ADR for every one ordinary share of RM1.00 each fully paid in the Company. The Company's trading symbol on the US OTC Market is LICUY and its CUSIP number is 53620V100.

The depositary bank for the ADR Programme is The Bank of New York and the sole custodian of the Company's shares for the ADR Programme is Malayan Banking Berhad ("MBB"), Kuala Lumpur.

As at 30 September 2015, none of the ordinary shares of the Company was deposited with MBB for the ADR Programme.

LIST OF GROUP PROPERTIES

AS OF 30 JUNE 2015

	Address	Tenure/ Expiry Date for Leasehold	Area	Description	Existing Use/ Age of Building (Year)	Net Book Value (RM Million)	Date of Acquisition/ Last Revaluation
1.	Taman Supreme Mukim of Cheras Kuala Lumpur	Freehold	12.1 hectares	Land	For future development	13.4	June 1991
2.	PT 862-3348 Mukim of Bacang Melaka	Leasehold 12.4.2081 (residential) 22.8.2077 (industrial)	1.1 hectares	Land	Property under development	3.2	June 1991
3.	Lot 4534 Mukim of Simpang Kanan Batu Pahat, Johor	Freehold	4.8 hectares	Land	Property under development	0.2	June 1991
4.	Lot 11233 HS(D) 54584 Taman Tayton, Cheras Kuala Lumpur	Freehold	620 sq metres	Land	For future development	0.1	June 1991
5.	Mukim 17 North East District Baru Ferringhi Pulau Pinang	Freehold	28.7 hectares	Land	For future development	32.3	June 1991
6.	PT 3494 Mukim of Bukit Raja Klang, Selangor	Leasehold 9.11.2085	24.0 hectares	Industrial land and buildings	Office and factory (38)	24.0	22 October 1994
7.	PT 17631 Mukim of Bukit Raja Klang, Selangor	Leasehold 29.10.2091	2,880 sq metres	Industrial land and buildings	Office and factory (38)	0.6	22 October 1994
8.	PT 3510, HS(D) 24284 Mukim of Bukit Raja Klang, Selangor	Leasehold 21.10.2088	2.9 hectares	Industrial land and buildings	Office and factory (20)	6.4	22 October 1994
9.	Lot 71422, Mukim 12 Barat Daya Pulau Pinang	Leasehold 11.01.2112	1.2 hectares	Condominium	Property under development	43.1	August 2011
10.	Lot 2320, 2323B, 2582 & 2584 Mukim of Tanjung Dua Belas District of Kuala Langat Selangor	Freehold	69.4 hectares	Industrial land and buildings	Office and factory (10-15)	201.4	1996

	Address	Tenure/ Expiry Date for Leasehold	Area	Description	Existing Use/ Age of Building (Year)	Net Book Value (RM Million)	Date of Acquisition/ Last Revaluation
11.	Pasir Gudang Industrial Estate 81707 Pasir Gudang, Johor - PLO 417, Jalan Gangsa Satu - PLO 218, Jalan Gangsa Satu - PLO 277, Jalan Gangsa Satu	Leasehold 17.6.2052 26.12.2056 29.9.2038	6.3) 4.4) 6.5) hectares	Industrial land and buildings	Office and factory (24) (20) (37)	8.1) 10.8) 7.7)	June 2014
12.	PLO 495, Jalan Keluli Pasir Gudang Industrial Estate 81707 Pasir Gudang, Johor	Leasehold 6.2.2025	11.1 hectares	Industrial land and buildings	Warehouse (20)	4.5	June 2014
13.	Jalan Perjiranan 10 81707 Pasir Gudang, Johor	Leasehold 5.6.2082	1,001.5 sq metres	Single and double storey houses	Rental (29)	0.8	June 2015
14.	Blok 6, Taman Mawar 81700 Pasir Gudang, Johor	Leasehold 22.2.2087	336.9 sq metres	Apartments/ flats	Rental (23)	0.5	June 2015
15.	Blok 17 & 18 Taman Cendana 81700 Pasir Gudang, Johor	Leasehold 28.4.2093	8,281 sq metres	Apartments/ flats	Rental (18-20)	1.6	June 2015
16.	Blok 86 & 87 Jalan Tembusu Taman Air Biru 81700 Pasir Gudang, Johor	Leasehold 2.11.2085	3,080.8 sq metres	Apartments/ flats	Rental (21)	1.9	June 2015
17.	PT3501, HS(D) 24277 Mukim of Kapar Klang, Selangor	Leasehold 22.10.2088	3.2 hectares	Industrial land and building	Office and factory (26)	23.0	January 2013
18.	Lot 72 Persiaran Jubli Perak 40000 Shah Alam Selangor Darul Ehsan	Freehold	2.02 hectares	Industrial land and building	Factory (21)	10.9	March 2003
19.	12 & 12/1 Jalan Nangka Tiga Taman Rumpun Bahagia 75300 Bacang Melaka	Leasehold 21.7.2084	153.3 sq metres	Land and building	2-storey shop office (30)	0.1	March 2003
20.	Centre Point Business Park Unit No. B-8-1 & B-8-2 5, Jalan Tanjung Karamat 26/35, Seksyen 26 40400 Shah Alam Selangor Darul Ehsan	Freehold	252.3 sq metres	Building	Office (17)	0.3	March 2003

	Address	Tenure/ Expiry Date for Leasehold	Area	Description	Existing Use/ Age of Building (Year)	Net Book Value (RM Million)	Date of Acquisition/ Last Revaluation
21.	50-2 & 50-3 Jalan Wangsa 2/5 Taman Wangsa Permai 52200 Kuala Lumpur	Leasehold 21.10.2087	130.1 sq metres	Land and building	2-storey shop office (17)	0.2	March 2003
22.	B2-2-39B Jalan Pinggiran 1/3 Taman Pinggiran Putra Seksyen 1 43300 Seri Kembangan Selangor Darul Ehsan	Leasehold 13.12.2097	63.0 sq metres	Building	Office (13)	0.1	16 July 2004

ANALYSIS OF SHAREHOLDINGS

Share Capital as at 30 September 2015

Authorised Capital	:	RM1,000,000,000
Issued and Paid-up Capital	:	RM717,909,365
Class of Shares	:	Ordinary shares of RM1.00 each
Voting Rights	:	One (1) vote per ordinary share

Distribution of Shareholdings as at 30 September 2015

Size of Shareholdings	No. of Shareholders	% of Shareholders	No. of Shares	% of Shares [*]
Less than 100	2,900	16.79	123,444	0.02
100 to 1,000	5,481	31.73	3,175,848	0.45
1,001 to 10,000	6,640	38.44	26,182,578	3.71
10,001 to 100,000	1,903	11.02	59,787,089	8.48
100,001 to less than 5% of issued shares	344	1.99	393,889,333	55.87
5% and above of issued shares	4	0.03	221,884,473	31.47
	17,272	100.00	705,042,765	100.00

Substantial Shareholders as at 30 September 2015

		Direct li	nterest	Indirect Interest		
Substantial Shareholders		No. of Shares	% of Shares [#]	No. of Shares	% of Shares [#]	
1.	Tan Sri Cheng Heng Jem	216,865,498	30.78	46,828,093	6.65	
2.	Tan Sri Cheng Yong Kim	9,253,289	1.31	113,408,118	16.10	
3.	Lion Diversified Holdings Berhad	20,820,000	2.95	16,701,500	2.37	
4.	Dynamic Horizon Holdings Limited	74,472,627	10.57	37,521,500	5.33	
5.	Lembaga Tabung Haji	45,280,800	6.43	-	-	

Notes:

- * Based on the issued and paid-up capital of the Company excluding a total of 12,866,600 ordinary shares of RM1.00 each in the Company bought back by the Company and retained as treasury shares as at 25 September 2015.
- # Based on the issued and paid-up capital of the Company excluding a total of 13,321,600 ordinary shares of RM1.00 each in the Company bought back by the Company and retained as treasury shares as at 30 September 2015.

Thirty Largest Registered Shareholders as at 30 September 2015

Regis	tered Shareholders	No. of Shares	% of Shares*
1.	Kenanga Nominees (Tempatan) Sdn Bhd		
	Pledged Securities Account for Cheng Heng Jem	86,650,000	12.29
2.	Affin Hwang Nominees (Tempatan) Sdn Bhd		
	Pledged Securities Account for Cheng Heng Jem (M09)	47,000,000	6.67
3.	Lembaga Tabung Haji BLID Nominang (Tempeten) Sela Blid	45,280,800	6.42
4.	RHB Nominees (Tempatan) Sdn Bhd Pledged Securities Account for Cheng Heng Jem	42,953,673	6.09
5.	RHB Nominees (Asing) Sdn Bhd	42,555,075	0.05
5.	Pledged Securities Account for Dynamic Horizon Holdings Limited	29,789,051	4.23
6.	AMSEČ Nominees (Tempatan) Sdn Bhd	, ,	
	Amtrustee Berhad for Cheng Heng Jem	25,000,000	3.55
7.	Kenanga Nominees (Asing) Sdn Bhd		2.26
0	Pledged Securities Account for Dynamic Horizon Holdings Limited (001)	23,000,000	3.26
8.	ABB Nominee (Asing) Sdn Bhd Pledged Securities Account for Dynamic Horizon Holdings Limited	21,667,400	3.07
9.	Maybank Nominees (Tempatan) Sdn Bhd	21,007,400	5.07
5.	Kuwait Finance House (Malaysia) Berhad		
	for Lion Diversified Holdings Berhad (Graimpi S/B)	20,800,000	2.95
10.	Amanahraya Trustees Berhad		
	Public Islamic Select Treasures Fund	16,197,300	2.30
11.	UOB Kay Hian Nominees (Asing) Sdn Bhd	15 001 070	2.20
12.	Exempt AN for UOB Kay Hian Pte Ltd (A/C Clients) Lion DRI Sdn Bhd	15,921,978 15,900,000	2.26 2.26
13.	ABB Nominee (Tempatan) Sdn Bhd	13,500,000	2.20
	Pledged Securities Account for Cheng Heng Jem	11,816,000	1.68
14.	HLIB Nominees (Asing) Sdn Bhd		
	Pledged Securities Account for Neo Say Wei (CCTS)	11,303,800	1.60
15.	Cheng Yong Kim	9,234,539	1.31
16. 17	Mayang Jati (M) Sdn Bhd	6,723,472	0.95
17.	Amanahraya Trustees Berhad Public Islamic Opportunities Fund	4,791,000	0.68
18.	Citigroup Nominees (Asing) Sdn Bhd	1,7 5 1,000	0.00
	CBNY for Dimensional Emerging Markets Value Fund	4,136,881	0.59
19.	Toh Ean Hai	4,100,000	0.58
20.	Maybank Nominees (Tempatan) Sdn Bhd	1 000 000	0.55
21	Pledged Securities Account for Ong Kok Thye	4,009,900	0.57
21.	Citigroup Nominees (Asing) Sdn Bhd CBNY for Emerging Market Core Equity Portfolio DFA Investment		
	Dimensions Group INC	4,007,100	0.57
22.	Maybank Nominees (Asing) Sdn Bhd	.,,	
	Exempt AN for DBS Bank Limited (Client A/C)	3,658,800	0.52
23.	HSBC Nominees (Asing) Sdn Bhd		
24	TNTC for LSV Emerging Markets Equity Fund L.P.	3,595,900	0.51
24.	HSBC Nominees (Asing) Sdn Bhd Exempt AN for JPMorgan Chase Bank, National Association (Australia)	3,494,300	0.50
25.	Alliancegroup Nominees (Tempatan) Sdn Bhd	5,454,500	0.50
201	Pledged Securities Account for Cheng Heng Jem (8119566)	3,400,000	0.48
26.	Amanvest (M) Sdn Bhd	3,292,226	0.47
27.	Citigroup Nominees (Asing) Sdn Bhd		
20	CBNY for DFA Emerging Markets Small Cap Series	3,189,100	0.45
28. 29.	Mayang Jati (M) Sdn Bhd Public Nominees (Tempatan) Sdn Bhd	3,100,000	0.44
<i>29</i> .	Pledged Securities Account for Sin Huan Kwang (E-TWU)	2,995,800	0.42
30.	HSBC Nominees (Asing) Sdn Bhd	2,333,000	0.12
	Exempt AN for JPMorgan Chase Bank, National Association (U.S.A.)	2,855,937	0.41

Note:

* Based on the issued and paid-up capital of the Company excluding a total of 12,866,600 ordinary shares of RM1.00 each in the Company bought back by the Company and retained as treasury shares as at 25 September 2015.

Directors' Interests in Shares in the Company and its Related Corporations as at 30 September 2015

The Directors' interests in shares in the Company and its related corporations as at 30 September 2015 are as follows:

	Nominal Value per Ordinary Share	Direct No. of Shares	Interest % of Shares^	In No. of Shares	direct Inte % of Shares^	rest No. of Options@
The Company	RM1.00					
Datuk Seri Utama Raja Nong Chik bin Dato' Raja Zainal Abidin Tan Sri Cheng Yong Kim Dato' Kamaruddin		9,253,289	1.31	_ 113,681,140	- 16.13	250,000
@ Abas bin Nordin Chong Jee Min		128,000	0.02			250,000 250,000
	Nominal Value per Ordinary Share	Direc No. of Shares	ct Interest % of Shares		Indirect No. of Shares	Interest % of Shares^
Related Corporations						
Tan Sri Cheng Yong Kim						
Angkasa Amsteel Pte Ltd Holdsworth Investment Pte Ltd Inspirasi Elit Sdn Bhd Lion AMB Holdings Pte Ltd Lion AMB Resources Berhad Lion Forest Industries Berhad Lion Group Management Services Sdn Bhd Lion Rubber Industries Pte Ltd LLB Enterprise Sdn Bhd Marvenel Sdn Bhd Ototek Sdn Bhd Posim EMS Sdn Bhd Soga Sdn Bhd Steelcorp Sdn Bhd Zhongsin Biotech Pte Ltd	* RM1.00 * RM1.00 RM1.00 RM1.00 RM1.00 RM1.00 RM1.00 RM1.00 RM1.00 RM1.00 *	- - 130 - - - - - - - - - - - - - - - - - - -	 # 	4,50 21 31,75 304,80 168,96 4,95 10,00 69 1,05 80 4,52 9		$\begin{array}{c} 50.00\\ 100.00\\ 85.00\\ 100.00\\ 89.63\\ 73.43\\ 99.00\\ 100.00\\ 69.00\\ 70.00\\ 70.00\\ 70.00\\ 80.00\\ 98.12\\ 99.75\\ 100.00\\ \end{array}$
Investments in the People's					Indirect	t Interest % of
Republic of China					USD	Holding
Tianjin Baden Real Estate Development Co Ltd (In liquidation - voluntary)				5,00	00,000	95.00
Tianjin Hua Shi Auto Meter Co L (In liquidation - voluntary)	td			10,87	78,944	56.00

Notes:

Based on the issued and paid-up capital of the Company excluding a total of 13,321,600 ordinary shares of RM1.00 each in the Company bought back by the Company and retained as treasury shares as at 30 September 2015.

@ Options granted pursuant to the Company's Executive Share Option Scheme to subscribe for ordinary shares in the Company.

Negligible.

* Shares in companies incorporated in Singapore do not have a par value.

Other than as disclosed above, none of the other Directors of the Company had any interest in shares in the Company or its related corporations as at 30 September 2015.

OTHER INFORMATION

(I) MATERIAL CONTRACTS INVOLVING THE INTEREST OF DIRECTORS AND MAJOR SHAREHOLDERS

There were no material contracts entered into by the Company and its subsidiaries involving Directors' and major shareholders' interests since the end of the previous financial year or which are still subsisting at the end of the financial year.

(II) NON-AUDIT FEES

The amount of non-audit fees paid or payable to external auditors by the Company for the financial year was RM8,000.

(III) RECURRENT RELATED PARTY TRANSACTIONS

The aggregate value of transactions conducted during the financial year ended 30 June 2015 were as follows:

Nat	ure of Recurrent Transactions	Related Parties	Amount RM'000
Stee (i)	el related Sale of scrap iron, steel bars, wire rods, hot briquetted iron, billets and other related products and services	Lion Corporation Berhad Group ("LCB Group") Lion Diversified Holdings Berhad Group ("LDHB Group") LTC Corporation Limited Group	33,299 62,811 50,839 146,949
(ii)	Purchase of scrap iron, gases and other related products and services	LCB Group Lion Asiapac Limited Group ("LAP Group")	16,804 38,220 55,024
(iii)	Purchase of tools, dies and spare parts	ACB Resources Berhad Group	1,901
(iv)	Provision of storage, leasing and rental of properties, management and support, and other related services	LCB Group LAP Group LDHB Group	653 366 436
			1,455
(v)	Provision of transportation and other related services	LDHB Group LCB Group	27,844 20,976
			48,820

Notes:

- "Group" includes subsidiary and associated companies.
- The Related Parties are companies in which a Director and certain major shareholders of the Company have substantial interests.

	No. of Shares Purchased and Retained as		ise Price are (RM)	Average Price per Share*	Total Consideration	
Monthly Breakdown	Treasury Share	Lowest	Highest	RM	RM	
August 2014	500,000	0.645	0.65	0.659	325,520.03	
December 2014	872,400	0.48	0.52	0.490	428,745.32	
February 2015	200,000	0.47	0.48	0.474	95,504.32	
Purchased during the	1 572 400			0.54	940 760 67	
financial year	1,572,400			0.54	849,769.67	

(IV) SCHEDULE OF SHARE BUY-BACK FOR THE FINANCIAL YEAR ENDED 30 JUNE 2015

* Including transaction cost.

All the shares purchased by the Company were retained as treasury shares. As at 30 June 2015, the Company held 2,886,400 treasury shares. None of the treasury shares were resold or cancelled during the financial year.

(V) OPTIONS GRANTED TO DIRECTORS AND SENIOR MANAGEMENT AS AT 30 JUNE 2015

Since the commencement of the Executive Share Option Scheme of the Company ("ESOS") on 2 February 2011, the actual percentage granted to the non-executive Directors of the Company and senior management of the Group was 14.43% of the total number of shares available under the ESOS.

FORM OF PROXY

DS	ACO	COU	INT	NUN	лвеі	R						
			-				-					

I/We
I.C. No./Company No
of
being a member of LION INDUSTRIES CORPORATION BERHAD, hereby appoint
I.C. No
of:
or failing whom,
I.C. No
of

as my/our proxy to vote for me/us and on my/our behalf at the Eighty-Fifth Annual General Meeting of the Company to be held at the Meeting Hall, Level 16, Lion Office Tower, No. 1 Jalan Nagasari, 50200 Kuala Lumpur on 25 November 2015 at 9.00 am and at any adjournment thereof.

RESC	DLUTIONS	FOR	AGAINST
1.	To approve Directors' fees		
2.	To re-elect as Director, Y. M. Datuk Seri Utama Raja Nong Chik bin Dato' Raja Zainal Abidin		
3.	To re-appoint as Director, Y. Bhg. Dato' Kamaruddin @ Abas bin Nordin		
4.	To re-appoint Auditors		
5.	Retention of Mr Chong Jee Min as an Independent Non-Executive Director		
6.	Authority to Directors to Issue Shares		
7.	Proposed Shareholders' Mandate for Recurrent Related Party Transactions		
8.	Proposed Renewal of Authority for Share Buy-Back		

Please indicate with an "X" how you wish your vote to be cast. If no specific direction as to voting is given, the proxy will vote or abstain at his discretion.

As witness my/our hand this day of2015

No. of shares:

Signed:

Representation at Meeting:

- In respect of deposited securities, only Members whose names appear in the Record of Depositors on 18 November 2015 shall be eligible to attend the Meeting.
- A member entitled to attend and vote at the Annual General Meeting is entitled to appoint a proxy to attend and vote instead of him. A proxy need not be a member of the Company. The instrument appointing a proxy must be in writing under the hand of the appointor or his attorney duly authorised in writing or, if the appointor is a corporation, either under seal or the hand of an officer or attorney duly authorised.

Where a member of the Company is an exempt authorised nominee which holds ordinary shares in the Company for multiple beneficial owners in one securities account ("omnibus account"), there is no limit to the number of proxies which the exempt authorised nominee may appoint in respect of each omnibus account it holds.

- The instrument of proxy shall be deposited at the Office of the Registrar of the Company, Level 13, Lion Office Tower, No. 1 Jalan Nagasari, 50200 Kuala Lumpur not less than forty-eight (48) hours before the time for holding the Meeting.
- Completed Form of Proxy sent through facsimile transmission shall not be accepted.

